

Contents lists available at ScienceDirect

Physics Letters B

www.elsevier.com/locate/physletb



Evidence of rescattering effect in Pb–Pb collisions at the LHC through production of $K^*(892)^0$ and $\phi(1020)$ mesons



ALICE Collaboration *

ARTICLE INFO

Article history:
Received 21 November 2019
Received in revised form 10 January 2020
Accepted 13 January 2020
Available online 16 January 2020
Editor: L. Rolandi

ABSTRACT

Measurements of K*(892)⁰ and ϕ (1020) resonance production in Pb–Pb and pp collisions at $\sqrt{s_{\rm NN}}=5.02$ TeV with the ALICE detector at the Large Hadron Collider are reported. The resonances are measured at midrapidity (|y|<0.5) via their hadronic decay channels and the transverse momentum ($p_{\rm T}$) distributions are obtained for various collision centrality classes up to $p_{\rm T}=20$ GeV/c. The $p_{\rm T}$ -integrated yield ratio K*(892)⁰/K in Pb–Pb collisions shows significant suppression relative to pp collisions and decreases towards more central collisions. In contrast, the ϕ (1020)/K ratio does not show any suppression. Furthermore, the measured K*(892)⁰/K ratio in central Pb–Pb collisions is significantly suppressed with respect to the expectations based on a thermal model calculation, while the ϕ (1020)/K ratio agrees with the model prediction. These measurements are an experimental demonstration of rescattering of K*(892)⁰ decay products in the hadronic phase of the collisions. The K*(892)⁰/K yield ratios in Pb–Pb and pp collisions are used to estimate the time duration between chemical and kinetic freeze-out, which is found to be \sim 4–7 fm/c for central collisions. The $p_{\rm T}$ -differential ratios of K*(892)⁰/K, ϕ (1020)/K, K*(892)⁰/ π , ϕ (1020)/ π , p/K*(892)⁰ and p/ ϕ (1020) are also presented for Pb–Pb and pp collisions at $\sqrt{s_{\rm NN}}=5.02$ TeV. These ratios show that the rescattering effect is predominantly a low- $p_{\rm T}$ phenomenon.

© 2020 The Author(s). Published by Elsevier B.V. This is an open access article under the CC BY license (http://creativecommons.org/licenses/by/4.0/). Funded by SCOAP³.

1. Introduction

Several measurements in high-energy heavy-ion collisions at the Large Hadron Collider (LHC) [1–3] and the Relativistic Heavy Ion Collider (RHIC) [4–9] have shown that a strongly-coupled Quark-Gluon Plasma (QGP) is formed that subsequently hadronizes. Resonances, short lived hadrons that decay via strong interactions, play an important role in characterizing the properties of hadronic matter formed in heavy-ion collisions [10–16]. Several resonances have been observed in pp and nuclear collisions [10–19]: f_2 (1270), ρ (770)⁰, Δ (1232)⁺⁺, f_0 (980), K*(892)^{0,±}, Σ (1385), Λ (1520) and ϕ (1020) with lifetimes of the order of 1.1 fm/c, 1.3 fm/c, 1.6 fm/c, 2.6 fm/c, 4.16 fm/c, 5.5 fm/c, 12.6 fm/c and 46.3 fm/c, respectively [20]. The wide range of their lifetimes allows them to be good probes of the dynamics of the system formed in ultra-relativistic heavy-ion collisions [21–27].

In the hadronic phase of the evolution of the system formed in heavy-ion collisions, there are two important temperatures and corresponding timescales: the chemical freeze-out, when the inelastic collisions among the constituents are expected to cease, and the later kinetic freeze-out, when all (elastic) interactions

stop [28-30]. If resonances decay before kinetic freeze-out, then their decay products are subject to hadronic rescattering that alters their momentum distributions. This leads to inability to reconstruct the parent resonance using the invariant mass technique, resulting in a decrease in the measured yield relative to the primordial resonance yield, i.e. the yield at chemical freeze-out. The fraction of resonances that cannot be recovered depends on the lifetime of the hadronic phase (defined as the time between chemical and kinetic freeze-out), the hadronic interaction cross section of resonance decay products, the particle density in the medium and the resonance phase space distributions. For example, a pion from a $K^*(892)^0$ meson decay could scatter with another pion in the medium as $\pi^-\pi^+ \to \rho^0 \to \pi^-\pi^+$. At the same time, after the chemical freeze-out, pseudoelastic interactions could regenerate resonances in the medium, leading to an enhancement of their yields. For example, interactions like $\pi K \to K^*(892)^0 \to \pi K$ and $K^-K^+ \rightarrow \phi(1020) \rightarrow K^-K^+$ could happen until kinetic freeze-out. Hence, resonances are probes of the rescattering and regeneration processes during the evolution of the fireball from chemical to kinetic freeze-out. Indeed, transport-based model calculations show that both rescattering and regeneration processes affect the final resonance yields [31,32]. Thermal statistical models, which have successfully explained a host of particle yields in heavy-ion collisions across a wide range of center-of-mass energies [33-36], are

^{*} E-mail address: alice-publications@cern.ch.

able to explain the measured resonance yields only after including rescattering effects [37,38].

In this paper, the measurement of the production of $K^*(892)^0$ and $\phi(1020)$ vector mesons at midrapidity in Pb-Pb and pp collisions at $\sqrt{s_{NN}} = 5.02$ TeV is presented. Although both vector mesons have similar masses, their lifetime differs by a factor of larger than 10. This aspect is exploited to establish the dominance of rescattering in central Pb-Pb collisions at the LHC. The kaon and pion daughters of the short-lived $\mathrm{K}^*(892)^0 \to \mathrm{K}\pi$ rescatter with other hadrons in the medium. The magnitude of the effect is mainly determined by the pion-pion interaction cross section [39], which is measured to be significantly larger (factor 5) than the total kaon-pion interaction cross section [40]. The latter determines the magnitude of the regeneration effect [41]. Thus with rescattering dominating over regeneration, the observable K*(892)0 vields should decrease compared to the primordial yields, and therefore, a suppression of the $K^*(892)^0/K$ yield ratio is expected in heavy-ion collisions relative to pp collisions. Furthermore, this ratio is expected to decrease with increase in system size, which is determined by the collision centrality (maximum for central collisions). In contrast, because of a larger lifetime compared to that of the hadronic phase, the $\phi(1020)$ meson yields are not expected to be affected by rescattering [14,32]. The $\phi(1020)$ mesons are also expected not to be affected by the regeneration due to significantly lower KK cross section compared to $K\pi$ and $\pi\pi$ cross sections [39,40]. Hence the independence of the $\phi(1020)/K$ yield ratio of the system size will act as a baseline for corresponding $K^*(892)^0/K$ measurements, thereby supporting the presence of the rescattering effect in heavy-ion collisions. The lower K*(892)⁰/K yield ratio in Pb-Pb collisions compared to pp at the same $\sqrt{s_{\rm NN}}$ can then be used to estimate the time span between chemical and kinetic freeze-out in heavy-ion collisions. Furthermore, due to the scattering of the decay products, the low- p_T K*(892)⁰ are less likely to escape the hadronic medium before decaying, compared to high- $p_{\rm T}$ K*(892)⁰ [32]. This could alter the K*(892)⁰ $p_{\rm T}$ spectra in Pb-Pb collisions compared to pp, while no such effect is expected for ϕ mesons. Therefore, studying p_T -differential ratios of $K^*(892)^0$ and $\phi(1020)$ mesons with respect to other non-strange (π) and strange (K) mesons, and baryons (p) in Pb-Pb and pp collisions will help to establish the p_T dependence of rescattering effects and disentangle them from other physics processes like radial flow that modifies the shapes of the p_T distributions at low and intermediate transverse momenta. In addition, the measurements at $\sqrt{s_{\rm NN}} = 5.02$ TeV are compared to results from Pb-Pb collisions at $\sqrt{s_{\text{NN}}} = 2.76$ TeV [14,42]. Since production of particles and antiparticles is equal at midrapidity at LHC energies, the average of the yields of $K^*(892)^0$ and $\overline{K}^*(892)^0$ is presented in this paper and is denoted by the symbol K*0 unless specified otherwise. The $\phi(1020)$ is denoted by the symbol ϕ .

The paper is organized as follows: In section 2, the detectors used in the analysis are briefly described. In section 3, the dataset, the analysis techniques, the procedure for extraction of the yields of K^{*0} and ϕ mesons and the study of the systematic uncertainties are presented. In section 4, the yields obtained by invariant mass reconstruction of K^{*0} and ϕ mesons as a function of transverse momentum in Pb–Pb and pp collisions at $\sqrt{s_{\rm NN}}=5.02$ TeV, the $p_{\rm T}$ -integrated ratios of K^{*0} and ϕ relative to charged kaons, and $p_{\rm T}$ -differential ratios relative to charged π , K and protons are reported. Finally, in section 5 the findings are summarized.

2. Experimental apparatus

The measurements of K^{*0} and ϕ meson production in pp and Pb–Pb collisions have been performed using the data collected by the ALICE detector in the year 2015. The details of the ALICE de-

tector can be found in Refs. [43-45]. So we briefly focus on the following main detectors used for this analysis. The forward VO detector, a scintillator detector with a timing resolution less than 1 ns, is used for centrality selection, triggering and beam-induced background rejection. The V0 consists of two sub-detectors, V0A and VOC, placed at asymmetric positions, one on each side of the interaction point with full azimuthal acceptance and cover the pseudorapidity ranges 2.8 $< \eta <$ 5.1 and -3.7 $< \eta <$ -1.7, respectively. The centrality classes in Pb-Pb collisions are determined from the sum of the measured signal amplitudes in VOA and VOC, as discussed in Refs. [46,47]. The collision time information is provided by T0 which consist of two arrays of Cherenkov counters TOA and TOC, positioned on both sides of the interaction point [48]. The Zero Degree Calorimeter (ZDC) consists of two tungsten-quartz neutron and two brass-quartz proton calorimeter placed at a distance of 113 m on both sides of the interaction point. It is used to reject the background events and to measure the spectator nucleons.

In the central barrel, the Inner Tracking System (ITS) and the Time Projection Chamber (TPC) are used for charged-particle tracking and primary collision vertex reconstruction. The ITS consists of three sub-detectors of two layers each, covering a central pseudorapidity range $|\eta| < 0.9$: Silicon Pixel Detector (SPD), Silicon Drift Detector (SDD) and Silicon Strip Detector (SSD). The TPC is the main charged particle tracking detector, and has full azimuthal coverage in the pseudorapidity range $|\eta|$ < 0.9. Along with track reconstruction, it also provides a measurement of the momentum and excellent particle identification (PID). The TPC provides the measured specific energy loss (dE/dx) to identify the particles, especially in low momentum range (p < 1 GeV/c) where the dE/dx of particles are well separated. To extend the particle identification to higher p_T , the Time of Flight (TOF) detector is used in addition to the TPC information. The TOF is based on the Multigap Resistive Plate Chamber (MRPC) technology and measures the arrival times of particles with a resolution of the order of 80 ps. It covers a pseudorapidity range $|\eta| < 0.9$ and provides excellent PID capabilities in the intermediate p_T range by exploiting the time-of-flight information.

3. Data sample and analysis details

The pp data were collected using a minimum bias (MB) trigger. The logic for MB trigger requires at least one hit in V0A or V0C and one hit in the central barrel detector SPD in coincidence with the LHC bunch crossing [49,50]. In pp collisions, a criterion based on the offline reconstruction of multiple primary vertices in the SPD [45] is applied to reduce the pileup, which is caused by multiple interactions in the same bunch crossing. The rejected pileup events are less than 1% of the total events. The Pb–Pb data were also collected using a MB trigger with a logic that requires a coincidence of signals in V0A and V0C. The MB-triggered events are analyzed if they have a reconstructed collision vertex whose position along the beam axis (V_z , z is the longitudinal direction) is within 10 cm from the nominal interaction point in both pp and Pb–Pb collisions. Background events are rejected using the timing information from the Zero Degree Calorimeters (ZDCs) and V0 detectors.

The Pb-Pb analysis is performed in 8 centrality classes defined in Ref. [46]: 0–10%, 10–20%, 20–30%, 30–40%, 40–50%, 50–60%, 60–70% and 70–80%. The 0–10% class corresponds to the most central Pb-Pb collisions, with small impact parameter, while the 70–80% class corresponds to peripheral Pb-Pb collisions, with large impact parameter. The total number of events that are analyzed after passing the event selection criteria are \sim 110 million for pp and \sim 30 million for Pb-Pb collisions. Charged tracks are selected

for analysis based on track selection criteria that ensure good track quality, as done in previous work [42]. In particular, a track in the TPC is requested to have a minimum of 70 crossed rows (horizontal segments along the transverse readout plane of the TPC) out of a maximum possible 159 [51]. A p_T -dependent selection criterion on the distance of closest approach to the collision vertex in the transverse (xy) plane (DCA $_{xy}$) and along the longitudinal direction (DCA $_z$) is used to reduce the contamination from secondary charged particles coming from weakly decaying hadrons. In addition to these selection criteria, tracks are required to have $p_T > 0.15 \text{ GeV}/c$ in both pp and Pb–Pb collisions. Charged particles are accepted in the pseudorapidity range $|\eta| < 0.8$, which ensures a uniform acceptance.

The particle identification exploits both the TPC and the TOF. For K^{*0} and ϕ reconstruction in Pb-Pb collisions, charged particles are identified as pion or kaon if the mean specific energy loss $(\langle dE/dx \rangle)$ measured by the TPC falls within two standard deviations $(2\sigma_{TPC})$ from the expected dE/dx values for π or K over the entire momentum range. If the TOF information is available for the track, in addition to the TPC, a TOF-based selection criterion $3\sigma_{TOF}$ is applied over the measured momentum range, where σ_{TOF} is the standard deviation from the expected time-of-flight for a given species. These requirements help in reducing the background under the signal peak over a large momentum range and provide a better separation between signal and background with respect to TPC PID only. For K*0 reconstruction in pp collisions, the same PID selection criteria are applied to identify pion and kaon candidates as are used in Pb-Pb collisions. For the ϕ reconstruction in pp collisions, the kaon candidates are identified using a $6\sigma_{TPC}$, $4\sigma_{TPC}$ and $2\sigma_{TPC}$ selection on the measured dE/dx distributions in the momentum ranges p < 0.3 GeV/c, 0.3 and <math>p> 0.4 GeV/c, respectively. On top of this, the TOF-based selection criterion of $3\sigma_{TOF}$ is applied over the entire measured momentum range in pp collisions if the TOF information is available.

3.1. Yield extraction, corrections and normalization

The K^{*0} and ϕ resonances are reconstructed by calculating the invariant mass of their decay products through the hadronic decay channels $K^{*0}(\overline{K}^{*0}) \to K^+\pi^-(K^-\pi^+)$ (Branching Ratio, BR = 66.666 \pm 0.006% [20]) and $\phi \to \text{K}^+\text{K}^-$ (BR = 49.2 \pm 0.5% [20]), respectively. Oppositely charged K and π (or K) from the same event are paired to reconstruct the invariant mass distributions of $K^{*0}(\phi)$. The K π and KK pairs are selected in the rapidity range |y| < 0.5in both pp and Pb-Pb collisions. The invariant mass distribution exhibits a signal peak and a large combinatorial background resulting from the uncorrelated $K\pi$ (KK) pairs. The combinatorial background is estimated using a mixed-event technique in both collision systems. The mixed-event background is constructed by combining kaons from one event with the oppositely charged $\pi(K)$ from different events for $K^{*0}(\phi)$. The events which are mixed are required to have similar characteristics. In Pb-Pb, two events are mixed if they belong to the same centrality class and the difference between the collision vertex position is $|\Delta V_z|$ < 1 cm. In pp collisions, two events are mixed with a condition of $|\Delta V_z|$ < 1 cm and a difference in charged-particle density at midrapidity $(|\Delta y| < 0.5)$ of less than 5. To minimize the statistical fluctuations in the background distribution, each event is mixed with five other ones. The invariant mass distribution from the mixed-event is normalized to the same-event oppositely-charged pair distribution in the mass region 1.1–1.3 (resp. 1.04–1.06) GeV/ c^2 for K*0 (resp. ϕ), which is away from the mass peak (6 Γ for K*0 and 7 Γ for ϕ , Γ is the width of the resonance). After the combinatorial background subtraction, the signal peak is observed on top of a residual background. The latter is due to the correlated $K\pi$ or KK pairs that originate from jets and from the misidentification of particles. It is shown in Ref. [42] that the residual background has a smooth dependence on mass and the shape of the background is well described by a second order polynomial [14,42]. The invariant mass distributions after mixed-event background subtraction are fitted with a Breit-Wigner (resp. Voigtian) function for the signal peak of K^{*0} (resp. ϕ) plus a second order polynomial for the residual background [42]. The Voigtian function is a convolution of a Breit-Wigner distribution and a Gaussian, where the width σ of the Gaussian accounts for the mass resolution. The latter is $p_{\rm T}$ -dependent and varies between 1 and 2 MeV/ c^2 . The raw yields are measured as a function of $p_{\rm T}$ for K^{*0} and ϕ in pp collisions and in various centrality classes in Pb–Pb collisions. A detailed description of the yield extraction procedure is given in Ref. [42].

The measured yields are affected by the detector acceptance and reconstruction efficiency ($A \times \varepsilon_{\rm rec}$). This is estimated by means of dedicated Monte Carlo simulations using the PYTHIA (PYTHIA 6 Perugia 2011 tune and PYTHIA 8 Monash 2013 tune) [52,53] and HIJING [54] event generators for pp and Pb-Pb collisions, respectively. The generated particles are then propagated through the detector material using GEANT3 [55]. The $A \times \varepsilon_{\rm rec}$ is calculated as a function of p_T and is defined as the ratio of the reconstructed $K^{*0}(\phi)$ to the generated $K^{*0}(\phi)$, both within |y|<0.5. For the reconstruction of resonances, the same track and PID selection criteria are applied to the simulations as used in the analysis of the measured data. The $A imes arepsilon_{
m rec}$ is calculated for $K^{*0}(\phi)$ that decay through the hadronic channel $K^{\pm}\pi^{\mp}$ ($K^{+}K^{-}$), hence it does not include the correction for BR. In Pb-Pb collisions, the $A \times \varepsilon_{\rm rec}$ has a weak centrality dependence and the raw yields are corrected using the $A \times \varepsilon_{rec}$ of the respective centrality class.

The procedure to correct the raw yields is given by

$$\frac{1}{N_{\text{event}}} \frac{\mathrm{d}^2 N}{\mathrm{d}y \mathrm{d}p_{\mathrm{T}}} = \frac{1}{N_{\text{event}}^{\text{acc}}} \frac{\mathrm{d}^2 N^{\text{raw}}}{\mathrm{d}y \mathrm{d}p_{\mathrm{T}}} \frac{\varepsilon_{\text{trig}} \cdot \varepsilon_{\text{vert}} \cdot \varepsilon_{\text{sig}}}{(A \times \varepsilon_{\text{rec}}) \cdot \text{BR}}. \tag{1}$$

The raw yields are normalized to the number of accepted events $(N_{\mathrm{event}}^{\mathrm{acc}})$ and corrected for $A \times \varepsilon_{\mathrm{rec}}$, trigger efficiency $(\varepsilon_{\mathrm{trig}})$, vertex reconstruction efficiency ($\varepsilon_{\rm vert}$), signal loss ($\varepsilon_{\rm sig}$) and the BR of the decay channel. The yields in pp are normalized to the number of inelastic collisions with a trigger efficiency correction, $\varepsilon_{\mathrm{trig}}$ = 0.757 \pm 0.019 [56]. The vertex reconstruction efficiency in pp collisions is found to be $\varepsilon_{\rm vert}$ = 0.958. The signal loss correction factor $\varepsilon_{\rm sig}$ is determined based on MC simulations as a function of p_T and accounts for the resonance signal lost due to trigger inefficiencies. The $\varepsilon_{\rm Sig}(p_{\rm T})$ correction is only significant for $p_{\rm T} < 2.5~{\rm GeV}/c$ and has a value of less than 5% both for K^{*0} and ϕ in pp collisions. In Pb-Pb collisions, the yields of K^{*0} and ϕ in a given centrality class are normalized by the number of events in the respective VOM (sum of VOA and VOC amplitude) event centrality class. The correction factors $\varepsilon_{\rm trig}$, $\varepsilon_{\rm vert}$ and $\varepsilon_{\rm sig}(p_{\rm T})$ are compatible with unity in the reported centrality classes in Pb-Pb collisions and hence are not used.

3.2. Systematic uncertainties

The systematic uncertainties in the measurement of K^{*0} and ϕ yields in pp and Pb–Pb collisions are summarized in Table 1. The sources of systematic uncertainties are related to the yield extraction method, PID and track selection criteria, global tracking efficiency, the knowledge of the ALICE material budget and of the interaction cross section of hadrons in the detector material. The uncertainties are reported for three transverse momentum values, low, mid and high $p_{\rm T}$. For Pb–Pb collisions all the systematic uncertainties except the one related to the yield extraction are common in the various centrality classes and the values given in the

Table 1 Systematic uncertainties in the measurement of K*0 and ϕ yields in pp and Pb-Pb collisions at $\sqrt{s_{\rm NN}}=5.02$ TeV. These uncertainties are shown for three transverse momentum values, low, mid and high $p_{\rm T}$. For Pb-Pb collisions all the systematic uncertainties except yield extraction are common in various centrality classes and the values given in the table are averaged over all centrality classes.

Systematic variation	Pb-Pb						pp					
	$\frac{K^{*0}}{p_{\mathrm{T}}\left(\mathrm{GeV}/c\right)}$			$\frac{\phi}{p_{\mathrm{T}}\left(\mathrm{GeV}/c\right)}$			$\frac{K^{*0}}{p_{T} (\text{GeV}/c)}$			$\frac{\phi}{p_{\mathrm{T}} \; (\mathrm{GeV}/c)}$		
	Yield extraction (%)	7.3	7.5	10.1	4.4	1.9	4.9	11.8	7.9	8.2	2.4	3.5
Track selection (%)	2.7	1.4	3.0	3.0	1.3	1.0	1.4	1.0	1.9	4.0	2.0	5.5
Particle identification (%)	5.4	3.0	5.0	1.0	1.5	2.4	2.1	3.2	6.9	0.3	1.7	6.5
Global tracking efficiency (%)	4.7	7.4	4.0	4.7	8.2	3.1	2.0	3.1	3.4	2.0	3.2	2.4
Material budget (%)	1.4	0	0	5.7	0	0	3.4	0	0	5.7	0	0
Hadronic Interaction (%)	2.4	0	0	1.3	0	0	2.8	0	0	1.3	0	0
Total (%)	10.9	11.0	12.3	9.2	8.6	6.4	13.0	9.1	11.4	7.7	5.4	9.5

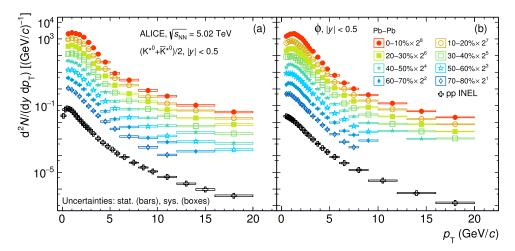


Fig. 1. The $p_{\rm T}$ distributions of (a) K*0 and (b) ϕ mesons in pp collisions and various centrality classes in Pb-Pb collisions at $\sqrt{s_{\rm NN}}=5.02$ TeV. The values are plotted at the center of each bin. The statistical and systematic uncertainties are shown as bars and boxes, respectively.

table are averaged over all centralities. The yield extraction method includes the uncertainties due to variations of the fitting range, the choice of combinatorial background estimation technique, normalization range and residual background shape. The uncertainties due to yield extraction are estimated to be 7.9-11.8% for K*0 (resp. 2.4–3.5% for the ϕ) in pp and 7.3–10.1% (resp. 1.9–4.9%) in Pb-Pb collisions. The PID systematic uncertainties varies between 2.1–6.9% (0.3–6.5%) for $K^{*\tilde{0}}$ (ϕ) in pp and Pb–Pb collisions. The contribution to the uncertainty from the global tracking efficiency is calculated from the corresponding values for single charged particles [51] and results in a 2.0-8.2% uncertainty by combining the two charged tracks used in the invariant mass reconstruction of K^{*0} and ϕ . The contribution from variation of the track selection criteria is 1.0-5.5%. The systematic uncertainties due to the hadronic interaction cross section are estimated to be less than 2.8% and contribute only at low p_T (< 2 GeV/c). The uncertainties in the description of the material budget of ALICE detector subsystems in GEANT3 (see Ref. [57] for details) give a contribution lower than 5.7% on the yields of K^{*0} and ϕ in pp and Pb-Pb collisions. The material budget uncertainty is significant only at p_T < 2 GeV/c and negligible at higher p_T . The total p_T -dependent systematic uncertainties on the $K^{*0}(\phi)$ yields are estimated to be 9.1-13.0% (5.4-9.5%) in pp collisions and 10.9-12.3% (6.4-9.2%) in Pb-Pb collisions. The common systematic uncertainties for different particles (global tracking efficiency, material budget and

hadronic interaction) are canceled out in calculating particle yield ratios like ${\rm K}^{*0}/{\rm K}$ and $\phi/{\rm K}$.

4. Results and discussion

4.1. Transverse momentum spectra in pp and Pb-Pb collisions

The $p_{\rm T}$ distributions of the K*⁰ and ϕ mesons for |y| < 0.5, normalized to the number of events and corrected for efficiency, acceptance and branching ratio of the decay channel, are shown in Fig. 1. The results for Pb-Pb collisions are presented for eight different centrality classes (0–10% up to 70–80% in 10% wide centrality intervals) together with the results from inelastic pp collisions at the same energy.

The $p_{\rm T}$ -integrated particle yields have been extracted using the procedure described in Refs. [14,42]. The $p_{\rm T}$ distributions are fitted with a Lévy-Tsallis function [58,59] in pp and a Boltzmann-Gibbs blast-wave function [60] in Pb-Pb collisions. The yields have been extracted from the data in the measured $p_{\rm T}$ region and the fit functions have been used to extrapolate into the unmeasured (low and high $p_{\rm T}$) region. The low- $p_{\rm T}$ extrapolation covers $p_{\rm T}<0.4$ GeV/c for K*0(ϕ) and accounts for 8.6% (7.2%) and 12.5% (12.7%) of the total yield in the 0–10% and 70–80% centrality classes in Pb-Pb collisions, respectively. In pp collisions, the K*0 is measured in the range $0< p_{\rm T}<20$ GeV/c. For the ϕ meson, the low- $p_{\rm T}$ extrapolation covers $p_{\rm T}<0.4$ GeV/c, accounting for 15.7% of the total

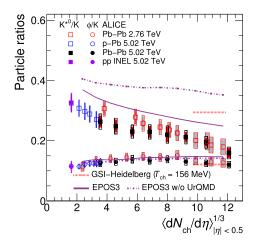


Fig. 2. $p_{\rm T}$ -integrated particle yield ratios ${\rm K^{*0}/K^{-}}$ and $\phi/{\rm K^{-}}$ as a function of $\langle {\rm d}N_{\rm ch}/{\rm d}\eta \rangle^{1/3}$ measured at midrapidity in pp, p–Pb and Pb–Pb collisions at $\sqrt{s_{\rm NN}} = 5.02$ TeV. For Pb–Pb collisions at $\sqrt{s_{\rm NN}} = 2.76$ TeV, the $\phi/{\rm K^{-}}$ values are taken from Ref. [14] and the ${\rm K^{*0}/K^{-}}$ values are taken from Ref. [42]. The ratios for p–Pb collisions are taken from Ref. [17]. Statistical uncertainties (bars) are shown together with total (hollow boxes) and charged-particle multiplicity-uncorrelated (shaded boxes) systematic uncertainties. Thermal model calculations with chemical freeze-out temperature $T_{\rm ch} = 156$ MeV for the most central Pb–Pb collisions [34,64] are also shown. EPOS3 model predictions [32] of ${\rm K^{*0}/K}$ and $\phi/{\rm K}$ ratios in Pb–Pb collisions are also shown as violet lines.

yield. The extrapolated fraction of the yield is negligible for $p_T > 20 \text{ GeV}/c$.

4.2. Particle ratios

Fig. 2 shows the K*0/K and ϕ /K ratios as a function of $\langle dN_{\rm ch}/d\eta \rangle^{1/3}$ [46,47,51] for Pb-Pb collisions at $\sqrt{s_{\rm NN}}=2.76$ [14,42] and 5.02 TeV, p-Pb collisions at $\sqrt{s_{\rm NN}}=5.02$ TeV [17] and pp collisions at $\sqrt{s}=5.02$ TeV. The kaon yields in Pb-Pb at $\sqrt{s_{\rm NN}}=5.02$ TeV are from Ref. [51]. The $\langle dN_{\rm ch}/d\eta \rangle^{1/3}$ measured at midrapidity, is used here as a proxy for the system size. This is supported by the observation of the linear increase in the HBT radii with $\langle dN_{\rm ch}/d\eta \rangle^{1/3}$ [61,62]. The K*0/K ratio decreases for rising $\langle dN_{\rm ch}/d\eta \rangle^{1/3}$ while the ϕ /K ratio is almost independent of $\langle dN_{\rm ch}/d\eta \rangle^{1/3}$. The ratios exhibit a smooth trend across the different collision systems and collision energies studied. The K*0/K and ϕ /K ratios in Pb-Pb collisions at $\sqrt{s_{\rm NN}}=2.76$ and 5.02 TeV are in agreement within uncertainties.

The resonance yields are modified during the hadronic phase by rescattering (which would reduce the measured yields) and regeneration (which would increase the measured yields). The observed dependence of the K*0/K ratio on the charged-particle multiplicity is consistent with the behavior that would be expected if rescattering is the cause of the suppression. The fact that the ϕ/K ratio does not exhibit suppression with charged-particle multiplicity suggests that the ϕ , which has a lifetime an order of magnitude larger than that of the K*0, decays predominantly outside the hadronic medium. Theoretical estimates suggest that about 55% of the of K^{*0} mesons with momentum p = 1 GeV/c, decay within 5 fm/c of production (a typical estimate for the time between chemical and kinetic freeze-out in heavy-ion collisions [22,32,63]), while only 7% of ϕ mesons with p = 1 GeV/c decay within that time. This supports the hypothesis that the experimentally observed decrease of the K*0/K ratio with charged-particle multiplicity is caused by rescattering. A similar suppression has also been observed for ρ^0/π [15] and Λ^*/Λ [13] in central Pb–Pb collisions relative to peripheral Pb-Pb and pp collisions at $\sqrt{s_{\rm NN}} = 2.76$ TeV. In addition, the K^{*0}/K ratio from thermal model calculations without rescattering effects and with chemical freeze-out temperature

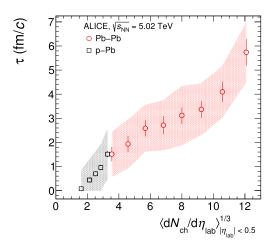


Fig. 3. Lower limit on the hadronic phase lifetime between chemical and kinetic freeze-out as a function of $(dN_{ch}/d\eta)^{1/3}$ in p-Pb [17] and Pb-Pb collisions at $\sqrt{s_{NN}} = 5.02$ TeV. The bars and bands represent the statistical and systematic uncertainties, respectively, propagated to the lifetime from the uncertainties associated with the measured K^{*0}/K ratios in Pb-Pb (p-Pb) and pp collisions at $\sqrt{s_{NN}} = 5.02$ TeV.

 $T_{\rm ch}=156$ MeV for the most central Pb-Pb collisions [34,64] is found to be higher than the corresponding measurements, while the measured $\phi/{\rm K}$ ratio agrees with the thermal model predictions. The K*0/K and $\phi/{\rm K}$ ratios in Pb-Pb collisions are also compared to EPOS3 model calculations with and without a hadronic cascade phase modeled by UrQMD [32]. The EPOS3 model predictions shown in the figure are for Pb-Pb collisions at $\sqrt{s_{\rm NN}}=2.76$ TeV but no significant qualitative differences are expected between the two energies. The EPOS3 generator with UrQMD reproduces the observed trend of the K*0/K and $\phi/{\rm K}$ ratios which further supports the experimental data.

The fact that K^{*0}/K^- decreases with increasing $(dN_{ch}/d\eta)^{1/3}$ implies that rescattering of the decay products of K*0 in the hadronic phase is dominant over K*0 regeneration. This suggests that $K^{*0} \leftrightarrow K\pi$ is not in balance. Hence in Pb-Pb the K^{*} ratio can be used to get an estimate of the time between chemical and kinetic freeze-out, τ , as, $[K^{*0}/K^-]_{kinetic} = [K^{*0}/K^-]_{chemical}$ \times $e^{-\tau/\tau_{\rm K}*0}$, where $\tau_{\rm K}*0$ is the K*0 lifetime. Here, $\tau_{\rm K}*0$ is taken as 4.16 fm/c ignoring any medium modification of the width of the invariant mass distribution of K*0. Furthermore, it is assumed that $[K^{*0}/K^-]_{\text{chemical}}$ is given by the values measured in pp collisions and the Pb-Pb collision data provides an estimate for $[K^{*0}/K^{-}]_{kinetic}$. This is equivalent to assuming that all K^{*0} 's that decay before kinetic freeze-out are lost due to rescattering effects and there is no regeneration effect between kinetic and chemical freeze-out which is supported by AMPT simulations [31]. All the assumptions listed above lead to an estimate of τ as a lower limit for the time span between chemical and kinetic freeze-outs. A decrease in the K*0/K ratio with increasing multiplicity has previously also been observed in p-Pb collisions at $\sqrt{s_{NN}}$ = 5.02 TeV [17]. This might indicate the presence of rescattering effect in high multiplicity p-Pb collisions and is suggestive of a finite lifetime of the hadronic phase. For comparison we have also estimated the hadronic phase lifetime in p-Pb data. Fig. 3 shows the results for τ boosted by a Lorentz factor (\sim 1.65 for p-Pb collisions and 1.75 for Pb-Pb collision) as a function of $\langle dN_{ch}/d\eta \rangle^{1/3}$. Neglecting higher order terms, the Lorentz factor is estimated as $\sqrt{1+(\langle p_T\rangle/mc)^2}$. Here m is the rest mass of the resonance and $\langle p_T \rangle$ is used as an approximation for p for the measurements at midrapidity. The time interval between chemical and kinetic freeze-out increases with the system size as expected. For central Pb-Pb collisions at $\sqrt{s_{\rm NN}} = 5.02$ TeV, the lower limit of time between chemical and

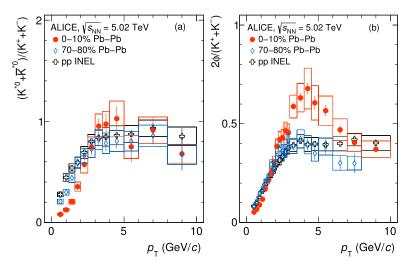


Fig. 4. Particle yield ratios $(K^{*0} + \overline{K}^{*0})/(K^+ + K^-)$ in panel (a) and $(2\phi)/(K^+ + K^-)$ in panel (b), both as a function of p_T for centrality classes 0–10% and 70–80% in Pb–Pb collisions at $\sqrt{s_{NN}} = 5.02$ TeV. For comparison, the corresponding ratios are also shown for inelastic pp collisions at $\sqrt{s} = 5.02$ TeV. The statistical uncertainties are shown as bars and systematic uncertainties are shown as boxes. In the text $(K^{*0} + \overline{K}^{*0})$, $(K^+ + K^-)$ are denoted by K^{*0} and K, respectively.

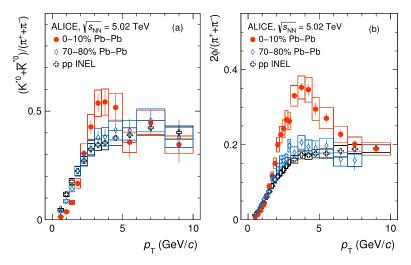


Fig. 5. Particle yield ratios $(K^{*0} + \overline{K}^{*0})/(\pi^+ + \pi^-)$ in panel (a) and $(2\phi)/(\pi^+ + \pi^-)$ in panel (b), both as a function of p_T for centrality classes 0–10% and 70–80% in Pb–Pb collisions at $\sqrt{s_{\rm NN}} = 5.02$ TeV. For comparison, the corresponding ratios are also shown for inelastic pp collisions at $\sqrt{s} = 5.02$ TeV. The statistical uncertainties are shown as bars and systematic uncertainties are shown as boxes. In the text $(K^{*0} + \overline{K}^{*0})$, $(\pi^+ + \pi^-)$ are denoted by K^{*0} and π , respectively.

kinetic freeze-out is about 4–7 fm/c. This is of the same order of magnitude as the K*0 lifetime, but about an order of magnitude shorter than the ϕ lifetime. A smooth increase of τ with system size from p–Pb to Pb–Pb collisions is observed. The EPOS3 generator with UrQMD reproduces the increasing trend of τ with multiplicity qualitatively [32]. If a constant chemical freeze-out temperature is assumed, then the increase of τ with multiplicity in Pb–Pb collisions corresponds to a decrease of the kinetic freeze-out temperature. This is in qualitative agreement with results from blast-wave fits to identified particle $p_{\rm T}$ distributions [51], which are interpreted as decrease in the kinetic freeze-out temperature from peripheral to central collisions.

Further, to quantify the p_T -dependence of the rescattering effect observed in Pb–Pb collisions, a set of p_T -differential yield ratios was studied: K^{*0}/K , ϕ/K , K^{*0}/π , ϕ/π , p/K^{*0} and p/ϕ as shown in Figs. 4, 5 and 6. The choice of the ratios is motivated by the following reasons: (a) the ratio of resonance yields relative to the ones of kaons and pions can shed light on the shapes of the p_T distributions of mesons with different mass and quark content, and (b) the ratios of the proton yield with respect to the yields of the

resonances allow comparisons among hadrons of similar mass, but different baryon number and quark content to be made. For case (a), ratios in 0–10%, 70–80% Pb–Pb collisions and pp collisions at $\sqrt{s_{\rm NN}}=5.02$ TeV are compared. For case (b), ratios in 0–10% Pb–Pb collisions and pp collisions at $\sqrt{s_{\rm NN}}=5.02$ TeV are compared with 0–5% in Pb–Pb collisions at $\sqrt{s_{\rm NN}}=2.76$ TeV. The ratios for 70–80% in Pb–Pb collisions are closer to the corresponding results in pp collisions. Noticeably, there are distinct differences between central and peripheral (pp) collisions in the ratios for $p_{\rm T}$ below \sim 2 GeV/c and intermediate $p_{\rm T}$ (between 2 and 6 GeV/c) but the ratios are consistent at higher $p_{\rm T}$ [42].

At low p_T , the K^{*0}/K and K^{*0}/π for central collisions are lower than in peripheral (pp) collisions, while the corresponding yield ratios for ϕ meson are comparable within the uncertainties. This observation is consistent with the suppression of K^{*0} yields due to rescattering in the hadronic phase. It demonstrates that rescattering affects low momentum particles. At intermediate p_T , both ratios show an enhancement for central Pb–Pb collisions relative to peripheral and pp collisions, which is more prominent for ϕ/K , ϕ/π and K^{*0}/π . This is consistent with the presence of a larger

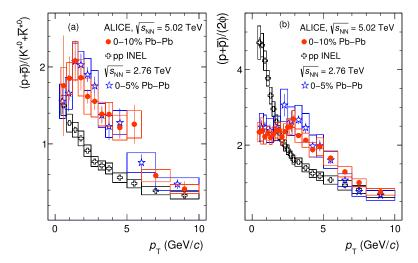


Fig. 6. Particle yield ratios $(p + \overline{p})/(K^{*0} + \overline{K}^{*0})$ in panel (a) and $(p + \overline{p})/(2\phi)$ in panel (b), both as a function of p_T for 0–10% central Pb-Pb collisions and inelastic pp collisions at $\sqrt{s_{NN}} = 5.02$ TeV. For comparison, similar ratios are also shown for 0–5% central Pb-Pb collisions at $\sqrt{s_{NN}} = 2.76$ TeV [42]. The statistical uncertainties are shown as bars and systematic uncertainties are shown as boxes. In the text $(K^{*0} + \overline{K}^{*0})$ and $(p + \overline{p})$ are denoted by K^{*0} and p, respectively.

radial flow in central collisions relative to peripheral and pp collisions [51]. Given that the masses of K^{*0} and ϕ mesons are larger than those of the charged kaon and pion, the resonances experience a larger radial flow effect. In central Pb-Pb collisions, for p_T below 5 GeV/c, the p/ϕ ratio is observed to be independent of $p_{\rm T}$ and the $p/{\rm K}^{*0}$ ratio exhibits a weak $p_{\rm T}$ -dependence within the uncertainties, in contrast to the decrease of both ratios with p_T observed in pp collisions. In turn, this suggests that the shapes of the p_T distributions are similar for K^{*0} , ϕ and p in this p_T range. Although the quark contents are different, the masses of these hadrons are similar, indicating that this is the relevant quantity in determining spectra shapes. This is consistent with expectations from hydrodynamic-based models [65,66]. Within the uncertainties, the $p/{
m K}^{*0}$ and p/ϕ ratios for central Pb–Pb collisions at $\sqrt{s_{
m NN}}$ = 5.02 TeV and 2.76 TeV [42] are constant at intermediate $p_{\rm T}$. This is consistent with the observation of similar order radial flow at both energies, obtained from the analysis of $p_{\rm T}$ spectra of pions, kaons and protons [51]. For $p_{\rm T} > 6$ GeV/c, the K*0/K, ϕ /K, K*0/ π , ϕ/π , p/K^{*0} and p/ϕ yield ratios in central collisions are similar to peripheral and pp collisions, indicating that fragmentation is the dominant hadron production mechanism in this p_T region. This is consistent with previous measurements at $\sqrt{s_{NN}}$ = 2.76 TeV [42].

5. Summary

The transverse momentum distributions of K^{*0} and ϕ mesons have been measured at midrapidity (|y| < 0.5) for various collision centralities in Pb-Pb and inelastic pp collisions at $\sqrt{s_{\rm NN}} = 5.02$ TeV using the ALICE detector. The K*0 yields relative to charged kaons in Pb-Pb collisions show a suppression with respect to pp collisions, which increases with the system size, quantified using $(dN_{ch}/d\eta)^{1/3}$ measured at midrapidity. In contrast, no such suppression is observed for the ϕ mesons. The lack of suppression for the ϕ meson can be attributed to the fact that most of them decay outside the fireball because of its longer lifetime (τ_{ϕ} = 46.3 \pm 0.4 fm/c). Because of a shorter lifetime ($\tau_{\rm K^{*0}}$ = 4.16 \pm 0.05 fm/c), a significant number of produced K^{*0} decays in the hadronic medium. The decay product(s) undergo interactions with other hadrons in the medium resulting in a significant change in their momentum, and no longer contributing to the K*0 signal reconstructed in the experiment. Although both rescattering and regeneration are possible, the results presented here represent an experimental demonstration of the predominance of rescattering effects in the hadronic phase of the system produced in heavyion collisions. The effect of rescattering increases with the system size. Furthermore, the K*0/K yield ratios in central Pb–Pb collisions are significantly lower compared to the values from thermal model calculations without rescattering effects, while the measured ϕ /K yield ratio agrees with the model calculation. This further corroborates the hypothesis that rescattering affects the measured K*0 yields in Pb–Pb collisions. A lower limit for the lifetime of the hadronic phase is determined by using the K*0/K ratios in Pb–Pb and pp collisions at $\sqrt{s_{\rm NN}}=5.02$ TeV. The lifetime, as expected, increases with system size. For central Pb–Pb collisions, it is about 4–7 fm/c

The p_T -differential yield ratios of K^{*0}/π and K^{*0}/K are studied in central Pb-Pb, peripheral Pb-Pb and pp collisions to understand the $p_{\rm T}$ -dependence of the rescattering effect. It is observed that rescattering dominantly affects the hadrons at $p_T < 2$ GeV/c. At intermediate p_T (2–6 GeV/c), the ϕ/K , ϕ/π , K^{*0}/π , p/K^{*0} and p/ϕ yield ratios are enhanced in central Pb-Pb collisions relative to peripheral Pb-Pb and pp collisions. In addition, the spectral shapes of K^{*0} , ϕ and p, which have comparable masses, are similar within the uncertainties for p_T below 5 GeV/c in Pb-Pb collisions. These measurements demonstrate the effect of higher radial flow in central Pb-Pb collisions relative to peripheral Pb-Pb and pp collisions. A comparison of the p/K^{*0} and p/ϕ ratios for central Pb-Pb collisions at $\sqrt{s_{\rm NN}} = 5.02$ and 2.76 TeV shows the constancy of the ratios with $p_{\rm T}$. This is consistent with the observation of comparable radial flow at $\sqrt{s_{NN}} = 5.02$ TeV and 2.76 TeV. For higher $p_{\rm T}$, above 6 GeV/c, all the ratios agree within the uncertainties for central and peripheral Pb-Pb, and pp collisions, indicating that particle production via fragmentation at high transverse momenta is not significantly modified in the presence of a medium.

${\bf Acknowledgements}$

The ALICE Collaboration would like to thank all its engineers and technicians for their invaluable contributions to the construction of the experiment and the CERN accelerator teams for the outstanding performance of the LHC complex. The ALICE Collaboration gratefully acknowledges the resources and support provided by all Grid centers and the Worldwide LHC Computing Grid (WLCG) collaboration. The ALICE Collaboration acknowledges the

following funding agencies for their support in building and running the ALICE detector: A. I. Alikhanyan National Science Laboratory (Yerevan Physics Institute) Foundation (ANSL), State Committee of Science and World Federation of Scientists (WFS), Armenia; Austrian Academy of Sciences, Austrian Science Fund (FWF): [M 2467-N36] and Nationalstiftung für Forschung, Technologie und Entwicklung, Austria; Ministry of Communications and High Technologies, National Nuclear Research Center, Azerbaijan; Conselho Nacional de Desenvolvimento Científico e Tecnológico (CNPq), Financiadora de Estudos e Projetos (Finep), Fundação de Amparo à Pesquisa do Estado de São Paulo (FAPESP) and Universidade Federal do Rio Grande do Sul (UFRGS), Brazil; Ministry of Education of China (MOEC), Ministry of Science & Technology of China (MSTC) and National Natural Science Foundation of China (NSFC), China; Ministry of Science and Education and Croatian Science Foundation, Croatia; Centro de Aplicaciones Tecnológicas y Desarrollo Nuclear (CEADEN), Cubaenergía, Cuba; Ministry of Education, Youth and Sports of the Czech Republic, Czech Republic; The Danish Council for Independent Research | Natural Sciences, the Villum Fonden and Danish National Research Foundation (DNRF), Denmark; Helsinki Institute of Physics (HIP), Finland; Commissariat à l'Énergie Atomique (CEA), Institut National de Physique Nucléaire et de Physique des Particules (IN2P3) and Centre National de la Recherche Scientifique (CNRS) and Région des Pays de la Loire, France; Bundesministerium für Bildung und Forschung (BMBF) and GSI Helmholtzzentrum für Schwerionenforschung GmbH, Germany; General Secretariat for Research and Technology, Ministry of Education, Research and Religions, Greece; National Research Development and Innovation Office, Hungary; Department of Atomic Energy, Government of India (DAE), Department of Science and Technology, Government of India (DST), University Grants Commission, Government of India (UGC) and Council of Scientific and Industrial Research (CSIR), India; Indonesian Institute of Science, Indonesia; Centro Fermi - Museo Storico della Fisica e Centro Studi e Ricerche Enrico Fermi and Istituto Nazionale di Fisica Nucleare (INFN), Italy; Institute for Innovative Science and Technology, Nagasaki Institute of Applied Science (IIST), Japanese Ministry of Education, Culture, Sports, Science and Technology (MEXT) and Japan Society for the Promotion of Science (JSPS) KAKENHI, Japan; Consejo Nacional de Ciencia (CONACYT) y Tecnología, through Fondo de Cooperación Internacional en Ciencia y Tecnología (FON-CICYT) and Dirección General de Asuntos del Personal Academico (DGAPA), Mexico; Nederlandse Organisatie voor Wetenschappelijk Onderzoek (NWO), Netherlands; The Research Council of Norway, Norway; Commission on Science and Technology for Sustainable Development in the South (COMSATS), Pakistan; Pontificia Universidad Católica del Perú, Peru; Ministry of Science and Higher Education and National Science Centre, Poland; Korea Institute of Science and Technology Information and National Research Foundation of Korea (NRF), Republic of Korea; Ministry of Education and Scientific Research, Institute of Atomic Physics and Ministry of Research and Innovation and Institute of Atomic Physics, Romania; Joint Institute for Nuclear Research (JINR), Ministry of Education and Science of the Russian Federation, National Research Centre Kurchatov Institute, Russian Science Foundation and Russian Foundation for Basic Research, Russia; Ministry of Education, Science, Research and Sport of the Slovak Republic, Slovakia; National Research Foundation of South Africa, South Africa; Swedish Research Council (VR) and Knut & Alice Wallenberg Foundation (KAW), Sweden; European Organization for Nuclear Research, Switzerland; Suranaree University of Technology (SUT), National Science and Technology Development Agency (NSDTA) and Office of the Higher Education Commission under NRU project of Thailand, Thailand; Turkish Atomic Energy Agency (TAEK), Turkey; National Academy of Sciences of Ukraine, Ukraine; Science and Technology Facilities

Council (STFC), United Kingdom; National Science Foundation of the United States of America (NSF) and (DOE NP), United States of America.

References

- ALICE Collaboration, K. Aamodt, et al., Elliptic flow of charged particles in Pb-Pb collisions at 2.76 TeV, Phys. Rev. Lett. 105 (2010) 252302, arXiv:1011.3914 [nucl-ex].
- [2] ALICE Collaboration, K. Aamodt, et al., Suppression of charged particle production at large transverse momentum in central Pb-Pb collisions at $\sqrt{s_{NN}} = 2.76$ TeV, Phys. Lett. B 696 (2011) 30–39, arXiv:1012.1004 [nucl-ex].
- [3] ALICE Collaboration, K. Aamodt, et al., Higher harmonic anisotropic flow measurements of charged particles in Pb-Pb collisions at $\sqrt{s_{NN}}$ =2.76 TeV, Phys. Rev. Lett. 107 (2011) 032301, arXiv:1105.3865 [nucl-ex].
- [4] STAR Collaboration, J. Adams, et al., Experimental and theoretical challenges in the search for the quark gluon plasma: the STAR Collaboration's critical assessment of the evidence from RHIC collisions, Nucl. Phys. A 757 (2005) 102–183, arXiv:nucl-ex/0501009 [nucl-ex].
- [5] PHENIX Collaboration, K. Adcox, et al., Formation of dense partonic matter in relativistic nucleus-nucleus collisions at RHIC: experimental evaluation by the PHENIX collaboration, Nucl. Phys. A 757 (2005) 184–283, arXiv:nucl-ex/ 0410003 [nucl-ex].
- [6] BRAHMS Collaboration, I. Arsene, et al., Quark gluon plasma and color glass condensate at RHIC? The Perspective from the BRAHMS experiment, Nucl. Phys. A 757 (2005) 1–27, arXiv:nucl-ex/0410020 [nucl-ex].
- [7] PHOBOS Collaboration, B.B. Back, et al., The PHOBOS perspective on discoveries at RHIC, Nucl. Phys. A 757 (2005) 28–101, arXiv:nucl-ex/0410022 [nucl-ex].
- [8] M. Gyulassy, L. McLerran, New forms of QCD matter discovered at RHIC, Nucl. Phys. A 750 (2005) 30–63, arXiv:nucl-th/0405013 [nucl-th].
- [9] E. Shuryak, Physics of strongly coupled quark-gluon plasma, Prog. Part. Nucl. Phys. 62 (2009) 48–101, arXiv:0807.3033 [hep-ph].
 [10] STAR Collaboration, M.M. Aggarwal, et al., K*0 production in Cu+Cu and Au+Au
- [10] STAR Collaboration, M.M. Aggarwal, et al., K^{*0} production in Cu+Cu and Au+Au collisions at $\sqrt{s_{NN}}$ = 62.4 GeV and 200 GeV, Phys. Rev. C 84 (2011) 034909, arXiv:1006.1961 [nucl-ex].
- [11] STAR Collaboration, J. Adams, et al., $K^*(892)^0$ resonance production in Au+Au and p+p collisions at $\sqrt{s_{\rm NN}}$ = 200 GeV at STAR, Phys. Rev. C 71 (2005) 064902, arXiv:nucl-ex/0412019 [nucl-ex].
- [12] STAR Collaboration, B.I. Abelev, et al., Strange baryon resonance production in $\sqrt{s_{NN}}$ = 200-GeV p+p and Au+Au collisions, Phys. Rev. Lett. 97 (2006) 132301, arXiv:nucl-ex/0604019 [nucl-ex].
- [13] ALICE Collaboration, S. Acharya, et al., Suppression of $\Lambda(1520)$ resonance production in central Pb–Pb collisions at $\sqrt{s_{\rm NN}}$ = 2.76 TeV, Phys. Rev. C 99 (2019) 024905, arXiv:1805.04361 [nucl-ex].
- [14] ALICE Collaboration, B. Abelev, et al., $K^*(892)^0$ and $\phi(1020)$ production in Pb-Pb collisions at $\sqrt{s_{\rm NN}}$ = 2.76 TeV, Phys. Rev. C 91 (2015) 024609, arXiv: 1404.0495 [nucl-ex].
- [15] ALICE Collaboration, S. Acharya, et al., Production of the $\rho(770)^0$ meson in pp and Pb–Pb collisions at $\sqrt{s_{\rm NN}}$ = 2.76 TeV, Phys. Rev. C 99 (6) (2019) 064901, arXiv:1805.04365 [nucl-ex].
- [16] STAR Collaboration, B.I. Abelev, et al., Energy and system size dependence of φ meson production in Cu+Cu and Au+Au collisions, Phys. Lett. B 673 (2009) 183–191. arXiv:0810.4979 [nucl-ex].
- [17] ALICE Collaboration, J. Adam, et al., Production of K* (892)⁰ and ϕ (1020) in p-Pb collisions at $\sqrt{s_{\rm NN}}$ = 5.02 TeV, Eur. Phys. J. C 76 (5) (2016) 245, arXiv: 1601.07868 [nucl-ex].
- [18] ALICE Collaboration, B. Abelev, et al., Production of $K^*(892)^0$ and $\phi(1020)$ in pp collisions at $\sqrt{s}=7$ TeV, Eur. Phys. J. C 72 (2012) 2183, arXiv:1208.5717 [hen-ex]
- [19] STAR Collaboration, B.I. Abelev, et al., Hadronic resonance production in d+Au collisions at $\sqrt{s_{NN}}$ = 200-GeV at RHIC, Phys. Rev. C 78 (2008) 044906, arXiv: 0801.0450 [nucl-ex].
- [20] Particle Data Group Collaboration, M. Tanabashi, et al., Review of particle physics, Phys. Rev. D 98 (3) (2018) 030001.
- [21] G.E. Brown, M. Rho, Scaling effective Lagrangians in a dense medium, Phys. Rev. Lett. 66 (1991) 2720–2723.
- [22] M. Bleicher, J. Aichelin, Strange resonance production: probing chemical and thermal freezeout in relativistic heavy ion collisions, Phys. Lett. B 530 (2002) 81–87. arXiv:hep-ph/0201123 [hep-ph].
- [23] G. Torrieri, J. Rafelski, Strange hadron resonances as a signature of freezeout dynamics, Phys. Lett. B 509 (2001) 239–245, arXiv:hep-ph/0103149 [hep-ph].
- [24] S.C. Johnson, B.V. Jacak, A. Drees, Rescattering of vector meson daughters in high-energy heavy ion collisions, Eur. Phys. J. C 18 (2001) 645–649, arXiv:nuclth/9909075 [nucl-th].
- [25] C. Markert, R. Bellwied, I. Vitev, Formation and decay of hadronic resonances in the QGP, Phys. Lett. B 669 (2008) 92–97, arXiv:0807.1509 [nucl-th].
- [26] A. Ilner, J. Blair, D. Cabrera, C. Markert, E. Bratkovskaya, Probing the hot and dense nuclear matter with K*, K* vector mesons, Phys. Rev. C 99 (2) (2019) 024914, arXiv:1707.00060 [hep-ph].

- [27] V.M. Shapoval, P. Braun-Munzinger, Yu.M. Sinyukov, K^* (892) and ϕ (1020) production and their decay into the hadronic medium at the Large Hadron Collider, Nucl. Phys. A 968 (2017) 391–402, arXiv:1707.06753 [hep-ph].
- [28] R. Rapp, E.V. Shuryak, Resolving the anti-baryon production puzzle in high-energy heavy ion collisions, Phys. Rev. Lett. 86 (2001) 2980–2983, arXiv:hep-ph/0008326 [hep-ph].
- [29] C. Song, V. Koch, Chemical relaxation time of pions in hot hadronic matter, Phys. Rev. C 55 (1997) 3026–3037, arXiv:nucl-th/9611034 [nucl-th].
- [30] J. Rafelski, J. Letessier, G. Torrieri, Strange hadrons and their resonances: a diagnostic tool of QGP freezeout dynamics, Phys. Rev. C 64 (2001) 054907, arXiv:nucl-th/0104042 [nucl-th];
 - J. Rafelski, J. Letessier, G. Torrieri, Phys. Rev. C 65 (2002) 069902 (Erratum).
- [31] S. Singha, B. Mohanty, Z.-W. Lin, Studying re-scattering effect in heavy-ion collision through K* production, Int. J. Mod. Phys. E 24 (05) (2015) 1550041, arXiv:1505.02342 [nucl-ex].
- [32] A.G. Knospe, C. Markert, K. Werner, J. Steinheimer, M. Bleicher, Hadronic resonance production and interaction in partonic and hadronic matter in the EPOS3 model with and without the hadronic afterburner UrQMD, Phys. Rev. C 93 (1) (2016) 014911, arXiv:1509.07895 [nucl-th].
- [33] A. Andronic, P. Braun-Munzinger, J. Stachel, Thermal hadron production in relativistic nuclear collisions: the Hadron mass spectrum, the horn, and the QCD phase transition, Phys. Lett. B 673 (2009) 142–145, arXiv:0812.1186 [nucl-th]; A. Andronic, P. Braun-Munzinger, J. Stachel, Phys. Lett. B 678 (2009) 516 (Erratum)
- [34] A. Andronic, P. Braun-Munzinger, K. Redlich, J. Stachel, Decoding the phase structure of QCD via particle production at high energy, Nature 561 (7723) (2018) 321–330, arXiv:1710.09425 [nucl-th].
- [35] J. Cleymans, K. Redlich, Chemical and thermal freezeout parameters from 1 AGeV to 200 AGeV, Phys. Rev. C 60 (1999) 054908, arXiv:nucl-th/9903063 [nucl-th].
- [36] S. Chatterjee, S. Das, L. Kumar, D. Mishra, B. Mohanty, R. Sahoo, N. Sharma, Freeze-out parameters in heavy-ion collisions at AGS, SPS, RHIC, and LHC energies, Adv. High Energy Phys. 2015 (2015) 349013.
- [37] W. Broniowski, W. Florkowski, B. Hiller, Thermal analysis of production of resonances in relativistic heavy ion collisions, Phys. Rev. C 68 (2003) 034911, arXiv:nucl-th/0306034 [nucl-th].
- [38] R. Rapp, π^+ - π^- emission in high-energy nuclear collisions, Nucl. Phys. A 725 (2003) 254–268, arXiv:hep-ph/0305011 [hep-ph].
- [39] S.D. Protopopescu, M. Alston-Garnjost, A. Barbaro-Galtieri, S.M. Flatte, J.H. Friedman, T.A. Lasinski, G.R. Lynch, M.S. Rabin, F.T. Solmitz, $\pi\pi$ partial wave analysis from reactions $\pi^+p\to\pi^+\pi^-\Delta^{++}$ and $\pi^+p\to K^+$ $K^ \Delta^{++}$ at 7.1-GeV/c, Phys. Rev. D 7 (1973) 1279.
- [40] M.J. Matison, A. Barbaro-Galtieri, M. Alston-Garnjost, S.M. Flatte, J.H. Friedman, G.R. Lynch, M.S. Rabin, F. Solmitz, Study of $K^+\pi^-$ scattering in the reaction $K^+p\to K^+\pi^ \Delta^{++}$ at 12-GeV/c, Phys. Rev. D 9 (1974) 1872.
- [41] M. Bleicher, et al., Relativistic hadron hadron collisions in the ultrarelativistic quantum molecular dynamics model, J. Phys. G 25 (1999) 1859–1896, arXiv: hep-ph/9909407 [hep-ph].
- [42] ALICE Collaboration, J. Adam, et al., $K^*(892)^0$ and $\phi(1020)$ meson production at high transverse momentum in pp and Pb-Pb collisions at $\sqrt{s_{\rm NN}}$ = 2.76 TeV, Phys. Rev. C 95 (6) (2017) 064606, arXiv:1702.00555 [nucl-ex].
- [43] ALICE Collaboration, P. Cortese, et al., ALICE: physics performance report, vol. II, J. Phys. G 32 (2006) 1295–2040.
- [44] ALICE Collaboration, K. Aamodt, et al., The ALICE experiment at the CERN LHC, J. Instrum. 3 (2008) S08002.
- [45] ALICE Collaboration, B. Abelev, et al., Performance of the ALICE experiment at the CERN LHC, Int. J. Mod. Phys. A 29 (2014) 1430044, arXiv:1402.4476 [nuclex].
- [46] ALICE Collaboration, J. Adam, et al., Centrality dependence of the charged-particle multiplicity density at midrapidity in Pb-Pb collisions at $\sqrt{s_{\rm NN}}$ = 5.02 TeV, Phys. Rev. Lett. 116 (22) (2016) 222302, arXiv:1512.06104 [nucl-ex].

- [47] ALICE Collaboration, K. Aamodt, et al., Centrality dependence of the charged-particle multiplicity density at mid-rapidity in Pb-Pb collisions at $\sqrt{s_{NN}} = 2.76$ TeV, Phys. Rev. Lett. 106 (2011) 032301, arXiv:1012.1657 [nucl-ex].
- [48] ALICE Collaboration, J. Adam, et al., Determination of the event collision time with the ALICE detector at the LHC, Eur. Phys. J. Plus 132 (2) (2017) 99, arXiv: 1610.03055 [physics.ins-det].
- [49] ALICE Collaboration, P. Cortese, et al., ALICE technical design report on forward detectors: FMD. TO and VO. CERN-LHCC-2004-025, 2004.
- [50] ALICE Collaboration, E. Abbas, et al., Performance of the ALICE VZERO system, J. Instrum. 8 (2013) P10016, arXiv:1306.3130 [nucl-ex].
- [51] ALICE Collaboration, S. Acharya, et al., Production of charged pions, kaons and (anti-)protons in Pb-Pb and inelastic pp collisions at $\sqrt{s_{\rm NN}}$ = 5.02 TeV, arXiv: 1910.07678 [nucl-ex].
- [52] P.Z. Skands, Tuning Monte Carlo generators: the Perugia tunes, Phys. Rev. D 82 (2010) 074018, arXiv:1005.3457 [hep-ph].
- [53] P. Skands, S. Carrazza, J. Rojo, Tuning PYTHIA 8.1: the Monash 2013 tune, Eur. Phys. J. C 74 (8) (2014) 3024, arXiv:1404.5630 [hep-ph].
- [54] X.-N. Wang, M. Gyulassy, HIJING: a Monte Carlo model for multiple jet production in p p, p A and A A collisions, Phys. Rev. D 44 (1991) 3501-3516.
- [55] R. Brun, F. Bruyant, F. Carminati, S. Giani, M. Maire, A. McPherson, G. Patrick, L. Urban, GEANT: Detector Description and Simulation Tool, CERN Program Library. Long Writeup W5013, 1993, http://cds.cern.ch/record/1082634.
- [56] C. Loizides, J. Kamin, D. d'Enterria, Improved Monte Carlo Glauber predictions at present and future nuclear colliders, Phys. Rev. C 97 (5) (2018) 054910, arXiv:1710.07098;
- C. Loizides, J. Kamin, D. d'Enterria, Phys. Rev. C 99 (1) (2019) 019901 (Erratum).
 [57] ALICE Collaboration, B. Abelev, et al., Production of charged pions, kaons and protons at large transverse momenta in pp and Pb–Pb collisions at √s_{NN} = 2.76 TeV. Phys. Lett. B 736 (2014) 196–207. arXiv:1401.1250 [nucl-ex].
- [58] C. Tsallis, Possible generalization of Boltzmann-Gibbs statistics, J. Stat. Phys. 52 (1988) 479–487
- [59] STAR Collaboration, B.I. Abelev, et al., Strange particle production in p+p collisions at $\sqrt{s_{\rm NN}}=200$ GeV, Phys. Rev. C 75 (2007) 064901, arXiv:nucl-ex/0607033 [nucl-ex].
- [60] E. Schnedermann, J. Sollfrank, U.W. Heinz, Thermal phenomenology of hadrons from 200A GeV S+S collisions, Phys. Rev. C 48 (1993) 2462–2475, arXiv:nuclth/9307020 [nucl-th].
- [61] ALICE Collaboration, K. Aamodt, et al., Two-pion Bose-Einstein correlations in central Pb-Pb collisions at $\sqrt{s_{NN}}$ = 2.76 TeV, Phys. Lett. B 696 (2011) 328–337, arXiv:1012.4035 [nucl-ex].
- [62] M.A. Lisa, S. Pratt, R. Soltz, U. Wiedemann, Femtoscopy in relativistic heavy ion collisions, Annu. Rev. Nucl. Part. Sci. 55 (2005) 357–402, arXiv:nucl-ex/0505014 [nucl-ex].
- [63] S.A. Bass, A. Dumitru, M. Bleicher, L. Bravina, E. Zabrodin, H. Stoecker, W. Greiner, Hadronic freezeout following a first order hadronization phase transition in ultrarelativistic heavy ion collisions, Phys. Rev. C 60 (1999) 021902, arXiv:nucl-th/9902062 [nucl-th].
- [64] J. Stachel, A. Andronic, P. Braun-Munzinger, K. Redlich, Confronting LHC data with the statistical hadronization model, J. Phys. Conf. Ser. 509 (2014) 012019, arXiv:1311.4662 [nucl-th].
- [65] C. Shen, U. Heinz, P. Huovinen, H. Song, Radial and elliptic flow in Pb+Pb collisions at the Large Hadron Collider from viscous hydrodynamics, Phys. Rev. C 84 (2011) 044903, arXiv:1105.3226 [nucl-th].
- [66] V. Minissale, F. Scardina, V. Greco, Hadrons from coalescence plus fragmentation in AA collisions at energies available at the BNL Relativistic Heavy Ion Collider to the CERN Large Hadron Collider, Phys. Rev. C 92 (5) (2015) 054904, arXiv:1502.06213 [nucl-th].

ALICE Collaboration

S. Acharya ¹⁴¹, D. Adamová ⁹⁴, A. Adler ⁷⁴, J. Adolfsson ⁸⁰, M.M. Aggarwal ⁹⁹, G. Aglieri Rinella ³³, M. Agnello ³⁰, N. Agrawal ^{10,53}, Z. Ahammed ¹⁴¹, S. Ahmad ¹⁶, S.U. Ahn ⁷⁶, A. Akindinov ⁹¹, M. Al-Turany ¹⁰⁶, S.N. Alam ¹⁴¹, D.S.D. Albuquerque ¹²², D. Aleksandrov ⁸⁷, B. Alessandro ⁵⁸, H.M. Alfanda ⁶, R. Alfaro Molina ⁷¹, B. Ali ¹⁶, Y. Ali ¹⁴, A. Alici ^{10,26,53}, A. Alkin ², J. Alme ²¹, T. Alt ⁶⁸, L. Altenkamper ²¹, I. Altsybeev ¹¹², M.N. Anaam ⁶, C. Andrei ⁴⁷, D. Andreou ³³, H.A. Andrews ¹¹⁰, A. Andronic ¹⁴⁴, M. Angeletti ³³, V. Anguelov ¹⁰³, C. Anson ¹⁵, T. Antičić ¹⁰⁷, F. Antinori ⁵⁶, P. Antonioli ⁵³, R. Anwar ¹²⁵, N. Apadula ⁷⁹, L. Aphecetche ¹¹⁴, H. Appelshäuser ⁶⁸, S. Arcelli ²⁶, R. Arnaldi ⁵⁸, M. Arratia ⁷⁹, I.C. Arsene ²⁰, M. Arslandok ¹⁰³, A. Augustinus ³³, R. Averbeck ¹⁰⁶, S. Aziz ⁶¹, M.D. Azmi ¹⁶, A. Badalà ⁵⁵, Y.W. Baek ⁴⁰, S. Bagnasco ⁵⁸, X. Bai ¹⁰⁶, R. Bailhache ⁶⁸, R. Bala ¹⁰⁰, A. Baldisseri ¹³⁷, M. Ball ⁴²,

S. Balouza 104, R. Barbera 27, L. Barioglio 25, G.G. Barnaföldi 145, L.S. Barnby 93, V. Barret 134, P. Bartalini 6, K. Barth 33, E. Bartsch 68, F. Baruffaldi 28, N. Bastid 134, S. Basu 143, G. Batigne 114, B. Batyunya 75, D. Bauri 48, J.L. Bazo Alba 111, I.G. Bearden 88, C. Bedda 63, N.K. Behera 60, I. Belikov 136, A.D.C. Bell Hechavarria 144, F. Bellini 33, R. Bellwied 125, V. Belyaev 92, G. Bencedi 145, S. Beole 25, A. Bercuci 47, Y. Berdnikov 97, D. Berenyi 145, R.A. Bertens 130, D. Berzano 58, M.G. Besoiu 67, L. Betev 33, A. Bhasin 100, I.R. Bhat 100, M.A. Bhat 3, H. Bhatt 48, B. Bhattacharjee 41, A. Bianchi 25, L. Bianchi 25, N. Bianchi 51, J. Bielčíko 36, J. Bielčíková 94, A. Bilandzic 104,117, G. Biro 145, R. Biswas 3, S. Biswas 3, J.T. Blair 119, D. Blau 87, C. Blume 68, G. Boca 139, F. Bock 33,95, A. Bogdanov 92, S. Boi 23, L. Boldizsár 145, A. Bolozdynya 92, M. Bombara 37, G. Bonomi 140, H. Borel 137, A. Borissov 92,144, H. Bossi 146, E. Botta 25, L. Bratrud 68, P. Braun-Munzinger 106, M. Bregant 121, M. Broz 36, E.J. Brucken 43, E. Bruna 58, G.E. Bruno 105, M.D. Buckland 127, D. Budnikov 108, H. Buesching 68, S. Bufalino 30, O. Bugnon 114, P. Buhler 113, P. Buncic 33, Z. Buthelezi 72,131, J.B. Butt 14, J.T. Buxton 96, S.A. Bysiak 118, D. Caffarri 89, A. Caliva 106, E. Calvo Villar 111, R.S. Camacho 44, P. Camerini 24, A.A. Capon 113, F. Carnesecchi 10,26, R. Caron 137, J. Castillo Castellanos 137, A.J. Castro 130, E.A.R. Casula 54, F. Catalano 30, C. Ceballos Sanchez 52, P. Chakraborty 48, S. Chandra 141, W. Chang 6, S. Chapeland 33, M. Chartier 127, S. Chattopadhyay 141, S. Chattopadhyay 109, A. Chauvin 23, C. Cheshkov 135, B. Cheynis 135, V. Chibante Barroso 33, D.D. Chinellato 122, S. Cho 60, P. Chochula 33, T. Chowdhury 134, P. Christakoglou 89, C.H. Christensen 88, P. Christiansen 80, T. Chujo 133, C. Cicalo 54, L. Cifarelli 10,26, F. Cindolo 53, J. Cleymans 124, F. Colamaria 52, D. Coella 52, A. Collu 79, M. Colocci 26, M. Concas 88, ii, G. Conesa Balbastre 78, Z. Conesa del Valle 61, G. Contin J. Cleymans ¹²⁺, F. Colamaria ³², D. Colella ³², A. Collu ⁷⁵, M. Colocci ²⁰, M. Concas ^{36,11}, G. Conesa Balbastre ⁷⁸, Z. Conesa del Valle ⁶¹, G. Contin ^{24,127}, J.G. Contreras ³⁶, T.M. Cormier ⁹⁵, Y. Corrales Morales ²⁵, P. Cortese ³¹, M.R. Cosentino ¹²³, F. Costa ³³, S. Costanza ¹³⁹, P. Crochet ¹³⁴, E. Cuautle ⁶⁹, P. Cui ⁶, L. Cunqueiro ⁹⁵, D. Dabrowski ¹⁴², T. Dahms ^{104,117}, A. Dainese ⁵⁶, F.P.A. Damas ^{114,137}, M.C. Danisch ¹⁰³, A. Danu ⁶⁷, D. Das ¹⁰⁹, I. Das ¹⁰⁹, P. Das ⁸⁵, P. Das ³, S. Das ³, A. Dash ⁸⁵, S. Dash ⁴⁸, S. De ⁸⁵, A. De Caro ²⁹, G. de Cataldo ⁵², J. de Cuveland ³⁸, A. De Falco ²³, D. De Gruttola ¹⁰, N. De Marco ⁵⁸, S. De Pasquale ²⁹, S. Deb ⁴⁹, B. Debjani ³, H.F. Degenhardt ¹²¹, K.R. Deja ¹⁴², A. Deloff ⁸⁴, S. Delsanto ^{25,131}, D. Devetak ¹⁰⁶, P. Dhankher ⁴⁸, D. Di Bari ³², A. Di Mauro ³³, R.A. Diaz ⁸, T. Dietel ¹²⁴, P. Dillenseger ⁶⁸, Y. Ding ⁶, R. Divià ³³, D.U. Dixit ¹⁹, Ø. Djuvsland ²¹, U. Dmitrieva ⁶², A. Dobrin ^{33,67}, B. Dönigus ⁶⁸, O. Dordic ²⁰, A.K. Dubey ¹⁴¹, A. Dubla ¹⁰⁶, S. Dudi ⁹⁹, M. Dukhishyam ⁸⁵, P. Dupieux ¹³⁴, R.J. Ehlers ¹⁴⁶, V.N. Eikeland ²¹, D. Elia ⁵², H. Engel ⁷⁴, E. Epple ¹⁴⁶, B. Erazmus ¹¹⁴, F. Erhardt ⁹⁸, A. Erokhin ¹¹², M.R. Ersdal ²¹, B. Espagnon ⁶¹, G. Eulisse ³³, D. Evans ¹¹⁰, S. Evdokimov ⁹⁰, L. Fabbietti ^{104,117}, M. Faggin ²⁸, J. Faivre ⁷⁸, F. Fan ⁶, A. Fantoni ⁵¹, M. Fasel ⁹⁵, P. Fecchio ³⁰, A. Feliciello ⁵⁸, G. Feofilov ¹¹², A. Fernández Téllez ⁴⁴, A. Ferrero ¹³⁷, A. Ferretti ²⁵, A. Festanti ³³, V.J.G. Feuillard ¹⁰³, J. Figiel ¹¹⁸, S. Filchagin ¹⁰⁸, D. Finogeev ⁶², F.M. Fionda ²¹, G. Fiorenza ⁵², F. Flor ¹²⁵, S. Foertsch ⁷², P. Foka ¹⁰⁶, S. Fokin ⁸⁷, E. Fragiacomo ⁵⁹, U. Frankenfeld ¹⁰⁶, U. Fuchs ³³, C. Garabatos ¹⁰⁶, E. Garcia-Solis ¹¹, K. Garg ²⁷, C. Gargiulo ³³, A. Garibli ⁸⁶, C. Grigora ¹⁴⁴, P. Gasik ¹⁰⁴, P. Garabatos ¹⁰⁶, E. Garcia-Soli L. Gorlich 113, S. Gotovac 114, V. Grabski 114, L.K. Graczykowski 1142, K.L. Graham 116, L. Greiner 119, A. Grelli 115. C. Grigoras 115, V. Grigoriev 114, S. Grigoryan 15, C. Grigoryan 15, O.S. Groettvik 114, F. Grosa 115, F. Grosa 115, Grosse-Oetringhaus 115, R. Grosso 1106, R. Guernane 116, R. Guittiere 1114, K. Gulbrandsen 116, A. Gupta 1100, R. Gupta 1100, I.B. Guzman 116, M.K. Habib 1106, C. Hadjidakis 116, H. Hamagaki 117, G. Hamar 1145, M. Hamid 116, R. Hannigan 1119, M.R. Haque 116, A. Harlenderova 1106, J.W. Harris 1146, A. Harton 117, J.A. Hasenbichler 115, H. Hassan 115, D. Hatzifotiadou 110,53, P. Hauer 115, S. Hayashi 1132, S.T. Heckel 116, F. Hellbär 116, H. Helstrup 116, A. Herghelegiu 116, T. Herman 116, E.G. Hernandez 116, G. Herrera Corral 19, F. Herrmann 1144, K.F. Hetland 115, T.E. Hilden 116, H. Hillemanns 116, R. Hohlweger 1104, D. Horzk 116, A. Herrnung 116, B. Hosekawa 115, 1133 B. Hippolyte ¹³⁶, B. Hohlweger ¹⁰⁴, D. Horak ³⁶, A. Hornung ⁶⁸, S. Hornung ¹⁰⁶, R. Hosokawa ^{15,133}, P. Hristov³³, C. Huang⁶¹, C. Hughes¹³⁰, P. Huhn⁶⁸, T.J. Humanic⁹⁶, H. Hushnud¹⁰⁹, L.A. Husova¹⁴⁴, N. Hussain ⁴¹, S.A. Hussain ¹⁴, D. Hutter ³⁸, J.P. Iddon ³³, ¹²⁷, R. Ilkaev ¹⁰⁸, M. Inaba ¹³³, G.M. Innocenti ³³, M. Ippolitov ⁸⁷, A. Isakov ⁹⁴, M.S. Islam ¹⁰⁹, M. Ivanov ¹⁰⁶, V. Ivanov ⁹⁷, V. Izucheev ⁹⁰, B. Jacak ⁷⁹, N. Jacazio ⁵³, P.M. Jacobs ⁷⁹, S. Jadlovska ¹¹⁶, J. Jadlovsky ¹¹⁶, S. Jaelani ⁶³, C. Jahnke ¹²¹,

M.J. Jakubowska ¹⁴², M.A. Janik ¹⁴², T. Janson ⁷⁴, C. Jena ⁸⁵, M. Jercic ⁹⁸, O. Jevons ¹¹⁰, M. Jin ¹²⁵, F. Jonas ^{95,144}, P.G. Jones ¹¹⁰, J. Jung ⁶⁸, M. Jung ⁶⁸, A. Jusko ¹¹⁰, P. Kalinak ⁶⁴, A. Kalweit ³³, V. Kaplin ⁹², S. Kar ⁶, A. Karasu Uysal ⁷⁷, O. Karavichev ⁶², T. Karavicheva ⁶², P. Karczmarczyk ³³, E. Karpechev ⁶², A. Kazantsev ⁸⁷, U. Kebschull ⁷⁴, R. Keidel ⁴⁶, M. Keil ³³, B. Ketzer ⁴², Z. Khabanova ⁸⁹, A.M. Khan ⁶, S. Khan ¹⁶, S.A. Khan ¹⁴¹, A. Khanzadeev ⁹⁷, Y. Kharlov ⁹⁰, A. Khatun ¹⁶, A. Khuntia ¹¹⁸, B. Kileng ³⁵, B. Kim ⁶⁰, B. Kim ¹³³, D. Kim ¹⁴⁷, D.J. Kim ¹²⁶, E.J. Kim ⁷³, H. Kim ^{17,147}, J. Kim ¹⁴⁷, J.S. Kim ⁴⁰, J. Kim ¹⁰³, J. Kim ¹⁴⁷, J. Kim ⁷³, M. Kim ¹⁰³, S. Kim ¹⁸, T. Kim ¹⁴⁷, T. Kim ¹⁴⁷, S. Kirsch ^{38,68}, I. Kisel ³⁸, S. Kiselev ⁹¹, A. Kisiel ¹⁴², J.L. Klay ⁵, C. Klein ⁶⁸, J. Klein ⁵⁸, S. Klein ⁷⁹, C. Klein-Bösing ¹⁴⁴, M. Kleiner ⁶⁸, A. Kluge ³³, M.L. Knichel ³³, A.G. Knospe ¹²⁵, C. Kobdaj ¹¹⁵, M.K. Köhler ¹⁰³, T. Kollegger ¹⁰⁶, A. Kondratyev ⁷⁵, N. Kondratyeva ⁹², E. Kondratyuk ⁹⁰, J. Konig ⁶⁸, P.J. Konopka ³³, L. Koska ¹¹⁶, O. Kovalenko ⁸⁴, V. Kovalenko ¹¹², M. Kowalski ¹¹⁸, I. Králik ⁶⁴, A. Kravčáková ³⁷, L. Kreis ¹⁰⁶, M. Krivda ^{64,110}, F. Krizek ⁹⁴, K. Krizkova Gaidosova ³⁶, M. Krüger ⁶⁸. E. Kryshen ⁹⁷, M. Krzewicki ³⁸, A.M. Kubera ⁹⁶, V. Kučera ⁶⁰, K. Krizkova Gajdosova ³⁶, M. Krüger ⁶⁸, E. Kryshen ⁹⁷, M. Krzewicki ³⁸, A.M. Kubera ⁹⁶, V. Kučera ⁶⁰, C. Kuhn ¹³⁶, P.G. Kuijer ⁸⁹, L. Kumar ⁹⁹, S. Kumar ⁴⁸, S. Kundu ⁸⁵, P. Kurashvili ⁸⁴, A. Kurepin ⁶², K. Krizkova Gajdosova ³⁶, M. Krüger ⁶⁸, E. Kryshen ⁹⁷, M. Krzewicki ³⁸, A.M. Kubera ⁹⁶, V. Kučera ⁶⁰, C. Kuhn ¹³⁶, P.G. Kuijer ⁸⁹, L. Kumar ⁹⁹, S. Kumar ⁴⁸, S. Kundu ⁸⁵, P. Kurashvili ⁸⁴, A. Kurepin ⁶², A. B. Kurepin ⁶², A. Kuryakin ¹⁰⁸, S. Kushpil ⁹⁴, J. Kvapil ¹¹⁰, M.J. Kweon ⁶⁰, J.Y. Kwon ⁶⁰, Y. Kwon ¹⁴⁷, S.L. La Pointe ³⁸, P. La Rocca ²⁷, Y.S. Lai ⁷⁹, R. Langoy ¹²⁹, K. Lapidus ³³, A. Lardeux ²⁰, P. Larionov ⁵¹, E. Laudi ³³, R. Lavicka ³⁶, T. Lazareva ¹¹², R. Lea ²⁴, L. Leardini ¹⁰³, J. Lee ¹³³, S. Lee ¹⁴⁷, F. Lehas ⁸⁹, S. Lehner ¹¹³, J. Lehrbach ³⁸, R.C. Lemmon ⁹³, I. León Monzón ¹²⁰, E.D. Lesser ¹⁹, M. Lettrich ³³, P. Lévai ¹⁴⁵, X. Li ¹², X.L. Li ⁶, J. Lien ¹²⁹, R. Lietava ¹¹⁰, B. Lim ¹⁷, V. Lindenstruth ³⁸, S.W. Lindsay ¹²⁷, C. Lippmann ¹⁰⁶, M.A. Lisa ³⁶, V. Litichevskyi ⁴³, A. Liu ¹⁹, S. Liu ⁹⁶, W.J. Llope ¹⁴³, I.M. Lofnes ²¹, V. Loginov ⁹², C. Loizides ⁹⁵, P. Loncar ³⁴, X. Lopez ¹³⁴, E. López Torres ⁸, J.R. Luhder ¹⁴⁴, M. Lunardon ²⁸, G. Luparello ³⁹, Y. Ma ³⁹, A. Maevaskaya ⁶², M. Mager ³³, S.M. Mahmood ²⁰, T. Mahmoud ⁴², A. Maire ¹³⁶, R.D. Majka ¹⁴⁶, M. Malaev ³⁷, Q.W. Malik ²⁰, L. Malinina ^{75,iii}, D. Mal'Kevich ⁹¹, P. Malzacher ¹⁰⁶, G. Mandaglio ⁵⁵, V. Manos ⁸⁷, F. Manso ¹³⁴, V. Manzari ²⁵, Y. Mao ⁶, M. Marchisone ¹³⁵, J. Mareš ⁶⁶, G.V. Margagaliotti ²⁴, A. Margotti ⁵³, J. Margutti ⁶³, A. Marín ¹⁰⁶, C. Markert ¹¹⁹, M. Marquard ⁶⁸, N.A. Martin ¹⁰³, S. Masciocchi ¹⁰⁶, M. Masera ²⁵, A. Masoni ⁵⁴, L. Massocrier ⁶¹, E. Masson ¹¹⁴, A. Mastroserio ⁵², 138, A.M. Mathis ¹⁰⁴, 117, O. Matonoha ⁸⁰, P.F.T. Matuoka ¹²¹, A. Matyja ¹¹⁸, C. Mayer ¹¹⁸, M. Mazzilli ²⁵, M.A. Mazzoni ⁵⁷, A.F. Mechler ⁶⁸, F. Meddi ²², Y. Melikyan ⁶², ²³, A. Menchaca-Rocha ⁷¹, C. Mengke ⁶, E. Meninno ²⁹, 113, M. Meres ¹³, S. Mhlanga ¹²⁴, Y. Miake ¹³³, L. Micheletti ²⁵, D.L. Mihaylov ¹⁰⁴, K. Mikhaylov ⁷⁵, ⁹¹, A E. Perez Lezama ⁶⁸, V. Peskov ⁶⁸, Y. Pestov ⁴, V. Petráček ³⁶, M. Petrovici ⁴⁷, R.P. Pezzi ⁷⁰, S. Piano ⁵⁹, E. Perez Lezama 65, V. Peskov 65, Y. Pestov 7, V. Petracek 75, M. Petrovici 47, R.P. Pezzi 76, S. Piano 75, M. Pikna 13, P. Pillot 114, O. Pinazza 33.53, L. Pinsky 125, C. Pinto 27, S. Pisano 10.51, D. Pistone 55, M. Płoskoń 79, M. Planinic 98, F. Pliquett 68, J. Pluta 142, S. Pochybova 145, i, M.G. Poghosyan 95, B. Polichtchouk 90, N. Poljak 98, A. Pop 47, H. Poppenborg 144, S. Porteboeuf-Houssais 134, V. Pozdniakov 75, S.K. Prasad 3, R. Preghenella 53, F. Prino 58, C.A. Pruneau 143, I. Pshenichnov 62, M. Puccio 25.33, J. Putschke 143, R.E. Quishpe 125, S. Ragoni 110, S. Raha 3, S. Rajput 100, J. Rak 126, A. Rakotozafindrabe 137, L. Ramello 31, F. Rami 136, R. Raniwala 101, S. Raniwala 101, S.S. Räsänen 43, R. Rath 49, V. Ratza 42, I. Ravasenga 30.89, K.F. Read 95.130, K. Redlich 84.v, A. Rehman 21, P. Reichelt 68, F. Reidt 33, X. Ren 6, R. Renfordt 68, Z. Rescakova 37, J.-P. Revol 10, K. Reygers 103, V. Riabov 97, T. Richert 80.88, M. Richter 20,

```
P. Riedler <sup>33</sup>, W. Riegler <sup>33</sup>, F. Riggi <sup>27</sup>, C. Ristea <sup>67</sup>, S.P. Rode <sup>49</sup>, M. Rodríguez Cahuantzi <sup>44</sup>, K. Røed <sup>20</sup>,
     P. Riedler <sup>33</sup>, W. Riegler <sup>33</sup>, F. Riggi <sup>27</sup>, C. Ristea <sup>67</sup>, S.P. Rode <sup>49</sup>, M. Rodríguez Cahuantzi <sup>44</sup>, K. Røed <sup>20</sup>, R. Rogalev <sup>90</sup>, E. Rogochaya <sup>75</sup>, D. Rohr <sup>33</sup>, D. Röhrich <sup>21</sup>, P.S. Rokita <sup>142</sup>, F. Ronchetti <sup>51</sup>, E.D. Rosas <sup>69</sup>, K. Roslon <sup>142</sup>, A. Rossi <sup>28,56</sup>, A. Rotondi <sup>139</sup>, A. Roy <sup>49</sup>, P. Roy <sup>109</sup>, O.V. Rueda <sup>80</sup>, R. Rui <sup>24</sup>, B. Rumyantsev <sup>75</sup>, A. Rustamov <sup>86</sup>, E. Ryabinkin <sup>87</sup>, Y. Ryabov <sup>97</sup>, A. Rybicki <sup>118</sup>, H. Rytkonen <sup>126</sup>, O.A.M. Saarimaki <sup>43</sup>, S. Sadhu <sup>141</sup>, S. Sadovsky <sup>90</sup>, K. Šafařík <sup>36</sup>, S.K. Saha <sup>141</sup>, B. Sahoo <sup>48</sup>, P. Sahoo <sup>48,49</sup>, R. Sahoo <sup>49</sup>, S. Sahoo <sup>65</sup>, P.K. Sahu <sup>65</sup>, J. Saini <sup>141</sup>, S. Sakai <sup>133</sup>, S. Sambyal <sup>100</sup>, V. Samsonov <sup>92,97</sup>, D. Sarkar <sup>143</sup>, N. Sarkar <sup>141</sup>, P. Sarma <sup>41</sup>, V.M. Sarti <sup>104</sup>, M.H.P. Sas <sup>63</sup>, E. Scapparone <sup>53</sup>, B. Schaefer <sup>95</sup>, J. Schambach <sup>119</sup>, H.S. Scheid <sup>68</sup>, C. Schiaua <sup>47</sup>, R. Schicker <sup>103</sup>, A. Schmah <sup>103</sup>, C. Schmidt <sup>106</sup>, H.R. Schmidt <sup>102</sup>, M.O. Schmidt <sup>103</sup>, M. Schmidt <sup>102</sup>, N.V. Schmidt <sup>68,95</sup>, A.R. Schmier <sup>130</sup>, J. Schukraft <sup>88</sup>, Y. Schutz <sup>33,136</sup>, K. Schwarz <sup>106</sup>, K. Schweda <sup>106</sup>, G. Scioli <sup>26</sup>, E. Scomparin <sup>58</sup>, M. Šefčík <sup>37</sup>, J.E. Seger <sup>15</sup>, Y. Sekiguchi <sup>132</sup>, D. Sekihata <sup>132</sup>, I. Selyuzhenkov <sup>92,106</sup>, S. Senyukov <sup>136</sup>, D. Serebryakov <sup>62</sup>, E. Serradilla <sup>71</sup>, A. Sevcenco <sup>67</sup>, A. Shabanov <sup>62</sup>, A. Shabetai <sup>114</sup>, R. Shahovan <sup>33</sup>, W. Shaikh <sup>109</sup>, A. Shangaraev <sup>90</sup>, A. Sharma <sup>99</sup>, A. Sharma <sup>100</sup>.
K. Schweda 106, G. Scioli 26, E. Scomparin 58, M. Šefčík 37, J.E. Seger 15, Y. Sekiguchi 132, D. Sekihata 132, I. Selyuzhenkov 92,106, S. Senyukov 136, D. Serebryakov 62, E. Serradilla 71, A. Sevcenco 67, A. Shabanov 62, A. Shabetai 114, R. Shahoyan 33, W. Shaikh 109, A. Shangaraev 90, A. Sharma 100, H. Sharma 118, M. Sharma 100, N. Sharma 99, Al. Sheikh 141, K. Shigaki 45, M. Shimomura 82, S. Shirinkin 91, Q. Shou 39, Y. Sibiriak 87, S. Siddhanta 54, T. Siemiarczuk 84, D. Silvermyr 80, G. Simatovic 89, G. Simonetti 33,104, R. Singh 85, R. Singh 100, R. Singh 49, V.K. Singh 141, V. Singhal 141, T. Sinha 109, B. Sitar 13, M. Sitta 31, T.B. Skaali 20, M. Slupecki 126, N. Smirnov 146, R.J.M. Snellings 63, T.W. Snellman 43,126, C. Soncco 111, J. Song 60,125, A. Songmoolnak 115, F. Soramel 28, S. Sorensen 130, I. Sputowska 118, J. Stachel 103, I. Stan 67, P. Stankus 95, P.J. Steffanic 130, E. Stenlund 80, D. Stocco 114, M. Suljic 33, R. Sultanov 91, M. Šumbera 94, S. Sumowidagdo 50, S. Swain 65, A. Szabo 13, I. Szarka 13, U. Tabassam 14, G. Taillepied 134, J. Takahashi 122, G.J. Tambave 21, S. Tang 6,134, M. Tarhini 114, M.G. Tarzila 47, A. Tauro 33, G. Tejeda Muñoz 44, A. Telesca 33, C. Terrevoli 125, D. Thakur 49, S. Thakur 141, D. Thomas 119, F. Thoresen 88, R. Tieulent 135, A. Tikhonov 22, A.R. Timmins 125, A. Toia 68, N. Topilskaya 62, M. Toppi 51, F. Torales-Acosta 19, S.R. Torres 9,120, A. Trifiro 55, S. Tripathy 49, T. Tripathy 48, S. Trogolo 28, G. Trombetta 32, L. Tropp 37, V. Trubnikov 2, W.H. Trzaska 126, T.P. Trzcinski 142, B.A. Trzeciak 63, C. Lusai 23, A. Utrobicic 28, M. vala 37, N. Valle 139, S. Vallero 58, N. van der Kolk 63, L.V.R. van Doremalen 63, M. van Leeuwen 63, P. Vande Vyvre 33, D. Varga 145, C. Varga 145, M. Varga-Kofarago 145, A. Vargas 44, M. Vasileiou 83, A. Vasileve 79, O. Vázquez Doce 104,117, V. Vechernin 112, A.M. Veen 63, E. Vercellin 25, S. Vergara Limón 44, L. Vermunt 63, R. Vernet 7, R. Vértesi 145, L. Vickovic 34, E. Vilakazi 131, O. Villalobos Baillie 110, A. Villatoro Tello 
           <sup>1</sup> A.I. Alikhanyan National Science Laboratory (Yerevan Physics Institute) Foundation, Yerevan, Armenia
           <sup>2</sup> Bogolyubov Institute for Theoretical Physics, National Academy of Sciences of Ukraine, Kiev, Ukraine
```

³ Bose Institute, Department of Physics and Centre for Astroparticle Physics and Space Science (CAPSS), Kolkata, India

⁴ Budker Institute for Nuclear Physics, Novosibirsk, Russia

⁵ California Polytechnic State University, San Luis Obispo, CA, United States

⁶ Central China Normal University, Wuhan, China

⁷ Centre de Calcul de l'IN2P3, Villeurbanne, Lyon, France

⁸ Centro de Aplicaciones Tecnológicas y Desarrollo Nuclear (CEADEN), Havana, Cuba

⁹ Centro de Investigación y de Estudios Avanzados (CINVESTAV), Mexico City and Mérida, Mexico

¹⁰ Centro Fermi – Museo Storico della Fisica e Centro Studi e Ricerche "Enrico Fermi", Rome, Italy

¹¹ Chicago State University, Chicago, IL, United States

¹² China Institute of Atomic Energy, Beijing, China

¹³ Comenius University Bratislava, Faculty of Mathematics, Physics and Informatics, Bratislava, Slovakia

¹⁴ COMSATS University Islamabad, Islamabad, Pakistan

¹⁵ Creighton University, Omaha, NE, United States

¹⁶ Department of Physics, Aligarh Muslim University, Aligarh, India

- ¹⁷ Department of Physics, Pusan National University, Pusan, Republic of Korea ¹⁸ Department of Physics, Sejong University, Seoul, Republic of Korea 19 Department of Physics, University of California, Berkeley, CA, United States ²⁰ Department of Physics, University of Oslo, Oslo, Norway ²¹ Department of Physics and Technology, University of Bergen, Bergen, Norway ²² Dipartimento di Fisica dell'Università 'La Sapienza' and Sezione INFN, Rome, Italy ²³ Dipartimento di Fisica dell'Università and Sezione INFN, Cagliari, Italy ²⁴ Dipartimento di Fisica dell'Università and Sezione INFN, Trieste, Italy ²⁵ Dipartimento di Fisica dell'Università and Sezione INFN, Turin, Italy ²⁶ Dipartimento di Fisica e Astronomia dell'Università and Sezione INFN, Bologna, Italy ²⁷ Dipartimento di Fisica e Astronomia dell'Università and Sezione INFN, Catania, Italy ²⁸ Dipartimento di Fisica e Astronomia dell'Università and Sezione INFN, Padova, Italy ²⁹ Dipartimento di Fisica 'E.R. Caianiello' dell'Università and Gruppo Collegato INFN, Salerno, Italy ³⁰ Dipartimento DISAT del Politecnico and Sezione INFN, Turin, Italy ³¹ Dipartimento di Scienze e Innovazione Tecnologica dell'Università del Piemonte Orientale and INFN Sezione di Torino, Alessandria, Italy ³² Dipartimento Interateneo di Fisica 'M. Merlin' and Sezione INFN, Bari, Italy ³³ European Organization for Nuclear Research (CERN), Geneva, Switzerland ³⁴ Faculty of Electrical Engineering, Mechanical Engineering and Naval Architecture, University of Split, Split, Croatia ³⁵ Faculty of Engineering and Science, Western Norway University of Applied Sciences, Bergen, Norway ³⁶ Faculty of Nuclear Sciences and Physical Engineering, Czech Technical University in Prague, Prague, Czech Republic ³⁷ Faculty of Science, P.J. Šafárik University, Košice, Slovakia 38 Frankfurt Institute for Advanced Studies, Johann Wolfgang Goethe-Universität Frankfurt, Frankfurt, Germany ³⁹ Fudan University, Shanghai, China ⁴⁰ Gangneung-Wonju National University, Gangneung, Republic of Korea 41 Gauhati University, Department of Physics, Guwahati, India 42 Helmholtz-Institut für Strahlen- und Kernphysik, Rheinische Friedrich-Wilhelms-Universität Bonn, Bonn, Germany 43 Helsinki Institute of Physics (HIP), Helsinki, Finland ⁴⁴ High Energy Physics Group, Universidad Autónoma de Puebla, Puebla, Mexico ⁴⁵ Hiroshima University, Hiroshima, Japan ⁴⁶ Hochschule Worms, Zentrum für Technologietransfer und Telekommunikation (ZTT), Worms, Germany ⁴⁷ Horia Hulubei National Institute of Physics and Nuclear Engineering, Bucharest, Romania ⁴⁸ Indian Institute of Technology Bombay (IIT), Mumbai, India ⁴⁹ Indian Institute of Technology Indore, Indore, India ⁵⁰ Indonesian Institute of Sciences, Jakarta, Indonesia ⁵¹ INFN, Laboratori Nazionali di Frascati, Frascati, Italy ⁵² INFN, Sezione di Bari, Bari, Italy ⁵³ INFN, Sezione di Bologna, Bologna, Italy ⁵⁴ INFN, Sezione di Cagliari, Cagliari, Italy ⁵⁵ INFN, Sezione di Catania, Catania, Italy ⁵⁶ INFN, Sezione di Padova, Padova, Italy ⁵⁷ INFN, Sezione di Roma, Rome, Italy ⁵⁸ INFN, Sezione di Torino, Turin, Italy ⁵⁹ INFN, Sezione di Trieste, Trieste, Italy ⁶⁰ Inha University, Incheon, Republic of Korea 61 Institut de Physique Nucléaire d'Orsay (IPNO), Institut National de Physique Nucléaire et de Physique des Particules (IN2P3/CNRS), Université de Paris-Sud, Université Paris-Saclay, Orsay, France ⁶² Institute for Nuclear Research, Academy of Sciences, Moscow, Russia ⁶³ Institute for Subatomic Physics, Utrecht University/Nikhef, Utrecht, Netherlands ⁶⁴ Institute of Experimental Physics, Slovak Academy of Sciences, Košice, Slovakia ⁶⁵ Institute of Physics, Homi Bhabha National Institute, Bhubaneswar, India 66 Institute of Physics of the Czech Academy of Sciences, Prague, Czech Republic ⁶⁷ Institute of Space Science (ISS), Bucharest, Romania ⁶⁸ Institut für Kernphysik, Johann Wolfgang Goethe-Universität Frankfurt, Frankfurt, Germany ⁶⁹ Instituto de Ciencias Nucleares, Universidad Nacional Autónoma de México, Mexico City, Mexico ⁷⁰ Instituto de Física, Universidade Federal do Rio Grande do Sul (UFRGS), Porto Alegre, Brazil ⁷¹ Instituto de Física, Universidad Nacional Autónoma de México, Mexico City, Mexico ⁷² iThemba LABS, National Research Foundation, Somerset West, South Africa 73 Jeonbuk National University, Jeonju, Republic of Korea ⁷⁴ Johann-Wolfgang-Goethe Universität Frankfurt Institut für Informatik, Fachbereich Informatik und Mathematik, Frankfurt, Germany 75 Joint Institute for Nuclear Research (JINR), Dubna, Russia ⁷⁶ Korea Institute of Science and Technology Information, Daejeon, Republic of Korea ⁷⁷ KTO Karatay University, Konya, Turkey ⁷⁸ Laboratoire de Physique Subatomique et de Cosmologie, Université Grenoble-Alpes, CNRS-IN2P3, Grenoble, France ⁷⁹ Lawrence Berkeley National Laboratory, Berkeley, CA, United States ⁸⁰ Lund University Department of Physics, Division of Particle Physics, Lund, Sweden 81 Nagasaki Institute of Applied Science, Nagasaki, Japan ⁸² Nara Women's University (NWU), Nara, Japan ⁸³ National and Kapodistrian University of Athens, School of Science, Department of Physics, Athens, Greece
- 85 National Institute of Science Education and Research, Homi Bhabha National Institute, Jatni, India
- ⁸⁴ National Centre for Nuclear Research, Warsaw, Poland ⁸⁶ National Nuclear Research Center, Baku, Azerbaijan
- ⁸⁷ National Research Centre Kurchatov Institute, Moscow, Russia
- ⁸⁸ Niels Bohr Institute, University of Copenhagen, Copenhagen, Denmark
- ⁸⁹ Nikhef, National institute for subatomic physics, Amsterdam, Netherlands
- ⁹⁰ NRC Kurchatov Institute IHEP, Protvino, Russia
- ⁹¹ NRC "Kurchatov Institute" ITEP, Moscow, Russia
- 92 NRNU Moscow Engineering Physics Institute, Moscow, Russia
- ⁹³ Nuclear Physics Group, STFC Daresbury Laboratory, Daresbury, United Kingdom
- ⁹⁴ Nuclear Physics Institute of the Czech Academy of Sciences, Řež u Prahy, Czech Republic

- 95 Oak Ridge National Laboratory, Oak Ridge, TN, United States
- ⁹⁶ Ohio State University, Columbus, OH, United States
- 97 Petersburg Nuclear Physics Institute, Gatchina, Russia
- ⁹⁸ Physics department, Faculty of science, University of Zagreb, Zagreb, Croatia
- ⁹⁹ Physics Department, Panjab University, Chandigarh, India
- ¹⁰⁰ Physics Department, University of Jammu, Jammu, India
- ¹⁰¹ Physics Department, University of Rajasthan, Jaipur, India
- ¹⁰² Physikalisches Institut, Eberhard-Karls-Universität Tübingen, Tübingen, Germany
- Physikalisches Institut, Ruprecht-Karls-Universität Heidelberg, Heidelberg, Germany
- 104 Physik Department, Technische Universität München, Munich, Germany
- 105 Politecnico di Bari, Bari, Italy
 106 Research Division and ExtreMe Matter Institute EMMI, GSI Helmholtzzentrum für Schwerionenforschung GmbH, Darmstadt, Germany
- ¹⁰⁷ Rudjer Bošković Institute, Zagreb, Croatia
- ¹⁰⁸ Russian Federal Nuclear Center (VNIIEF), Sarov, Russia
- 109 Saha Institute of Nuclear Physics, Homi Bhabha National Institute, Kolkata, India
- 110 School of Physics and Astronomy, University of Birmingham, Birmingham, United Kingdom
- 111 Sección Física, Departamento de Ciencias, Pontificia Universidad Católica del Perú, Lima, Peru
- ¹¹² St. Petersburg State University, St. Petersburg, Russia
- ¹¹³ Stefan Meyer Institut für Subatomare Physik (SMI), Vienna, Austria
- ¹¹⁴ SUBATECH, IMT Atlantique, Université de Nantes, CNRS-IN2P3, Nantes, France
- 115 Suranaree University of Technology, Nakhon Ratchasima, Thailand
- ¹¹⁶ Technical University of Košice, Košice, Slovakia
- ¹¹⁷ Technische Universität München, Excellence Cluster 'Universe', Munich, Germany
- ¹¹⁸ The Henryk Niewodniczanski Institute of Nuclear Physics, Polish Academy of Sciences, Cracow, Poland
- 119 The University of Texas at Austin, Austin, TX, United States
- 120 Universidad Autónoma de Sinaloa, Culiacán, Mexico
- 121 Universidade de São Paulo (USP), São Paulo, Brazil
- ¹²² Universidade Estadual de Campinas (UNICAMP), Campinas, Brazil
- 123 Universidade Federal do ABC, Santo Andre, Brazil
- ¹²⁴ University of Cape Town, Cape Town, South Africa
- 125 University of Houston, Houston, TX, United States
- 126 University of Jyväskylä, Jyväskylä, Finland
- 127 University of Liverpool, Liverpool, United Kingdom
- ¹²⁸ University of Science and Techonology of China, Hefei, China
- ¹²⁹ University of South-Eastern Norway, Tonsberg, Norway
- ¹³⁰ University of Tennessee, Knoxville, TN, United States
- ¹³¹ University of the Witwatersrand, Johannesburg, South Africa
- ¹³² University of Tokyo, Tokyo, Japan
- 133 University of Tsukuba, Tsukuba, Japan
- ¹³⁴ Université Clermont Auvergne, CNRS/IN2P3, LPC, Clermont-Ferrand, France
- 135 Université de Lyon, Université Lyon 1, CNRS/IN2P3, IPN-Lyon, Villeurbanne, Lyon, France
- 136 Université de Strasbourg, CNRS, IPHC UMR 7178, F-67000 Strasbourg, France, Strasbourg, France
- 137 Université Paris-Saclay Centre d'Etudes de Saclay (CEA), IRFU, Départment de Physique Nucléaire (DPhN), Saclay, France
- ¹³⁸ Università degli Studi di Foggia, Foggia, Italy
- ¹³⁹ Università degli Studi di Pavia, Pavia, Italy
- ¹⁴⁰ Università di Brescia, Brescia, Italy
- ¹⁴¹ Variable Energy Cyclotron Centre, Homi Bhabha National Institute, Kolkata, India
- ¹⁴² Warsaw University of Technology, Warsaw, Poland
- ¹⁴³ Wayne State University, Detroit, MI, United States
- ¹⁴⁴ Westfälische Wilhelms-Universität Münster, Institut für Kernphysik, Münster, Germany
- ¹⁴⁵ Wigner Research Centre for Physics, Budapest, Hungary
- ¹⁴⁶ Yale University, New Haven, CT, United States
- ¹⁴⁷ Yonsei University, Seoul, Republic of Korea
- i Deceased.
- ii Dipartimento DET del Politecnico di Torino, Turin, Italy.
- iii M.V. Lomonosov Moscow State University, D.V. Skobeltsyn Institute of Nuclear, Physics, Moscow, Russia.
- iv Department of Applied Physics, Aligarh Muslim University, Aligarh, India.
- V Institute of Theoretical Physics, University of Wroclaw, Poland.