ELSEVIER

Contents lists available at ScienceDirect

Physics Letters B

www.elsevier.com/locate/physletb



Production of muons from heavy-flavour hadron decays at high transverse momentum in Pb-Pb collisions at $\sqrt{s_{\rm NN}} = 5.02$ and 2.76 TeV



ALICE Collaboration *

ARTICLE INFO

Article history:
Received 8 December 2020
Received in revised form 30 June 2021
Accepted 28 July 2021
Available online 2 August 2021
Editor: M. Doser

ABSTRACT

Measurements of the production of muons from heavy-flavour hadron decays in Pb-Pb collisions at $\sqrt{s_{\mathrm{NN}}}=5.02$ and 2.76 TeV using the ALICE detector at the LHC are reported. The nuclear modification factor R_{AA} at $\sqrt{s_{\mathrm{NN}}}=5.02$ TeV is measured at forward rapidity (2.5 < y < 4) as a function of transverse momentum p_{T} in central, semi-central, and peripheral collisions over a wide p_{T} interval, $3 < p_{\mathrm{T}} < 20$ GeV/c, in which muons from beauty-hadron decays are expected to take over from charm as the dominant source at high p_{T} ($p_{\mathrm{T}} > 7$ GeV/c). The R_{AA} shows an increase of the suppression of the yields of muons from heavy-flavour hadron decays with increasing centrality. A suppression by a factor of about three is observed in the 10% most central collisions. The R_{AA} at $\sqrt{s_{\mathrm{NN}}} = 5.02$ TeV is similar to that at $\sqrt{s_{\mathrm{NN}}} = 2.76$ TeV. The precise R_{AA} measurements have the potential to distinguish between model predictions implementing different mechanisms of parton energy loss in the high-density medium formed in heavy-ion collisions. They place important constraints for the understanding of the heavy-quark interaction with the hot and dense QCD medium.

© 2021 European Organization for Nuclear Research, ALICE. Published by Elsevier B.V. This is an open access article under the CC BY license (http://creativecommons.org/licenses/by/4.0/). Funded by SCOAP³.

1. Introduction

The study of ultra-relativistic heavy-ion collisions aims to investigate a state of strongly-interacting matter at high energy density and temperature. Under these extreme conditions, quantum chromodynamics (QCD) calculations on the lattice predict the formation of a quark–gluon plasma (QGP), where quarks and gluons are deconfined, and chiral symmetry is partially restored [1–4].

Heavy quarks (charm and beauty) are key probes of the QGP properties in the laboratory. They are predominantly created in hard-scattering processes at the early stage of the collision on a timescale shorter than the formation time of the QGP of $\sim 0.1-1$ fm/c [5,6]. Therefore, they experience the full evolution of the hot and dense QCD medium. During their propagation through the medium, they lose energy via radiative and collisional processes [7–12]. Quarks are expected to lose less energy than gluons due to the colour-charge dependence of the strong interaction. Furthermore, several mass-dependent effects can also influence the energy loss. Due to the dead-cone effect [8,9,13], the heavy-quark radiative energy loss is reduced compared to that of light quarks and the energy loss of beauty quarks is expected to be

$$R_{\rm AA}(p_{\rm T}, y) = \frac{1}{\langle T_{\rm AA} \rangle} \times \frac{{\rm d}^2 N_{\rm AA}/{\rm d} p_{\rm T} {\rm d} y}{{\rm d}^2 \sigma_{\rm pp}/{\rm d} p_{\rm T} {\rm d} y}. \tag{1}$$

The $\langle T_{\rm AA} \rangle$ is defined as the ratio between the average number of nucleon–nucleon collisions $\langle N_{\rm coll} \rangle$ and the inelastic nucleon–nucleon cross section [20].

Evidence of a strong suppression of open heavy-flavour yields was observed in central Au–Au and Cu–Cu collisions at $\sqrt{s_{\mathrm{NN}}} = 200$ GeV by the PHENIX and STAR collaborations at RHIC

smaller than that of charm quarks. The collisional heavy-quark energy loss is also expected to be reduced since the spatial diffusion coefficient, which controls the momentum exchange with the medium, is predicted to scale with the inverse of the quark mass [14]. In addition to the heavy-quark energy loss, modifications of the hadronisation process via fragmentation and/or recombination [15,16] and initial-state effects such as the modification of the parton distribution functions (PDF) inside the nucleus [17–19] can also change the particle yields and phase-space distributions. The medium effects can be quantified using the nuclear modification factor $R_{\rm AA}$, which is the ratio between the $p_{\rm T}$ -and y-differential particle yields in nucleus-nucleus (AA) collisions (${\rm d}^2N_{\rm AA}/{\rm d}p_{\rm T}{\rm d}y$) and the corresponding production cross section in pp collisions (${\rm d}^2\sigma_{\rm pp}/{\rm d}p_{\rm T}{\rm d}y$) scaled by the average nuclear overlap function $\langle T_{\rm AA}\rangle$:

^{*} E-mail address: alice-publications@cern.ch.

and in Pb-Pb collisions at $\sqrt{s_{\rm NN}}=2.76$ TeV by the ALICE, ATLAS, and CMS collaborations at the LHC (see [5] and references therein, and [21-24]). Recently, the ALICE and CMS collaborations reported a significant suppression of the prompt D-meson yields measured at midrapidity in the 10% most central Pb-Pb collisions at $\sqrt{s_{\text{NN}}} = 5.02 \text{ TeV}$ with respect to the scaled pp reference, reaching a factor of about 5–6 in the interval $8 < p_T < 12 \text{ GeV/}c$ [25,26]. A strong suppression of the yields of high- p_T electrons from heavy-flavour hadron decays was also observed by the ALICE collaboration at midrapidity in the 0-10% centrality class, where the measured R_{AA} is about 0.3 at $p_T \sim 7$ GeV/c [27]. The suppression is similar to that observed for prompt D mesons and leptons from heavy-flavour hadron decays at $\sqrt{s_{\rm NN}}=2.76$ TeV [21,24,28]. The nuclear modification factor of B $^\pm$ mesons, reconstructed via the exclusive decay channel $B^\pm \to J/\psi K^\pm \to \mu^+ \mu^- K^\pm$ with the CMS detector for |y| < 2.4 and $7 < p_T < 50$ GeV/c, indicates a suppression of about a factor two in Pb-Pb collisions (0-100% centrality class) at $\sqrt{s_{NN}} = 5.02$ TeV [29] compatible with that of J/ψ from b-hadron decays (non-prompt J/ψ) [30]. A similar suppression as for B^{\pm} mesons and non-prompt J/ψ is also observed for non-prompt D⁰ mesons in the kinematic region |y| < 2.4 and $2 < p_T < 100 \text{ GeV/}c$ [31]. The suppression of B mesons is weaker than that of prompt D^0 mesons at about $p_T = 10$ GeV/c, in line with the expected quark-mass ordering of energy loss.

This letter presents the first measurement of open heavyflavour production via muons from semi-leptonic decays of charm and beauty hadrons in Pb-Pb collisions at $\sqrt{s_{NN}} = 5.02$ TeV with the ALICE detector at the LHC. These measurements are carried out in the forward rapidity region (2.5 < y < 4), presently only covered by the ALICE experiment at the LHC in Pb-Pb collisions. They extend the measurement of open heavy-flavour production from mid to forward rapidities, providing a tomography of the QGP medium in broader phase space region. The analysis of muontriggered events and large branching ratios ($\sim 10\%$) allow us to perform high precision measurements of the p_T -differential R_{AA} of these muons over a broad p_T interval, extended for the first time to $p_T = 20 \text{ GeV/}c$ in central (0 - 10%), semi-central (20 - 40%), and peripheral (60 - 80%) collisions. This gives access to the investigation of medium effects in a new kinematic regime where the contribution of muons originating from beauty hadrons is dominant at high p_T ($p_T > 7$ GeV/c). New measurements in central Pb-Pb collisions at $\sqrt{s_{\rm NN}} = 2.76$ TeV, with a significantly extended $p_{\rm T}$ coverage and a higher precision compared to the previous ALICE publication [32], are reported and compared to the results at $\sqrt{s_{\rm NN}} = 5.02$ TeV. The computation of the $R_{\rm AA}$ makes use of the measured pp references published in [32,33]. Detailed comparisons with model calculations with different implementations of in-medium energy loss are discussed as well.

2. Experimental apparatus and data samples

The ALICE apparatus and its performance are described in [34, 35]. The analysis is based on the detection of muons in the forward muon spectrometer covering the pseudorapidity interval $-4 < \eta < -2.5$. Note that the muon spectrometer covers a negative η range in the ALICE reference frame and consequently a negative y range. The results are chosen to be presented with a positive y notation, due to the symmetry of the collision system. The muon spectrometer consists of a front absorber of 10 nuclear interaction lengths (λ_1) filtering hadrons, followed by five tracking stations, each composed of two planes of Cathode Pad Chambers, with the third station inside a dipole magnet with a field integral of 3 T×m. The tracking system is complemented with two trigger stations, each equipped with two planes of Resistive Plate Chambers downstream an iron wall of 7 λ_1 . Finally, a conical absorber shields the muon spectrometer against secondary particles produced by the

interaction of primary particles at large η in the beam pipe. The Silicon Pixel Detector (SPD), made of two cylindrical layers covering the pseudorapidity intervals $|\eta| < 2$ and $|\eta| < 1.4$, is employed for the reconstruction of the primary vertex. Two V0-scintillator arrays covering $2.8 < \eta < 5.1$ and $-3.7 < \eta < -1.7$ provide a minimum bias (MB) trigger defined as the coincidence of signals from the two hodoscopes. The V0 detectors are also used to classify events according to their centrality, determined from a fit of the total signal amplitude based on a two-component particle production model connected to the collision geometry using the Glauber formalism [36]. The centrality intervals are defined as percentiles of the Pb–Pb hadronic cross section. The V0 and the Zero Degree Calorimeters (ZDC), placed at ± 112.5 m from the interaction point along the beam direction, are used for the event selection.

The results presented in this letter are based on the data sample recorded with the ALICE detector during the 2015 Pb-Pb run at a centre-of-mass energy $\sqrt{s_{\rm NN}}~=~5.02$ TeV. For the comparison with measurements at lower energy, $\sqrt{s_{\text{NN}}} = 2.76$ TeV, the 2011 data sample is used in order to extend the p_T coverage with respect to the published results from the 2010 data sample [32]. The analysis of the two data samples is based on muon-triggered events requiring a MB trigger and at least one track segment in the muon trigger system with a p_T larger than a programmable threshold [34]. Data were collected with two p_T -trigger thresholds of about 1 (0.5) and 4.2 (4.2) GeV/c at $\sqrt{s_{NN}} = 5.02$ TeV $(\sqrt{s_{\rm NN}} = 2.76 \text{ TeV})$. The $p_{\rm T}$ threshold of the trigger algorithm is set such that the corresponding efficiency for muon tracks is 50%. In the following, the low- and high- p_T trigger-threshold samples are referred to as MSL and MSH, respectively. The beam-induced background is reduced offline using the VO and ZDC timing information, and electromagnetic interactions are removed by requiring a minimum energy deposited in the ZDC [37,38]. Only events with a primary vertex within ± 10 cm along the beam line are analysed. Finally, the measurements are done in the three representative centrality classes 0-10%, 20-40% and 60-80% to investigate the evolution of the R_{AA} with the collision centrality. After the event selection, the data samples correspond to integrated luminosities of about 21.9 (224.8) μ b⁻¹ and 4.0 (71.0) μ b⁻¹ for MSL- (MSH-) triggered events at $\sqrt{s_{\rm NN}}=5.02$ and 2.76 TeV, respectively. The integrated luminosity is derived from the number of muontriggered events. These muon-triggered events are normalised by a factor, inversely proportional to the probability of having a muon trigger in a MB event in a given centrality class, calculated from the relative count rate between the muon and MB triggers.

3. Analysis procedure

3.1. Measurement of muons from heavy-flavour hadron decays

Standard selection criteria are applied to the muon candidates [33]. Tracks in the muon spectrometer are reconstructed within the pseudorapidity range $-4 < \eta < -2.5$ and they are required to have a polar angle measured at the exit of the absorber in the interval $170^\circ < \theta_{\rm abs} < 178^\circ$. Furthermore, tracks are identified as muons if they match a track segment in the trigger system. Finally, the remaining beam-induced background is reduced by requiring the distance of the track to the primary vertex measured in the transverse plane (DCA, distance of closest approach) weighted with its momentum $(p),\ p \times {\rm DCA},$ to be smaller than $6 \times \sigma_{p{\rm DCA}},$ where $\sigma_{p{\rm DCA}}$ is the width of the distribution.

The nuclear modification factor R_{AA} of muons from heavy-flavour hadron decays is measured down to $p_T=3$ GeV/c and up to $p_T=20$ GeV/c in all centrality classes at $\sqrt{s_{NN}}=5.02$ TeV and in the 0–10% centrality class at $\sqrt{s_{NN}}=2.76$ TeV. The R_{AA} is computed for $p_T>3$ GeV/c in order to limit the systematic uncertainty on the subtraction of the background of muons from light-hadron

decays, which increases with decreasing $p_{\rm T}$. These measurements are performed by using MSL-triggered events up to $p_{\rm T}=7~{\rm GeV}/c$ and MSH-triggered events for $p_{\rm T}>7~{\rm GeV}/c$. In the selected $p_{\rm T}$ interval, after the selection criteria are implemented, the main background contributions to the muon yields consist of muons from primary charged-pion and kaon decays for $p_{\rm T}<6~{\rm GeV}/c$, and muons from W-boson, Z-boson, and γ^{\star} (Drell-Yan process) decays for $p_{\rm T}>13~{\rm GeV}/c$. Two additional small contributions of muons from secondary (charged) light-hadron decays in the interval $3< p_{\rm T}<5~{\rm GeV}/c$, resulting from the interaction of light hadrons with the material of the front absorber and of muons from J/ ψ decays over the entire $p_{\rm T}$ range, are also considered. Therefore, the $p_{\rm T}$ -differential $R_{\rm AA}$ of muons from heavy-flavour hadron decays in a given centrality class is expressed as

$$R_{AA}(p_{T}, y) = \frac{\left(\frac{d^{2}N^{\mu^{\pm}}}{dp_{T}dy} - \sum_{\text{non-HF} \to \mu^{\pm}} \frac{d^{2}N^{\text{non-HF} \to \mu^{\pm}}}{dp_{T}dy}\right)_{\text{Pb-Pb}}}{\langle T_{AA} \rangle \times \left(\frac{d^{2}\sigma^{c,b \to \mu^{\pm}}}{dp_{T}dy}\right)_{\text{pp}}},$$
(2)

where $\mathrm{d}^2N^{\mu^\pm}/\mathrm{d}p_{\mathrm{T}}\mathrm{d}y$ is the differential yield of inclusive muons and $\sum_{\mathrm{non-HF} \to \mu^\pm} \mathrm{d}^2N^{\mathrm{non-HF} \to \mu^\pm}/\mathrm{d}p_{\mathrm{T}}\mathrm{d}y$ refers to the differential yields of muons from various non heavy-flavour sources in Pb-Pb collisions, as indicated above Eq. (2). In the denominator, $\mathrm{d}^2\sigma^{\mathrm{c,b} \to \mu^\pm}/\mathrm{d}p_{\mathrm{T}}\mathrm{d}y$ is the pp differential production cross section of muons from heavy-flavour hadron decays at the same centre-of-mass energy and in the same kinematic region (see [32,33]) as in Pb-Pb collisions.

3.2. Pb-Pb collisions at $\sqrt{s_{NN}} = 5.02 \text{ TeV}$

3.2.1. Efficiency corrections

The inclusive muon yields in Pb-Pb collisions at $\sqrt{s_{\rm NN}}=5.02$ TeV are corrected for detector acceptance and detection efficiencies ($A \times \varepsilon$) using the procedure described in previous publications [32,33]. In peripheral collisions, $A \times \varepsilon$ amounts to about 90% with almost no $p_{\rm T}$ dependence in the region of interest for MSL-triggered events, while for MSH-triggered events the $A \times \varepsilon$ increases with $p_{\rm T}$ from 75% at $p_{\rm T}=7$ GeV/c towards a plateau at a value close to 90% for $p_{\rm T}>14$ GeV/c. The dependence of the trigger and tracking efficiency on the detector occupancy is determined by embedding simulated muons from heavy-flavour hadron decays in measured MB Pb-Pb events. A decrease in the efficiency of 6% from peripheral (60–80%) to central (0–10%) collisions, independent of $p_{\rm T}$ is observed.

3.2.2. Estimation of the muon background sources

The estimation of the contribution of muons from primary π^\pm and K^\pm decays is based on a data-tuned Monte Carlo cocktail. The procedure uses the midrapidity ($|\eta| < 0.8$) π^\pm and K^\pm spectra measured by the ALICE collaboration up to $p_T = 20$ GeV/c [39] in pp and Pb–Pb collisions at $\sqrt{s_{\rm NN}} = 5.02$ TeV. They are further extrapolated to higher $p_{\rm T}$, up to $p_{\rm T} = 40$ GeV/c, by means of a power-law fit to extend the $p_{\rm T}$ coverage to the $p_{\rm T}$ interval relevant for the estimation of the decay muons up to $p_{\rm T} = 20$ GeV/c. Then, the extrapolation to forward rapidities is performed assuming the same suppression of primary π^\pm and K^\pm yields from midrapidity up to y=4 according to

$$\left[\frac{\mathrm{d}^2 N^{\pi^{\pm}(K^{\pm})}}{\mathrm{d} p_{\mathrm{T}} \mathrm{d} y}\right]_{\mathrm{AA}} = \langle N_{\mathrm{coll}} \rangle \times \left[R_{\mathrm{AA}}^{\pi^{\pm}(K^{\pm})}\right]^{\mathrm{mid}-\mathrm{y}}$$

$$\times \left[F_{\text{extrap}}^{\pi^{\pm}(K^{\pm})}(p_{\text{T}}, y)\right]_{\text{pp}} \times \left[\frac{d^{2}N^{\pi^{\pm}(K^{\pm})}}{dp_{\text{T}}dy}\right]_{\text{pp}}^{\text{mid}-y}.$$
(3)

Equation (3) can be also expressed as

$$\left[\frac{d^{2}N^{\pi^{\pm}(K^{\pm})}}{dp_{T}dy}\right]_{AA} = \left[F_{\text{extrap}}^{\pi^{\pm}(K^{\pm})}(p_{T}, y)\right]_{pp} \times \left[\frac{d^{2}N^{\pi^{\pm}(K^{\pm})}}{dp_{T}dy}\right]_{AA}^{\text{mid}-y}, (4)$$

where $[F_{\rm extrap}^{\pi^{\pm}({
m K}^{\pm})}(p_{
m T},y)]_{
m pp}$ is the $p_{
m T}$ - and y-dependent extrapolation factor in pp collisions at $\sqrt{s} = 5.02$ TeV, discussed in [33], which is based on Monte Carlo simulations. The systematic uncertainty due to the unknown suppression at forward rapidity will be discussed below. The PYTHIA 6.4 [40] and PHOIET [41] event generators are employed for the rapidity extrapolation, while PYTHIA 8.2 simulations [42] with various colour reconnection (CR) options are performed to take into account the rapidity dependence of the p_T extrapolation and its uncertainty. The p_T and ydistributions of muons from primary π^{\pm} and K^{\pm} decays in Pb-Pb collisions are generated according to a fast detector simulation of the decay kinematics and of the effect of the front absorber [33] using as input the extrapolated π^{\pm} and K^{\pm} spectra. For each centrality class, the yields are further subtracted from the inclusive muon distribution. The total contribution of muons from primary π^{\pm} and K^{\pm} decays decreases with increasing p_T from about 21% (13%) at $p_T = 3 \text{ GeV/}c$ down to about 7% (4%) at $p_T = 20 \text{ GeV/}c$ in the 60-80% (0-10%) centrality class, with a weak p_T dependence for $p_T > 10 \text{ GeV/}c$.

The estimation of the background muons from secondary π^\pm and K^\pm decays produced in the front absorber is based on Monte Carlo simulations using the HIJING event generator [43] and the GEANT3 transport package [44]. These simulation results indicate that in the p_T interval of interest, the relative contribution of secondary muons with respect to muons from primary π^\pm and K^\pm decays is about 9%, independently of both p_T and the collision centrality. Given the estimated contamination of muons from primary π^\pm and K^\pm decays, the contribution of these secondary muons relative to the total muon yield decreases with increasing p_T from about 2% (1%) at $p_T=3$ GeV/c in the 60–80% (0–10%) centrality class to less than 1% at $p_T=5$ GeV/c for all centrality classes.

The estimation of the contribution of muons from W-boson decays and dimuons from Z-boson and γ^* decays, which is relevant in the high- p_T region, is based on the POWHEG NLO event generator [45] combined with PYTHIA 6.4.25 [40] for the parton shower, which reproduces within uncertainties the W- and Z-boson production in various LHC experiments [46–50]. These simulations include the CT10 PDF set [51] and the EPS09 NLO parameterisation [17] of the nuclear modification of the PDFs. In order to account for isospin effects, muons from W-boson decays and dimuons from Z-boson decays and γ^* decays are simulated separately in pp, np, pn, and nn collisions. A weighted sum of the production cross sections in the four systems is performed to obtain the production cross section per nucleon-nucleon collision for the Pb-Pb system. The latter is further scaled with $\langle T_{AA} \rangle$ in a given centrality class in order to estimate the corresponding relative contribution of W and Z/γ^* with respect to inclusive muons. The relative contribution of muons from W and Z/γ^* with respect to inclusive muons is negligible for $p_T < 13 \text{ GeV/}c$ and it increases with $p_{\rm T}$ and the collision centrality from about 3% (6%) at $p_T = 14 \text{ GeV}/c$ up to 18% (36%) at $p_T = 20 \text{ GeV}/c$ in the 60-80% (0-10%) centrality class.

The contribution of muons from J/ ψ decays is estimated by extrapolating the J/ ψ $p_{\rm T}$ and y spectra measured by ALICE at forward rapidity (2.5 < y < 4) in the interval of $p_{\rm T}$ < 12 GeV/c [52]. The J/ ψ $p_{\rm T}$ and rapidity spectra are extrapolated by means of a power-law and Gaussian function up to $p_{\rm T}$ = 50 GeV/c and

|y|=6.5, respectively. Then, the decay muon distributions are estimated with a fast detector simulation using the extrapolated J/ ψ distributions as inputs, similar to pp collisions [33]. In the 10% most central collisions, the relative contribution to the inclusive muon distribution varies between 0.5 and 4%, with the maximum fraction at intermediate p_T ($4 < p_T < 6 \text{ GeV/}c$).

3.2.3. Systematic uncertainties

The systematic uncertainties of the R_{AA} of muons from heavy-flavour hadron decays at $\sqrt{s_{NN}} = 5.02$ TeV are evaluated considering the following sources: uncertainties of the inclusive muon yields and background contributions in Pb–Pb collisions, the pp reference, and the normalisation in both pp and Pb–Pb collisions.

The procedure to determine the systematic uncertainty on the inclusive muon yields is similar to that described in [33] and includes the following contributions: i) the muon tracking efficiency (1.5%), ii) the muon trigger efficiency resulting from the intrinsic efficiency of the muon trigger chambers and the response of the trigger algorithm (1.4% (3%) for the MSL (MSH) data sample), and iii) the choice of the χ^2 selection used in defining the matching of tracks reconstructed in the tracking system with those in the trigger system (0.5%). These systematic uncertainties are approximately independent of centrality and p_T in the region of interest. The systematic uncertainty arising from the dependence of $A \times \varepsilon$ on the detector occupancy, obtained from a fit with a constant of the p_T -differential ratio of the efficiency in a given centrality class to that in peripheral collisions, increases up to 0.5% when going from peripheral to central collisions. Finally, the systematic uncertainty due to the tracking chamber resolution and alignment is based on a Monte Carlo simulation modelling the tracker response with a parameterisation of the tracking chamber resolution and misalignment effects, as described in [33,50]. This systematic uncertainty is negligible for $p_T < 7 \text{ GeV/}c$ and increases up to 12% in the interval $18 < p_T < 20 \text{ GeV/}c$.

The estimation of the yields of muons from primary π^{\pm} and K^{\pm} decays is subject to systematic uncertainties arising, as described in [33], from i) the uncertainties of the measured midrapidity spectra of π^{\pm} (K $^{\pm}$) and their p_{T} extrapolation, which increase from about 3% (6%) to 6% (13%), ii) the rapidity extrapolation which results in a systematic uncertainty of about 8.5% (6%) for muons from π^{\pm} (K^{\pm}) decays obtained by comparing the results with PYTHIA 6 and PHOJET generators, iii) the rapidity dependence of the p_T extrapolation with a systematic uncertainty, obtained from the PYTHIA 8 generator with different CR options, increasing up to about 4% (2%) at $p_T=20$ GeV/c for π^{\pm} (K $^{\pm}$), and iv) the simulation of hadronic interactions in the absorber which leads to a systematic uncertainty of 4% independently of the muon origin, as reported in [33]. Adding in quadrature the uncertainties coming from each source, the total systematic uncertainty ranges from about 9% (10%) to 13% (15%) as a function of the p_T of muons from primary π^{\pm} (K $^{\pm}$) decays. Finally, there is a contribution related to the assumption on the rapidity dependence of the suppression of π^{\pm} and K $^{\pm}$. Based on ATLAS measurements in Pb–Pb collisions at $\sqrt{s_{
m NN}}=2.76$ TeV, which indicate no significant η dependence of the charged-particle $R_{
m AA}$ up to $|\eta|<2$ [53], the suppression of π^\pm and K^{\pm} is considered to be independent of rapidity up to y = 4, and the $R_{\rm AA}$ of π^{\pm} and ${\rm K}^{\pm}$ is varied conservatively within $\pm 50\%$. This uncertainty is propagated to the decay muons and the difference between the upper and lower limits is further divided by $\sqrt{12}$, corresponding to the RMS of a uniform distribution. Furthermore, the effect of the transport code is conservatively evaluated by varying the estimated yield of muons from secondary π^{\pm} and K^{\pm} decays by $\pm 100\%$ and dividing also the difference between lower and upper limits by $\sqrt{12}$.

The systematic uncertainty of the extracted muon yields from W and Z/γ^{\star} decays is obtained considering the CT10 PDF un-

certainty [51] and a different nuclear modification of the PDF (EKS98 [54–56] was used as well). It amounts to 5.9% (13.2%) for muons from W (Z/γ^*) decays.

The systematic uncertainty of the estimated yields of muons from J/ ψ decays reflects the uncertainty of the measured J/ ψ spectra at forward rapidity and their extrapolation to a wider kinematic region. It varies from about 9% at $p_T=3$ GeV/c to 34% at $p_T=20$ GeV/c in central collisions.

Two sources contribute to the systematic uncertainty on the normalisation, the systematic uncertainty of $\langle T_{AA} \rangle$ values [20] and the systematic uncertainty of the normalisation factor needed to calculate the number of equivalent MB events in the muon samples. The latter is evaluated comparing the values from the nominal procedure (see section 2) with those calculated by applying the muon-trigger condition in the analysis of MB events [33].

The sources of systematic uncertainty affecting the measurement of the pp reference production cross section were evaluated in [33]. The total systematic uncertainty ranges from 2.1% to 15.1%, depending on p_T . A global pp normalisation uncertainty of 2.1%, discussed in [33], is considered as well. When computing the nuclear modification factor, the systematic uncertainty on track resolution and misalignment is considered to be partially correlated between the pp and Pb-Pb measurements because the pp data were collected just before the Pb-Pb run at $\sqrt{s_{NN}} = 5.02$ TeV and the detector conditions remained unchanged. The other sources of systematic uncertainties are treated as uncorrelated. The systematic uncertainty on the p_T -differential production cross section in pp collisions without including the correlated part of the uncertainty varies from 2.1% to 4.2%. The uncorrelated part of the uncertainty on track resolution and misalignment is due to the different shapes of the p_T distribution between pp and Pb-Pb collisions. It is estimated by comparing the results with and without correcting the residual misalignment between data and Monte Carlo when calculating the R_{AA} , as detailed in [33].

The various systematic uncertainties are propagated to the measurement of the yields or nuclear modification factors of muons from heavy-flavour hadron decays and added in quadrature, except for the systematic uncertainties on normalisation which are shown separately.

Table 1 presents a summary of the relative systematic uncertainties assigned to the $p_{\rm T}$ -differential yields of muons from heavy-flavour hadron decays in Pb–Pb collisions. The systematic uncertainty on the pp reference, needed for the computation of the $R_{\rm AA}$, is also reported.

3.3. Pb-Pb collisions at $\sqrt{s_{NN}} = 2.76 \text{ TeV}$

For a direct comparison with lower energy measurements in the same $p_{\rm T}$ interval, the Pb–Pb data sample at $\sqrt{s_{\rm NN}}=2.76$ TeV, collected in 2011, was analysed in order to significantly extend the $p_{\rm T}$ interval of the published $R_{\rm AA}$ measurements of muons from heavy-flavour hadron decays, which was limited to $4 < p_{\rm T} < 10$ GeV/c [32]. Such an improvement is possible due to the larger integrated luminosity (4 μ b $^{-1}$ and 71 μ b $^{-1}$ for MSL- and MSH-triggered collisions compared to 2.7 μ b $^{-1}$) and the use of a high- $p_{\rm T}$ muon trigger.

The strategy to extract the yields of muons from heavy-flavour hadron decays in Pb-Pb collisions at $\sqrt{s_{\rm NN}}=2.76$ TeV is similar to that just discussed for $\sqrt{s_{\rm NN}}=5.02$ TeV. Compared to the latter case, the $A\times \varepsilon$ exhibits the same trend as a function of $p_{\rm T}$, although the values are smaller due to the status of the tracking chambers (larger number of inactive channels). The factor $A\times \varepsilon$ saturates at a value close to 80% in the high- $p_{\rm T}$ region for peripheral collisions (60–80% centrality class). A decrease of the efficiency of 4% from peripheral collisions to the 10% most central collisions, due to the detector occupancy, is seen. The fractions of the vari-

Table 1Summary of the relative systematic uncertainties of the p_T -differential yields of muons from heavy-flavour hadron decays at forward rapidity (2.5 < y < 4) in Pb-Pb collisions at $\sqrt{s_{\text{NN}}} = 5.02$ TeV (second and third columns) and 2.76 TeV (fourth column). The systematic uncertainties of the pp reference are also summarised. For the p_T -dependent uncertainties, the minimum and maximum values are reported and correspond to the lowest and highest p_T interval with the exception of the background of muons from light-hadron decays and the $R_{AA}^{\pi^{\pm}(K^{\pm})}(y)$ assumption, where this is the opposite. See the text for details.

| Source | $\sqrt{s_{\rm NN}} = 5.02 \text{ TeV}$ | | $\sqrt{s_{NN}} = 2.76 \text{ TeV}$ |
|--|--|------------------------------------|--|
| | 0-10% centrality class | 60-80% centrality class | 0-10% centrality class |
| Tracking efficiency | 1.5% | 1.5% | 2.5% |
| Trigger efficiency | 1.4% (MSL), 3% (MSH) | 1.4% (MSL), 3% (MSH) | 1.4% (MSL), 2.3% (MSH) |
| Matching efficiency | 0.5% | 0.5% | 0.5% |
| A 	imes arepsilon | 0.5% | 0 | 1% |
| Resolution and alignment | 0-12% (0-4.1% on R _{AA}) | 0-12% (0-4.1% on R _{AA}) | $1\% \times p_{\rm T}$ ($p_{\rm T}$ in GeV/ c) |
| Background subtraction $\mu \leftarrow \pi$ | < 1.6% | < 2.5% | < 1.8% |
| Background subtraction $\mu \leftarrow K$ | < 1.6% | < 2.5% | < 4% |
| $R_{AA}^{\pi^{\pm}(K^{\pm})}(y)$ assumption | 1.3-4.8% | 1.5-7.8% | 1.8-5.2% |
| Background subtraction $\mu \leftarrow \sec \pi/K$ | 0-0.8% | 0-1.4% | 0-0.9% |
| Background subtraction $\mu \leftarrow W/Z/\gamma^*$ | 0-1.6% | 0-0.7% | 0-3.1% |
| Background subtraction $\mu \leftarrow J/\psi$ | <0.4% | <0.4% | <0.3% |
| Normalisation factor | 0.3% (MSL), 0.7% (MSH) | 0.3% (MSL), 0.7% (MSH) | 0.4% (MSL), 1.6% (MSH) |
| $\langle T_{AA} \rangle$ | 0.7% | 2.5% | 0.9% |
| pp reference for R_{AA} | 2.1-4.2% | 2.1-4.2% | 15–18% (3 $< p_T < 10 \text{ GeV/}c \text{ data}$) |
| | | | $30-34\%$ ($10 < p_T < 20 \text{ GeV/}c$ extrapolation) |
| pp reference (global) for R_{AA} | 2.1% | 2.1% | 1.9% |

ous background sources with respect to the inclusive muon yields at $\sqrt{s_{\rm NN}} = 2.76$ TeV are compatible with the ones measured at $\sqrt{s_{\rm NN}} = 5.02$ TeV. The fraction of muons from primary π^{\pm} and K[±] decays with respect to inclusive muons varies between about 3% and 14% in the 0-10% centrality class, the largest values being obtained at $p_T = 3$ GeV/c. On the other hand, the fraction of muons from secondary π^\pm and K^\pm decays reaches about 1% at $p_{\rm T}=3~{\rm GeV}/c$. The fraction of muons from electroweak-boson decays is significant at high p_T , where it reaches about 30% in the interval $16.5 < p_T < 20$ GeV/c for central collisions. Finally, the component of muons from J/ψ decays is small over the whole p_T interval with a maximum of 4% at intermediate p_T (~ 6 GeV/c) in central collisions. The same sources of systematic uncertainties as for the $\sqrt{s_{\rm NN}}$ = 5.02 TeV analysis are considered and same methods to estimate them are employed, except the systematic uncertainty of the tracking chamber resolution and alignment which varies linearly with p_T as $1\% \times p_T$ (p_T in GeV/c) [32]. The p_T differential cross section of muons from heavy-flavour hadron decays in pp collisions at $\sqrt{s} = 2.76$ TeV measured in the intervals 2.5 < y < 4 and $3 < p_T < 10$ GeV/c is used for the R_{AA} computation [32]. The measured production cross section is extrapolated up to $p_T = 20 \text{ GeV/}c$ using fixed-order plus next-to-leading logarithms (FONLL) calculations [57,58]. The systematic uncertainty of the p_T -differential production cross section in pp collisions at \sqrt{s} = 2.76 TeV varies within 15–18% in 3 < p_T < 10 GeV/c. At higher $p_{\rm T}$, the systematic uncertainty, which also includes the systematic uncertainty on the FONLL calculations, reaches 30-34%.

A summary of all systematic uncertainties taken into account in the measurement of the $p_{\rm T}$ -differential yields of muons from heavy-flavour hadron decays at $\sqrt{s_{\rm NN}}=2.76$ TeV is reported in Table 1, including the uncertainties of the pp reference.

4. Results and model comparisons

The $p_{\rm T}$ -differential yields of muons from heavy-flavour hadron decays normalised to the equivalent number of MB events at forward rapidity (2.5 < y < 4) in central, semi-central and peripheral Pb-Pb collisions at $\sqrt{s_{\rm NN}}=5.02$ TeV are shown in Fig. 1 (upper panel). The same observable measured in central Pb-Pb collisions at $\sqrt{s_{\rm NN}}=2.76$ TeV is displayed in the lower panel of Fig. 1. The measurements are performed over a wide $p_{\rm T}$ range from 3 to 20 GeV/c for all centrality classes.

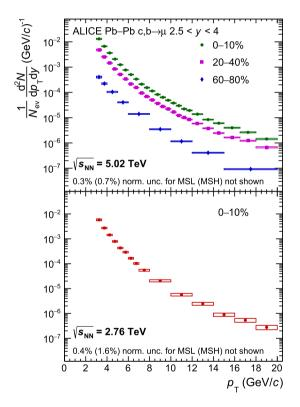


Fig. 1. The $p_{\rm T}$ -differential yields of muons from heavy-flavour hadron decays at forward rapidity (2.5 < y < 4) in central (0–10%), semi-central (20–40%), and peripheral (60–80%) Pb–Pb collisions at $\sqrt{s_{\rm NN}}=5.02$ TeV (upper panel), and in central (0–10%) Pb–Pb collisions at $\sqrt{s_{\rm NN}}=2.76$ TeV (lower panel). Statistical uncertainties (vertical bars) and systematic uncertainties (open boxes) are shown. The additional systematic uncertainty on normalisation in Pb–Pb collisions at $\sqrt{s_{\rm NN}}=5.02$ (2.76) TeV for MSL- and MSH-triggered events, respectively, is not included in the uncertainty boxes (see Table 1).

The $p_{\rm T}$ -differential $R_{\rm AA}$ of muons from heavy-flavour hadron decays at forward rapidity (2.5 < y < 4) in Pb-Pb collisions at $\sqrt{s_{\rm NN}}=5.02$ TeV is presented in Fig. 2 for the same centrality classes as in Fig. 1. An increasing reduction of the yield of muons from heavy-flavour hadron decays with increasing centrality with respect to the pp reference scaled by the average nuclear overlap function is clearly seen. The suppression is largest at in-

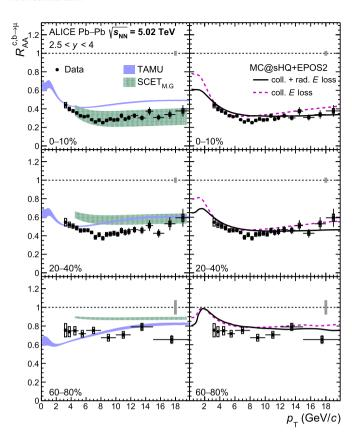


Fig. 2. The $p_{\rm T}$ -differential nuclear modification factor $R_{\rm AA}$ of muons from heavy-flavour hadron decays at forward rapidity (2.5 < y < 4) in central (0–10%, top), semi-central (20–40%, middle), and peripheral (60–80%, bottom) Pb–Pb collisions at $\sqrt{s_{\rm NN}}=5.02$ TeV (symbols). Statistical (vertical bars) and systematic uncertainties (open boxes) are shown. The filled boxes centered at $R_{\rm AA}=1$ represent the normalisation uncertainty of pp and Pb–Pb measurements. Horizontal bars reflect the bin widths and the values are shown at the centre of the bin. Left: the measured $R_{\rm AA}$ is compared with the TAMU and SCET models [59,60] displayed with their uncertainty bands. Right: the measured $R_{\rm AA}$ is compared with MC@sHQ+EPOS2 model calculations with pure collisional energy loss (dashed lines) and a combination of collisional and radiative energy loss (full lines) [61,62].

termediate $p_{\rm T}$, in the interval from about 6 to 10 GeV/c, and reaches a factor of about three in the 10% most central collisions. Such behaviour is more pronounced in central and semi-central collisions, while moving towards peripheral collisions, the suppression presents no significant $p_{\rm T}$ dependence. In minimum bias p–Pb collisions at $\sqrt{s_{\rm NN}}=5.02$ TeV, where the formation of an extended QGP is not expected, the nuclear modification factor $R_{\rm pPb}$ of muons from heavy-flavour hadron decays is consistent with unity at $p_{\rm T}>6$ GeV/c [63]. The latter measurement confirms that the strong suppression observed in Pb–Pb collisions results from final-state interactions of charm and beauty quarks with the QGP. The evolution of $R_{\rm AA}$ as a function of centrality is compatible with the dependence of the heavy-quark energy loss on the medium density and the average path length in the medium, both of which are larger in central than in peripheral collisions.

The measured $R_{\rm AA}$ is compared with various model predictions such as TAMU [59] and SCET [60] (Fig. 2, left), and MC@sHQ+EPOS2 [61,62] (Fig. 2, right). In the TAMU model, the interactions are described by elastic collisions only. The perturbative QCD (pQCD)-based SCET model implements medium-induced gluon radiation via modified splitting functions with finite quark masses. These SCET calculations depend on the coupling constant g which describes the coupling strength between hard partons and the QGP medium. Its value is g=1.9-2. In the MC@sHQ+EPOS2 model, two different options are considered, energy loss from

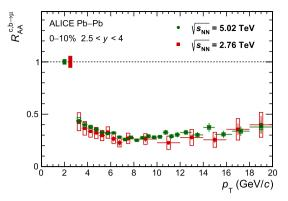


Fig. 3. Comparison of the $p_{\rm T}$ -differential nuclear modification factor of muons from heavy-flavour hadron decays at forward rapidity (2.5 < y < 4) in central Pb-Pb collisions at $\sqrt{s_{\rm NN}}=5.02$ TeV (green symbols) and $\sqrt{s_{\rm NN}}=2.76$ TeV (red symbols). Statistical (vertical bars) and systematic uncertainties (open boxes) are shown. The filled boxes centered at $R_{\rm AA}=1$ are the normalisation uncertainties. Horizontal bars represent the bin widths.

medium-induced gluon radiation and collisional (elastic) processes or only collisional energy loss. In the scenario with pure collisional energy loss, the scattering rates are scaled by a global factor K larger than unity (K = 1.5) in order to reproduce the R_{AA} and elliptic flow of open heavy-flavour hadrons measured at midrapidity at the LHC [61]. With a combination of collisional and radiative energy loss, the scaling factor is K = 0.8. All these models also consider a nuclear modification of the PDF (EPS09) [17]. Note that in the MC@sHO+EPOS2 model shadowing is not considered for beauty-quark production. In addition to independent fragmentation, a contribution of hadronisation via quark recombination is included in all models with the exception of SCET. The SCET model is based on pQCD calculations of high- p_T parton energy loss and provides a fair description of the data in central collisions, but it deviates from the data in non-central collisions. The TAMU calculations, which do not include radiative energy loss processes, underestimate the suppression at $p_T > 6$ GeV/c in central and semi-central collisions, in particular. Both versions of the MC@sHQ+EPOS2 model, without and with radiative energy loss, describe the measurement within uncertainties for all centrality classes over the entire p_T interval.

The results obtained at forward rapidity for muons from heavy-flavour hadron decays at $\sqrt{s_{\rm NN}}=5.02$ TeV complement those obtained at midrapidity for the electrons from heavy-flavour hadron decays [27] by the ALICE collaboration as well as the prompt D-meson [25,26] and beauty measurements via B[±] mesons [31], non-prompt D⁰ [31] and J/ ψ [30] by the ALICE and CMS collaborations. The measured $R_{\rm AA}$ of muons from heavy-flavour hadron decays for $p_{\rm T}>8$ GeV/c is compatible with that obtained for beauty (D⁰ and J/ ψ from beauty hadrons, B[±]) for $p_{\rm T}^{\rm hadron}>10$ GeV/c [30,31] within uncertainties, although in a different kinematic region (different $p_{\rm T}$ and y intervals).

A comparison of the $R_{\rm AA}$ of muons from heavy-flavour hadron decays in the 10% most central Pb-Pb collisions at $\sqrt{s_{\rm NN}}=2.76$ and 5.02 TeV is presented in Fig. 3. The comparison illustrates the improvement of the precision of the measurement at $\sqrt{s_{\rm NN}}=5.02$ TeV with respect to that at $\sqrt{s_{\rm NN}}=2.76$ TeV. The total systematic uncertainty on the $R_{\rm AA}$ at $\sqrt{s_{\rm NN}}=5.02$ TeV is reduced by a factor of about 3 to 6, depending on $p_{\rm T}$, compared to the same measurement at $\sqrt{s_{\rm NN}}=2.76$ TeV using the 2011 data sample. The reasons for such an improvement are twofold. The detector conditions were more stable during the $\sqrt{s_{\rm NN}}=5.02$ TeV than the $\sqrt{s_{\rm NN}}=2.76$ TeV data taking campaign and therefore better described in the simulations. Moreover, as the pp data at $\sqrt{s}=5.02$ TeV were collected just a few days before the Pb-Pb run at $\sqrt{s_{\rm NN}}=5.02$ TeV, the detector conditions

were comparable and the systematic uncertainty on alignment and resolution between the two systems partially cancel when computing R_{AA} , as discussed in section 3. The present measurement at $\sqrt{s_{NN}}$ = 2.76 TeV is in agreement with the published results obtained at the same centre-of-mass energy in a smaller $p_{\rm T}$ interval (4 < $p_{\rm T}$ < 10 GeV/c) with larger uncertainties [32]. The precision is increased by a factor 1.1-1.6, mainly due to a better understanding of the detector response and a new datadriven strategy for the estimation of the contribution of muons from primary light-hadron decays. The comparison between the results obtained at the two centre-of-mass energies indicates that the suppression of heavy quarks at $\sqrt{s_{\text{NN}}} = 5.02 \text{ TeV}$ is similar to that at $\sqrt{s_{NN}} = 2.76$ TeV, as already observed in the midrapidity region for electrons from heavy-flavour hadron decays [22,27] and prompt D mesons [25]. This similarity between the R_{AA} measurements at the two energies may result from the interplay of the following two effects as discussed in [64]: a flattening of the p_T spectra of charm and beauty quarks with increasing collision energy, and a medium temperature estimated to be higher by about 7% at $\sqrt{s_{\rm NN}} = 5.02$ TeV than at 2.76 TeV. The former would decrease the heavy-quark suppression (increase the R_{AA}) by about 5% if the medium temperature remains unchanged, while the latter would increase the suppression (decrease the R_{AA}) by about 10% (5%) for charm (beauty) quarks.

The measured R_{AA} at $\sqrt{s_{NN}} = 2.76$ TeV is compatible with that measured for muons from heavy-flavour hadron decays in $|\eta|$ < 1 with the ATLAS detector [21] and for electrons from heavyflavour hadron decays in the interval |y| < 0.6 - 0.8 by the AL-ICE collaboration [24]. The same behaviour is also observed at $\sqrt{s_{\text{NN}}}$ = 5.02 TeV when comparing the R_{AA} of muons from heavy-flavour hadron decays with that measured at midrapidity for electrons from heavy-flavour hadron decays [27]. This confirms that heavy quarks suffer a strong in-medium energy loss over a wide rapidity interval. The similarity of the suppression in the two rapidity regions does not imply that heavy quarks lose similar energy. The observed trend may also result from the interplay of several effects such as the shape of initial heavy-quark p_T spectra and the path-length dependence of the heavy-quark energy loss, as discussed in [65]. Indeed, the properties of the QGP medium differ between mid and forward rapidity. The measured chargedparticle multiplicity densities are smaller at forward rapidity than at midrapidity [66]. The created medium is also smaller and consequently the travelled path length is shorter at forward rapidity.

The p_T distributions of muons from heavy-flavour hadron decays are sensitive to energy loss of both charm and beauty quarks. Due to the decay kinematics and the charm- and beauty-quark p_T differential production cross sections, one expects that for $p_T \lesssim$ 5 GeV/c the distributions are predominantly sensitive to the charm in-medium energy loss. FONLL calculations [57,58] predict that in pp collisions at $\sqrt{s} = 5.02$ TeV more than 70% of muons from heavy-flavour hadron decays originate from beauty quarks in the high- p_T region ($p_T > 10 \text{ GeV/}c$) and this contribution reaches 75% in the interval $18 < p_T < 20$ GeV/c. Therefore, the strong suppression of muons from heavy-flavour hadron decays in the high-p_T region is expected to be dominated by the in-medium energy loss of beauty quarks. In order to further interpret the results, Fig. 4 shows a comparison with MC@sHQ+EPOS2 predictions for muons from charm- and beauty-hadron decays, separately, and for muons from the combination of the two, in central (0-10%) Pb-Pb collisions at $\sqrt{s_{\rm NN}} = 5.02$ TeV (top) and 2.76 TeV (bottom). The predictions considering the combination of elastic and radiative energy loss and pure elastic energy loss are shown in the left and right panels, respectively. Both versions of the MC@sHQ+EPOS2 model provide a fair description of the measured R_{AA} of muons from heavy-flavour hadron decays in central Pb-Pb collisions at $\sqrt{s_{\text{NN}}}$ = 5.02 TeV within uncertainties. A similar agreement be-

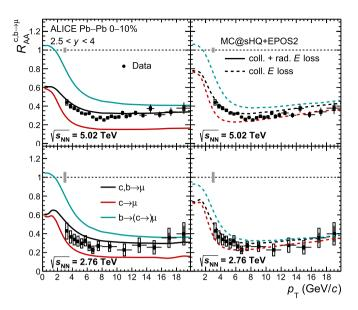


Fig. 4. Comparison of the p_T -differential nuclear modification factors R_{AA} of muons from heavy-flavour hadron decays at forward rapidity (2.5 < y < 4) in central Pb-Pb collisions at $\sqrt{s_{\rm NN}} = 5.02$ TeV (top) and $\sqrt{s_{\rm NN}} = 2.76$ TeV (bottom) with MC@sHQ+EPOS2 calculations [61,62] with different scenarios considering either a combination of collisional and radiative energy loss (left) or a pure collisional energy loss (right). The predictions are shown for muons from heavy-flavour hadron decays, muons from only charm-hadron decays and muons from only beauty-hadron decays.

tween data and MC@sHQ+EPOS2 is achieved at $\sqrt{s_{NN}} = 2.76 \text{ TeV}$ although the model tends to slightly overestimate the measured R_{AA} at low/intermediate p_T . The measured R_{AA} at large p_T is closer to the model calculations for muons from beauty-hadron decays than for muons from charm-hadron decays when considering both elastic and radiative energy loss. For the scenario involving only collisional energy loss, the predicted difference between the suppression of muons from charm and beauty-hadron decays is less pronounced. The predicted ratio of the p_T -differential R_{AA} of muons from beauty-hadron decays to that of muons from charmhadron decays for $p_T > 10 \text{ GeV/}c$ is in the range 1.2–1.4 for the scenario involving only collisional energy loss and in the range 2.5-2.8 when considering both elastic and radiative energy loss, depending on p_T and centre-of-mass energy. It is worth mentioning that the MC@sHQ+EPOS2 model is characterised by a large running coupling constant α_s and a reduced Debye mass in the elastic heavy-quark scattering generating the radiation [67]. As a consequence, the radiative energy loss neglects finite path-length effects due to the gluon formation outside the QGP and is overestimated at high p_T . Such an effect is expected to be more pronounced for charm quarks than for beauty quarks due to the dead-cone effect [8].

5. Conclusions

In summary, the $p_{\rm T}$ -differential normalised yield and the nuclear modification factor $R_{\rm AA}$ of muons from semi-leptonic decays of charm and beauty hadrons was measured at forward rapidity (2.5 < y < 4) for the first time over the wide $p_{\rm T}$ interval $3 < p_{\rm T} < 20$ GeV/c in central, semi-central, and peripheral Pb-Pb collisions at $\sqrt{s_{\rm NN}} = 5.02$ TeV, and in central Pb-Pb collisions at $\sqrt{s_{\rm NN}} = 2.76$ TeV with reduced systematic uncertainties compared to previous measurements.

The measured $R_{\rm AA}$ shows a clear evidence of a strong suppression, up to a factor of three in the 10% most central collisions with respect to the binary-scaled pp reference, for both collision energies. This suppression pattern is compatible with a

large heavy-quark in-medium energy loss. The strong suppression which persists in the high- $p_{\rm T}$ region, up to $p_{\rm T}=20$ GeV/c, indicates that beauty quarks lose a significant fraction of their energy in the medium. The suppression becomes weaker from central to peripheral collisions. The evolution of $R_{\rm AA}$ with the collision centrality reflects the dependence of energy loss on the path length in the QGP and the QGP energy density.

The R_{AA} measurements have the potential to discriminate between different model calculations. The R_{AA} is in fair agreement with transport model calculations that consider both collisional and radiative energy loss. The MC@sHQ+EPOS2 transport model including a hydrodynamic description of the medium, coupled with different implementations of the in-medium parton energy loss, describes the measured R_{AA} well over the whole p_T interval in central, semi-central, and peripheral collisions within uncertainties. This comparison brings new constraints on the relative in-medium energy loss of charm and beauty quarks.

The suppression is compatible with that measured at central rapidity for electrons from heavy-flavour hadron decays. These new precise $R_{\rm AA}$ measurements carried out over a wide $p_{\rm T}$ interval at forward rapidity in Pb-Pb collisions at $\sqrt{s_{\rm NN}}=5.02$ TeV with smaller uncertainties with respect to same measurements at $\sqrt{s_{\rm NN}}=2.76$ TeV, currently only accessible by ALICE in central collisions, bring significant constraints on the modelling of the longitudinal dependence of the open heavy-flavour $R_{\rm AA}$. Therefore, the obtained results provide further insight on the in-medium parton energy loss mechanisms and, ultimately, will help determining the transport properties of the hot and dense deconfined QCD medium in the full phase space.

Declaration of competing interest

The authors declare that they have no known competing financial interests or personal relationships that could have appeared to influence the work reported in this paper.

Acknowledgements

The ALICE Collaboration would like to thank all its engineers and technicians for their invaluable contributions to the construction of the experiment and the CERN accelerator teams for the outstanding performance of the LHC complex. The ALICE Collaboration gratefully acknowledges the resources and support provided by all Grid centres and the Worldwide LHC Computing Grid (WLCG) collaboration. The ALICE Collaboration acknowledges the following funding agencies for their support in building and running the ALICE detector: A. I. Alikhanyan National Science Laboratory (Yerevan Physics Institute) Foundation (ANSL), State Committee of Science and World Federation of Scientists (WFS), Armenia; Austrian Academy of Sciences, Austrian Science Fund (FWF): [M 2467-N36] and Nationalstiftung für Forschung, Technologie und Entwicklung, Austria; Ministry of Communications and High Technologies, National Nuclear Research Center, Azerbaijan; Conselho Nacional de Desenvolvimento Científico e Tecnológico (CNPq), Financiadora de Estudos e Projetos (Finep), Fundação de Amparo à Pesquisa do Estado de São Paulo (FAPESP) and Universidade Federal do Rio Grande do Sul (UFRGS), Brazil; Ministry of Education of China (MOEC), Ministry of Science & Technology of China (MSTC) and National Natural Science Foundation of China (NSFC), China; Ministry of Science and Education and Croatian Science Foundation, Croatia: Centro de Aplicaciones Tecnológicas y Desarrollo Nuclear (CEADEN), Cubaenergía, Cuba: Ministry of Education. Youth and Sports of the Czech Republic, Czech Republic: The Danish Council for Independent Research | Natural Sciences, the Villum Fonden and Danish National Research Foundation (DNRF),

Denmark; Helsinki Institute of Physics (HIP), Finland; Commissariat à l'Énergie Atomique (CEA) and Institut National de Physique Nucléaire et de Physique des Particules (IN2P3) and Centre National de la Recherche Scientifique (CNRS), France; Bundesministerium für Bildung und Forschung (BMBF) and GSI Helmholtzzentrum für Schwerionenforschung GmbH. Germany: General Secretariat for Research and Technology, Ministry of Education, Research and Religions, Greece: National Research, Development and Innovation Office, Hungary: Department of Atomic Energy, Government of India (DAE), Department of Science and Technology, Government of India (DST), University Grants Commission, Government of India (UGC) and Council of Scientific and Industrial Research (CSIR), India; Indonesian Institute of Sciences, Indonesia; Istituto Nazionale di Fisica Nucleare (INFN). Italy: Institute for Innovative Science and Technology, Nagasaki Institute of Applied Science (IIST), Japanese Ministry of Education, Culture, Sports, Science and Technology (MEXT) and Japan Society for the Promotion of Science (JSPS) KAKENHI, Japan; Consejo Nacional de Ciencia (CONACYT) y Tecnología, through Fondo de Cooperación Internacional en Ciencia y Tecnología (FONCICYT) and Dirección General de Asuntos del Personal Academico (DGAPA), Mexico; Nederlandse Organisatie voor Wetenschappelijk Onderzoek (NWO), Netherlands; The Research Council of Norway, Norway; Commission on Science and Technology for Sustainable Development in the South (COMSATS). Pakistan: Pontificia Universidad Católica del Perú, Peru: Ministry of Science and Higher Education, National Science Centre and WUT ID-UB, Poland; Korea Institute of Science and Technology Information and National Research Foundation of Korea (NRF), Republic of Korea; Ministry of Education and Scientific Research, Institute of Atomic Physics and Ministry of Research and Innovation and Institute of Atomic Physics, Romania; Joint Institute for Nuclear Research (JINR), Ministry of Education and Science of the Russian Federation, National Research Centre Kurchatov Institute, Russian Science Foundation and Russian Foundation for Basic Research. Russia; Ministry of Education, Science, Research and Sport of the Slovak Republic, Slovakia; National Research Foundation of South Africa, South Africa; Swedish Research Council (VR) and Knut & Alice Wallenberg Foundation (KAW), Sweden; European Organization for Nuclear Research, Switzerland; Suranaree University of Technology (SUT), National Science and Technology Development Agency (NSDTA) and Office of the Higher Education Commission under NRU project of Thailand, Thailand: Turkish Atomic Energy Agency (TAEK), Turkey; National Academy of Sciences of Ukraine, Ukraine; Science and Technology Facilities Council (STFC), United Kingdom; National Science Foundation of the United States of America (NSF) and United States Department of Energy, Office of Nuclear Physics (DOE NP), United States of America.

References

- [1] Wuppertal-Budapest Collaboration, S. Borsanyi, Z. Fodor, C. Hoelbling, S.D. Katz, S. Krieg, C. Ratti, K.K. Szabo, Is there still any T_c mystery in lattice QCD? Results with physical masses in the continuum limit III, J. High Energy Phys. 09 (2010) 073, arXiv:1005.3508 [hep-lat].
- [2] A. Bazavov, et al., Chiral and deconfinement aspects of the QCD transition, Phys. Rev. D 85 (2012) 054503, arXiv:1111.1710 [hep-lat].
- [3] S. Borsanyi, Z. Fodor, C. Hoelbling, S.D. Katz, S. Krieg, K.K. Szabo, Full result for the QCD equation of state with 2+1 flavors, Phys. Lett. B 730 (2014) 99–104, arXiv:1309.5258 [hep-lat].
- [4] HotQCD Collaboration, A. Bazavov, et al., Chiral crossover in QCD at zero and non-zero chemical potentials, Phys. Lett. B 795 (2019) 15–21, arXiv:1812.08235 [hep-lat].
- [5] A. Andronic, et al., Heavy-flavour and quarkonium production in the LHC era: from proton-proton to heavy-ion collisions, Eur. Phys. J. C 76 (3) (2016) 107, arXiv:1506.03981 [nucl-ex].
- [6] F.-M. Liu, S.-X. Liu, Quark-gluon plasma formation time and direct photons from heavy ion collisions, Phys. Rev. C 89 (3) (2014) 034906, arXiv:1212.6587 [nucl-th].

[7] R. Baier, Y.L. Dokshitzer, A.H. Mueller, S. Peigne, D. Schiff, Radiative energy loss and p_T broadening of high-energy partons in nuclei, Nucl. Phys. B 484 (1997) 265–282, arXiv:hep-ph/9608322 [hep-ph].

- [8] Y.L. Dokshitzer, D.E. Kharzeev, Heavy quark colorimetry of QCD matter, Phys. Lett. B 519 (2001) 199–206. arXiv:hep-ph/0106202 [hep-ph].
- [9] M. Djordjevic, M. Gyulassy, Heavy quark radiative energy loss in QCD matter, Nucl. Phys. A 733 (2004) 265–298, arXiv:nucl-th/0310076 [nucl-th].
- [10] B.-W. Zhang, E. Wang, X.-N. Wang, Heavy quark energy loss in a nuclear medium, Phys. Rev. Lett. 93 (2004) 072301, arXiv:nucl-th/0309040.
- [11] S. Wicks, W. Horowitz, M. Djordjevic, M. Gyulassy, Heavy quark jet quenching with collisional plus radiative energy loss and path length fluctuations, Nucl. Phys. A 783 (2007) 493–496, arXiv:nucl-th/0701063 [nucl-th].
- [12] P.B. Gossiaux, J. Aichelin, T. Gousset, V. Guiho, Competition of heavy quark radiative and collisional energy loss in deconfined matter, J. Phys. G 37 (2010) 094019, arXiv:1001.4166 [hep-ph].
- [13] N. Armesto, C.A. Salgado, U.A. Wiedemann, Medium induced gluon radiation off massive quarks fills the dead cone, Phys. Rev. D 69 (2004) 114003, arXiv: hep-ph/0312106 [hep-ph].
- [14] H. van Hees, V. Greco, R. Rapp, Heavy-quark probes of the quark-gluon plasma and interpretation of recent data taken at the BNL relativistic heavy ion collider, Phys. Rev. C 73 (2006) 034913, arXiv:nucl-th/0508055 [nucl-th].
- [15] V. Greco, C.M. Ko, R. Rapp, Quark coalescence for charmed mesons in ultrarelativistic heavy ion collisions, Phys. Lett. B 595 (2004) 202–208, arXiv: nucl-th/0312100 [nucl-th].
- [16] A. Andronic, P. Braun-Munzinger, K. Redlich, J. Stachel, Statistical hadronization of charm in heavy ion collisions at SPS, RHIC and LHC, Phys. Lett. B 571 (2003) 36–44, arXiv:nucl-th/0303036 [nucl-th].
- [17] K.J. Eskola, H. Paukkunen, C.A. Salgado, EPS09: a new generation of NLO and LO nuclear parton distribution functions, J. High Energy Phys. 04 (2009) 065, arXiv:0902.4154 [hep-ph].
- [18] B.Z. Kopeliovich, J. Nemchik, A. Schafer, A.V. Tarasov, Cronin effect in hadron production off nuclei, Phys. Rev. Lett. 88 (2002) 232303, arXiv:hep-ph/0201010
- [19] I. Vitev, Non-Abelian energy loss in cold nuclear matter, Phys. Rev. C 75 (2007) 064906, arXiv:hep-ph/0703002 [hep-ph].
- [20] ALICE Collaboration, Centrality determination in heavy ion collisions, ALICE-PUBLIC-2018-011, http://cds.cern.ch/record/2636623, 2018.
- [21] ATLAS Collaboration, M. Aaboud, et al., Measurement of the suppression and azimuthal anisotropy of muons from heavy-flavor decays in Pb+Pb collisions at $\sqrt{s_{\mathrm{NN}}} = 2.76$ TeV with the ATLAS detector, Phys. Rev. C 98 (4) (2018) 044905, arXiv:1805.05220 [nucl-ex].
- [22] ALICE Collaboration, S. Acharya, et al., Measurements of low- p_T electrons from semileptonic heavy-flavour hadron decays at mid-rapidity in pp and Pb-Pb collisions at $\sqrt{s_{NN}} = 2.76$ TeV, J. High Energy Phys. 10 (2018) 061, arXiv: 1805.04379 [nucl-ex].
- [23] STAR Collaboration, J. Adam, et al., Centrality and transverse momentum dependence of D⁰-meson production at mid-rapidity in Au+Au collisions at $\sqrt{s_{\rm NN}}=200$ GeV, Phys. Rev. C 99 (3) (2019) 034908, arXiv:1812.10224 [nuclex].
- [24] ALICE Collaboration, J. Adam, et al., Measurement of the production of high- $p_{\rm T}$ electrons from heavy-flavour hadron decays in Pb-Pb collisions at $\sqrt{s_{\rm NN}} = 2.76$ TeV, Phys. Lett. B 771 (2017) 467–481, arXiv:1609.07104 [nucl-ex].
- [25] ALICE Collaboration, S. Acharya, et al., Measurement of D⁰, D⁺, D*+ and D_s⁺ production in Pb-Pb collisions at $\sqrt{s_{\rm NN}} = 5.02$ TeV, J. High Energy Phys. 10 (2018) 174, arXiv:1804.09083 [nucl-ex].
- [26] CMS Collaboration, A.M. Sirunyan, et al., Nuclear modification factor of D⁰ mesons in Pb–Pb collisions at $\sqrt{s_{\rm NN}}=5.02$ TeV, Phys. Lett. B 782 (2018) 474–496, arXiv:1708.04962 [nucl-ex].
- [27] ALICE Collaboration, S. Acharya, et al., Measurement of electrons from semileptonic heavy-flavour hadron decays at midrapidity in pp and Pb-Pb collisions at $\sqrt{s_{\mathrm{NN}}} = 5.02$ TeV, Phys. Lett. B 804 (2020) 135377, arXiv:1910.09110 [nucl-ex].
- [28] ALICE Collaboration, J. Adam, et al., Transverse momentum dependence of D-meson production in Pb-Pb collisions at $\sqrt{s_{NN}} = 2.76$ TeV, J. High Energy Phys. 03 (2016) 081, arXiv:1509.06888 [nucl-ex].
- [29] CMS Collaboration, A.M. Sirunyan, et al., Measurement of the B $^{\pm}$ meson nuclear modification factor in Pb–Pb collisions at $\sqrt{s_{\rm NN}}=5.02$ TeV, Phys. Rev. Lett. 119 (15) (2017) 152301, arXiv:1705.04727 [hep-ex].
- [30] CMS Collaboration, A.M. Sirunyan, et al., Measurement of prompt and non-prompt charmonium suppression in Pb-Pb collisions at 5.02 TeV, Eur. Phys. J. C 78 (6) (2018) 509, arXiv:1712.08959 [nucl-ex].
- [31] CMS Collaboration, A.M. Sirunyan, et al., Studies of beauty suppression via non-prompt D^0 mesons in Pb-Pb collisions at $\sqrt{s_{\rm NN}}=5.02$ TeV, Phys. Rev. Lett. 123 (2) (2019) 022001, arXiv:1810.11102 [hep-ex].
- [32] ALICE Collaboration, B. Abelev, et al., Production of muons from heavy flavour decays at forward rapidity in pp and Pb–Pb collisions at $\sqrt{s_{NN}}$ = 2.76 TeV, Phys. Rev. Lett. 109 (2012) 112301, arXiv:1205.6443 [hep-ex].
- [33] ALICE Collaboration, S. Acharya, et al., Production of muons from heavy-flavour hadron decays in pp collisions at \sqrt{s} = 5.02 TeV, J. High Energy Phys. 09 (2019) 008, arXiv:1905.07207 [nucl-ex].
- [34] ALICE Collaboration, K. Aamodt, et al., The ALICE experiment at the CERN LHC, J. Instrum. 3 (2008) S08002.

[35] ALICE Collaboration, B.B. Abelev, et al., Performance of the ALICE experiment at the CERN LHC, Int. J. Mod. Phys. A 29 (2014) 1430044, arXiv:1402.4476 [nuclex]

- [36] ALICE Collaboration, J. Adam, et al., Centrality dependence of the charged-particle multiplicity density at midrapidity in Pb-Pb collisions at $\sqrt{s_{\rm NN}}$ = 5.02 TeV, Phys. Rev. Lett. 116 (22) (2016) 222302, arXiv:1512.06104 [nucl-ex].
- [37] ALICE Collaboration, B. Abelev, et al., Measurement of the cross section for electromagnetic dissociation with neutron emission in Pb-Pb collisions at $\sqrt{s_{NN}}$ = 2.76 TeV, Phys. Rev. Lett. 109 (2012) 252302, arXiv:1203.2436 [nucl-ex].
- [38] ALICE Collaboration, P. Cortese, Performance of the ALICE Zero Degree Calorimeters and upgrade strategy, J. Phys. Conf. Ser. 1162 (1) (2019) 012006.
- [39] ALICE Collaboration, S. Acharya, et al., Production of charged pions, kaons and (anti-)protons in Pb-Pb and inelastic pp collisions at $\sqrt{s_{\rm NN}}=5.02$ TeV, Phys. Rev. C 101 (4) (2020) 044907, arXiv:1910.07678 [nucl-ex].
- [40] T. Sjostrand, S. Mrenna, P.Z. Skands, PYTHIA 6.4 physics and manual, J. High Energy Phys. 05 (2006) 026, arXiv:hep-ph/0603175 [hep-ph].
- [41] R. Engel, J. Ranft, S. Roesler, Hard diffraction in hadron-hadron interactions and in photoproduction, Phys. Rev. D 52 (1995) 1459–1468.
- [42] T. Sjöstrand, S. Ask, J.R. Christiansen, R. Corke, N. Desai, P. Ilten, S. Mrenna, S. Prestel, C.O. Rasmussen, P.Z. Skands, An introduction to PYTHIA 8.2, Comput. Phys. Commun. 191 (2015) 159–177, arXiv:1410.3012 [hep-ph].
- [43] X.-N. Wang, M. Gyulassy, HIJING: a Monte Carlo model for multiple jet production in pp, pA and AA collisions, Phys. Rev. D 44 (1991) 3501–3516.
- [44] R. Brun, F. Bruyant, F. Carminati, S. Giani, M. Maire, A. McPherson, G. Patrick, L. Urban, GEANT Detector Description and Simulation Tool, CERN-W5013, 1994.
- [45] S. Alioli, P. Nason, C. Oleari, E. Re, NLO vector-boson production matched with shower in POWHEG, J. High Energy Phys. 07 (2008) 060, arXiv:0805.4802 [hepph].
- [46] CMS Collaboration, S. Chatrchyan, et al., Study of Z boson production in Pb-Pb collisions at $\sqrt{s_{\rm NN}}=2.76$ TeV, Phys. Rev. Lett. 106 (2011) 212301, arXiv: 1102.5435 [nucl-ex].
- [47] CMS Collaboration, S. Chatrchyan, et al., Study of Z production in PbPb and pp collisions at $\sqrt{s_{\rm NN}}=2.76$ TeV in the dimuon and dielectron decay channels, J. High Energy Phys. 03 (2015) 022, arXiv:1410.4825 [nucl-ex].
- [48] ATLAS Collaboration, G. Aad, et al., Measurement of the production and lepton charge asymmetry of W bosons in Pb+Pb collisions at $\sqrt{s_{\rm NN}}=2.76$ TeV with the ATLAS detector, Eur. Phys. J. C 75 (1) (2015) 23, arXiv:1408.4674 [hep-ex].
- [49] CMS Collaboration, V. Khachatryan, et al., Study of Z boson production in p-Pb collisions at $\sqrt{s_{NN}} = 5.02$ TeV, Phys. Lett. B 759 (2016) 36–57, arXiv:1512. 06461 [hep-ex].
- [50] ALICE Collaboration, J. Adam, et al., W and Z boson production in p-Pb collisions at $\sqrt{s_{\rm NN}}$ = 5.02 TeV, J. High Energy Phys. 02 (2017) 077, arXiv:1611.03002 [nucl-ex]
- [51] H.-L. Lai, M. Guzzi, J. Huston, Z. Li, P.M. Nadolsky, J. Pumplin, C.P. Yuan, New parton distributions for collider physics, Phys. Rev. D 82 (2010) 074024, arXiv: 1007.2241 [hep-ph].
- [52] ALICE Collaboration, J. Adam, et al., J/ ψ suppression at forward rapidity in Pb-Pb collisions at $\sqrt{s_{\rm NN}}=5.02$ TeV, Phys. Lett. B 766 (2017) 212–224, arXiv: 1606.08197 [nucl-ex].
- [53] ATLAS Collaboration, G. Aad, et al., Measurement of charged-particle spectra in Pb+Pb collisions at $\sqrt{s_{\rm NN}}=2.76$ TeV with the ATLAS detector at the LHC, J. High Energy Phys. 09 (2015) 050, arXiv:1504.04337 [hep-ex].
- [54] K.J. Eskola, H. Honkanen, V.J. Kolhinen, C.A. Salgado, Global DGLAP fit analyses of the nPDF: EKS98 and HKM, arXiv:hep-ph/0302170 [hep-ph].
- [55] K.J. Eskola, V.J. Kolhinen, C.A. Salgado, The scale dependent nuclear effects in parton distributions for practical applications, Eur. Phys. J. C 9 (1999) 61–68, arXiv:hep-ph/9807297.
- [56] Heavy Quarks and Quarkonia Working Group, Jet Physics Working Group, PDFs, Shadowing and p+A Working Group Photons Working Group Collaboration, M.L. Mangano, H. Satz, U.A. Wiedemann, Hard Probes in Heavy Ion Collisions at the LHC: [report of the 4 working groups], CERN Yellow Reports: Monographs, CERN, Geneva, 2004, https://cds.cern.ch/record/815037. Report of the 4 working groups completed by Oct 2003, following 3 plenary meetings held from Oct 2001 Oct 2002 of the CERN Theory Workshop on Hard Probes in Heavy Ion Collisions at the LHC.
- [57] M. Cacciari, M. Greco, P. Nason, The p_T spectrum in heavy flavor hadroproduction, J. High Energy Phys. 05 (1998) 007, arXiv:hep-ph/9803400 [hep-ph].
- [58] M. Cacciari, S. Frixione, N. Houdeau, M.L. Mangano, P. Nason, G. Ridolfi, Theoretical predictions for charm and bottom production at the LHC, J. High Energy Phys. 10 (2012) 137, arXiv:1205.6344 [hep-ph].
- [59] M. He, R.J. Fries, R. Rapp, Heavy flavor at the large hadron collider in a strong coupling approach, Phys. Lett. B 735 (2014) 445–450, arXiv:1401.3817 [nuclth].
- [60] Z.-B. Kang, F. Ringer, I. Vitev, Effective field theory approach to open heavy flavor production in heavy-ion collisions, J. High Energy Phys. 03 (2017) 146, arXiv:1610.02043 [hep-ph].
- [61] M. Nahrgang, J. Aichelin, P.B. Gossiaux, K. Werner, Influence of hadronic bound states above T_C on heavy-quark observables in Pb+Pb collisions at the CERN Large Hadron Collider, Phys. Rev. C 89 (1) (2014) 014905, arXiv:1305.6544 [hep-ph].

- [62] M. Nahrgang, J. Aichelin, P.B. Gossiaux, K. Werner, Azimuthal correlations of heavy quarks in Pb + Pb collisions at $\sqrt{s} = 2.76$ TeV at the CERN Large Hadron Collider, Phys. Rev. C 90 (2) (2014) 024907, arXiv:1305.3823 [hep-ph].
- [63] ALICE Collaboration, S. Acharya, et al., Production of muons from heavy-flavour hadron decays in p-Pb collisions at $\sqrt{s_{\rm NN}}=5.02$ TeV, Phys. Lett. B 770 (2017) 459–472, arXiv:1702.01479 [nucl-ex].
- [64] M. Djordjevic, M. Djordjevic, Predictions of heavy-flavor suppression at 5.1 TeV Pb+Pb collisions at the CERN Large Hadron Collider, Phys. Rev. C 92 (2) (2015) 024918, arXiv:1505.04316 [nucl-th].
- [65] C.A.G. Prado, W.-J. Xing, S. Cao, G.-Y. Qin, X.-N. Wang, Longitudinal dependence of open heavy flavor R_{AA} in relativistic heavy-ion collisions, Phys. Rev. C 101 (6) (2020) 064907, arXiv:1911.06527 [nucl-th].
- [66] ALICE Collaboration, J. Adam, et al., Centrality dependence of the pseudorapidity density distribution for charged particles in Pb-Pb collisions at $\sqrt{s_{\rm NN}} = 5.02$ TeV, Phys. Lett. B 772 (2017) 567–577, arXiv:1612.08966 [nucl-ex].
- [67] A. Beraudo, et al., Extraction of heavy-flavor transport coefficients in QCD matter, Nucl. Phys. A 979 (2018) 21–86, arXiv:1803.03824 [nucl-th].

ALICE Collaboration

```
S. Acharya <sup>142</sup>, D. Adamová <sup>96</sup>, A. Adler <sup>74</sup>, J. Adolfsson <sup>81</sup>, G. Aglieri Rinella <sup>34</sup>, M. Agnello <sup>30</sup>, N. Agrawal <sup>54,9</sup>, Z. Ahammed <sup>142</sup>, S. Ahmad <sup>16</sup>, S.U. Ahn <sup>76</sup>, Z. Akbar <sup>51</sup>, A. Akindinov <sup>93</sup>, M. Al-Turany <sup>108</sup>, <sup>71</sup>, <sup>71</sup>, <sup>72</sup>, <sup>71</sup>, <sup>73</sup>, <sup>74</sup>, <sup>75</sup>, <sup>74</sup>, <sup>75</sup>, <sup>74</sup>, <sup>75</sup>, <sup>7</sup>
   D.S.D. Albuquerque <sup>123</sup>, D. Aleksandrov <sup>89</sup>, B. Alessandro <sup>59</sup>, H.M. Alfanda <sup>6</sup>, R. Alfaro Molina <sup>71</sup>, B. Ali <sup>16</sup>,
D.S.D. Albuquerque <sup>123</sup>, D. Aleksandrov <sup>63</sup>, B. Alessandro <sup>53</sup>, H.M. Alfanda <sup>6</sup>, R. Alfaro Molina <sup>74</sup>, B. Ali Y. Ali <sup>14</sup>, A. Alici <sup>26,9,54</sup>, N. Alizadehvandchali <sup>126</sup>, A. Alkin <sup>34</sup>, J. Alme <sup>21</sup>, T. Alt <sup>68</sup>, L. Altenkamper <sup>21</sup>, I. Altsybeev <sup>114</sup>, M.N. Anaam <sup>6</sup>, C. Andrei <sup>48</sup>, D. Andreou <sup>91</sup>, A. Andronic <sup>145</sup>, M. Angeletti <sup>34</sup>, V. Anguelov <sup>105</sup>, T. Antičić <sup>109</sup>, F. Antinori <sup>57</sup>, P. Antonioli <sup>54</sup>, N. Apadula <sup>80</sup>, L. Aphecetche <sup>116</sup>, H. Appelshäuser <sup>68</sup>, S. Arcelli <sup>26</sup>, R. Arnaldi <sup>59</sup>, M. Arratia <sup>80</sup>, I.C. Arsene <sup>20</sup>, M. Arslandok <sup>147,105</sup>, A. Augustinus <sup>34</sup>, R. Averbeck <sup>108</sup>, S. Aziz <sup>78</sup>, M.D. Azmi <sup>16</sup>, A. Badalà <sup>56</sup>, Y.W. Baek <sup>41</sup>, X. Bai <sup>108</sup>, R. Bailhache <sup>68</sup>, R. Bala <sup>102</sup>, A. Balbino <sup>30</sup>, A. Baldisseri <sup>138</sup>, M. Ball <sup>43</sup>, D. Banerjee <sup>3</sup>, R. Barbera <sup>27</sup>, L. Barioglio <sup>25</sup>, M. Barlou <sup>85</sup>, G.G. Barnaföldi <sup>146</sup>, L.S. Barnby <sup>95</sup>, V. Barret <sup>135</sup>, C. Bartels <sup>128</sup>, K. Barth <sup>34</sup>, E. Bartsch <sup>68</sup>, F. Baruffaldi <sup>28</sup>, N. Bastid <sup>135</sup>, S. Basu <sup>81,144</sup>, G. Batigne <sup>116</sup>, B. Batyunya <sup>75</sup>, D. Bauri <sup>49</sup>, L. Barioglio <sup>13</sup>, A.D.C. Bell Hechavarria <sup>145</sup>, F. Bellini <sup>34</sup>
 J.L. Bazo Alba <sup>113</sup>, I.G. Bearden <sup>90</sup>, C. Beattie <sup>147</sup>, I. Belikov <sup>137</sup>, A.D.C. Bell Hechavarria <sup>145</sup>, F. Bellini <sup>34</sup>, R. Bellwied <sup>126</sup>, S. Belokurova <sup>114</sup>, V. Belyaev <sup>94</sup>, G. Bencedi <sup>69</sup>, <sup>146</sup>, S. Beole <sup>25</sup>, A. Bercuci <sup>48</sup>, Y. Berdnikov <sup>99</sup>, A. Berdnikova <sup>105</sup>, D. Berenyi <sup>146</sup>, D. Berzano <sup>59</sup>, M.G. Besoiu <sup>67</sup>, L. Betev <sup>34</sup>, P. B. Berdnikova <sup>105</sup>, D. Berenyi <sup>146</sup>, D. Berzano <sup>59</sup>, M.G. Besoiu <sup>67</sup>, L. Betev <sup>34</sup>, P. B. Berdnikova <sup>105</sup>, P. Berzano <sup>102</sup>, P. B. Berzano <sup>103</sup>, M.G. Besoiu <sup>67</sup>, L. Betev <sup>34</sup>, P. B. Berzano <sup>104</sup>, P. B. Berzano <sup>105</sup>, P. Berzano <sup>105</sup>, M.G. Besoiu <sup>67</sup>, L. Betev <sup>34</sup>, P. B. Berzano <sup>105</sup>, P. Berzano <sup>106</sup>, P. Berzano <sup>107</sup>, P. Berzano <sup>108</sup>, P. Berzano <sup></sup>
 P.P. Bhaduri <sup>142</sup>, A. Bhasin <sup>102</sup>, I.R. Bhat <sup>102</sup>, M.A. Bhat <sup>3</sup>, B. Bhattacharjee <sup>42</sup>, P. Bhattacharya <sup>23</sup>, A. Bianchi <sup>25</sup>, L. Bianchi <sup>25</sup>, N. Bianchi <sup>52</sup>, J. Bielčík <sup>37</sup>, J. Bielčíková <sup>96</sup>, A. Bilandzic <sup>106</sup>, G. Biro <sup>146</sup>, S. Biswas <sup>3</sup>, J.T. Blair <sup>120</sup>, D. Blau <sup>89</sup>, M.B. Blidaru <sup>108</sup>, C. Blume <sup>68</sup>, G. Boca <sup>140</sup>, F. Bock <sup>97</sup>, A. Bogdanov <sup>94</sup>, S. Boi <sup>23</sup>, J. Bok <sup>61</sup>, L. Boldizsár <sup>146</sup>, A. Bolozdynya <sup>94</sup>, M. Bombara <sup>38</sup>, G. Bonomi <sup>141</sup>, H. Borel <sup>138</sup>,
  A. Borissov 82,94, H. Bossi 147, E. Botta 25, L. Bratrud 68, P. Braun-Munzinger 108, M. Bregant 122, M. Broz 37, G.E. Bruno 107,33, M.D. Buckland 128, D. Budnikov 110, H. Buesching 68, S. Bufalino 30, O. Bugnon 116,
   P. Buhler <sup>115</sup>, P. Buncic <sup>34</sup>, Z. Buthelezi <sup>72,132</sup>, J.B. Butt <sup>14</sup>, S.A. Bysiak <sup>119</sup>, D. Caffarri <sup>91</sup>, A. Caliva <sup>108</sup>,
 E. Calvo Villar <sup>113</sup>, J.M.M. Camacho <sup>121</sup>, R.S. Camacho <sup>45</sup>, P. Camerini <sup>24</sup>, A.A. Capon <sup>115</sup>, F. Carnesecchi <sup>26</sup>, R. Caron <sup>138</sup>, J. Castillo Castellanos <sup>138</sup>, A.J. Castro <sup>131</sup>, E.A.R. Casula <sup>55</sup>, F. Catalano <sup>30</sup>, C. Ceballos Sanchez <sup>75</sup>, P. Chakraborty <sup>49</sup>, S. Chandra <sup>142</sup>, W. Chang <sup>6</sup>, S. Chapeland <sup>34</sup>, M. Chartier <sup>128</sup>, S. Chattopadhyay <sup>142</sup>, S. Chattopadhyay <sup>111</sup>, A. Chauvin <sup>23</sup>, C. Cheshkov <sup>136</sup>, B. Cheynis <sup>136</sup>, V. Chibante Barroso <sup>34</sup>, D.D. Chinellato <sup>123</sup>, S. Cho <sup>61</sup>, P. Chochula <sup>34</sup>, P. Christakoglou <sup>91</sup>, C.H. Christensen <sup>90</sup>, P. Christiansen <sup>81</sup>, T. Chujo <sup>134</sup>, C. Cicalo <sup>55</sup>, L. Cifarelli <sup>26,9</sup>, F. Cindolo <sup>54</sup>, M.P. Girland, C. H. <sup>125</sup>, F. G. H. <sup>125</sup>, F. C. H. <sup>125</sup>, R. G. H. <sup>80</sup>
   M.R. Ciupek <sup>108</sup>, G. Clai <sup>54,II</sup>, J. Cleymans <sup>125</sup>, F. Colamaria <sup>53</sup>, J.S. Colburn <sup>112</sup>, D. Colella <sup>53</sup>, A. Collu <sup>80</sup>,
   M. Colocci <sup>34,26</sup>, M. Concas <sup>59,III</sup>, G. Conesa Balbastre <sup>79</sup>, Z. Conesa del Valle <sup>78</sup>, G. Contin <sup>24,60</sup>,
 J.G. Contreras <sup>37</sup>, T.M. Cormier <sup>97</sup>, P. Cortese <sup>31</sup>, M.R. Cosentino <sup>124</sup>, F. Costa <sup>34</sup>, S. Costanza <sup>140</sup>,
 P. Crochet <sup>135</sup>, E. Cuautle <sup>69</sup>, P. Cui <sup>6</sup>, L. Cunqueiro <sup>97</sup>, T. Dahms <sup>106</sup>, A. Dainese <sup>57</sup>, F.P.A. Damas <sup>116,138</sup>, M.C. Danisch <sup>105</sup>, A. Danu <sup>67</sup>, D. Das <sup>111</sup>, I. Das <sup>111</sup>, P. Das <sup>87</sup>, P. Das <sup>3</sup>, S. Das <sup>3</sup>, S. Dash <sup>49</sup>, S. De <sup>87</sup>, A. De Caro <sup>29</sup>, G. de Cataldo <sup>53</sup>, L. De Cilladi <sup>25</sup>, J. de Cuveland <sup>39</sup>, A. De Falco <sup>23</sup>, D. De Gruttola <sup>29,9</sup>, N. De Marco <sup>59</sup>, C. De Martin <sup>24</sup>, S. De Pasquale <sup>29</sup>, S. Deb <sup>50</sup>, H.F. Degenhardt <sup>122</sup>, K.R. Deja <sup>143</sup>,
 S. Delsanto 25, W. Deng 6, P. Dhankher 19,49, D. Di Bari 33, A. Di Mauro 34, R.A. Diaz 7, T. Dietel 125, P. Dillenseger 68, Y. Ding 6, R. Divià 34, D.U. Dixit 19, Ø. Djuvsland 21, U. Dmitrieva 63, J. Do 61, A. Dobrin 67, B. Dönigus 68, O. Dordic 20, A.K. Dubey 142, A. Dubla 108,91, S. Dudi 101, M. Dukhishyam 87, P. Dupieux 135, T.M. Eder 145, R.J. Ehlers 97, V.N. Eikeland 21, D. Elia 53, B. Erazmus 116, F. Erhardt 100, A. Erokhin 114, M.R. Ersdal 21, B. Espagnon 78, G. Eulisse 34, D. Evans 112, S. Evdokimov 92, L. Fabbietti 106, M. Faggin 28, L. Fabbietti 106, M. Faggin 28,
  J. Faivre <sup>79</sup>, F. Fan <sup>6</sup>, A. Fantoni <sup>52</sup>, M. Fasel <sup>97</sup>, P. Fecchio <sup>30</sup>, A. Feliciello <sup>59</sup>, G. Feofilov <sup>114</sup>,
   A. Fernández Téllez <sup>45</sup>, A. Ferrero <sup>138</sup>, A. Ferretti <sup>25</sup>, A. Festanti <sup>34</sup>, V.J.G. Feuillard <sup>105</sup>, J. Figiel <sup>119</sup>,
   S. Filchagin <sup>110</sup>, D. Finogeev <sup>63</sup>, F.M. Fionda <sup>21</sup>, G. Fiorenza <sup>53</sup>, F. Flor <sup>126</sup>, A.N. Flores <sup>120</sup>, S. Foertsch <sup>72</sup>,
   P. Foka <sup>108</sup>, S. Fokin <sup>89</sup>, E. Fragiacomo <sup>60</sup>, U. Fuchs <sup>34</sup>, C. Furget <sup>79</sup>, A. Furs <sup>63</sup>, M. Fusco Girard <sup>29</sup>,
```

J.J. Gaardhøje ⁹⁰, M. Gagliardi ²⁵, A.M. Gago ¹¹³, A. Gal ¹³⁷, C.D. Galvan ¹²¹, P. Ganoti ⁸⁵, C. Garabatos ¹⁰⁸, J.R.A. Garcia ⁴⁵, E. Garcia-Solis ¹⁰, K. Garg ¹¹⁶, C. Gargiulo ³⁴, A. Garibli ⁸⁸, K. Garner ¹⁴⁵, P. Gasik ¹⁰⁶, E.F. Gauger ¹²⁰, M.B. Gay Ducati ⁷⁰, M. Germain ¹¹⁶, J. Ghosh ¹¹¹, P. Ghosh ¹⁴², S.K. Ghosh ³, M. Giacalone ²⁶, P. Gianotti ⁵², P. Giubellino ^{108,59}, P. Giubilato ²⁸, A.M.C. Glaenzer ¹³⁸, P. Glässel ¹⁰⁵, ⁷¹ V. Gonzalez ¹⁴⁴, L.H. González-Trueba ⁷¹, S. Gorbunov ³⁹, L. Görlich ¹¹⁹, S. Gotovac ³⁵, V. Grabski ⁷¹, L.K. Graczykowski ¹⁴³, K.L. Graham ¹¹², L. Greiner ⁸⁰, A. Grelli ⁶², C. Grigoras ³⁴, V. Grigoriev ⁹⁴, A. Grigoryan ^{1,I}, S. Grigoryan ⁷⁵, O.S. Groettvik ²¹, F. Grossa ⁵⁹, J.F. Grosse-Oetringhaus ³⁴, R. Grosso ¹⁰⁸, R. Guernane ⁷⁹, M. Guilbaud ¹¹⁶, M. Guittiere ¹¹⁶, K. Gulbrandsen ⁹⁰, T. Gunji ¹³³, A. Gupta ¹⁰², R. Gupta ¹⁰², I.B. Guzman ⁴⁵, R. Haake ¹⁴⁷, M.K. Habib ¹⁰⁸, C. Hadjidakis ⁷⁸, H. Hamagaki ⁸³, G. Hamar ¹⁴⁶, M. Hamid ⁶, R. Hannigan ¹²⁰, M.R. Haque ^{143,87}, A. Harlenderova ¹⁰⁸, J.W. Harris ¹⁴⁷, A. Harton ¹⁰, I.A. Hasenbichler ³⁴, H. Hassan ⁹⁷, D. Hatzifotiadou ^{54,9}, P. Hauer ⁴³, L.B. Havener ¹⁴⁷, S. Hayashi ¹³³, S.T. Heckel ¹⁰⁶, E. Hellbär ⁶⁸, H. Helstrup ³⁶, T. Herman ³⁷, E.G. Hernandez ⁴⁵, G. Herrera Corral ⁸, F. Herrmann ¹⁴⁵, K.F. Hetland ³⁶, H. Hillemanns ³⁴, C. Hills ¹²⁸, B. Hippolyte ¹³⁷, B. Hohlweger ¹⁰⁶, J. Honermann ¹⁴⁵, G.H. Hong ¹⁴⁸, D. Horak ³⁷, A. Hornung ⁶⁸, S. Hornung ¹⁰⁸, R. Hosokawa ¹⁵, P. Hristov ³⁴, C. Huang ⁷⁸, C. Hughes ¹³¹, P. Huhn ⁶⁸, T.J. Humanic ⁹⁸, H. Hushnud ¹¹¹, L.A. Husova ¹⁴⁵, N. Hussain ⁴², C. Huang ¹⁰, C. Hughes ¹³, P. Hunn ¹⁰, I.J. Humanic ³⁰, H. Husnnud ¹¹, L.A. Husova ¹⁴³, N. Hussain ¹², D. Hutter ³⁹, J.P. Iddon ^{34,128}, R. Ilkaev ¹¹⁰, H. Ilyas ¹⁴, M. Inaba ¹³⁴, G.M. Innocenti ³⁴, M. Ippolitov ⁸⁹, A. Isakov ^{37,96}, M.S. Islam ¹¹¹, M. Ivanov ¹⁰⁸, V. Ivanov ⁹⁹, V. Izucheev ⁹², B. Jacak ⁸⁰, N. Jacazio ^{34,54}, P.M. Jacobs ⁸⁰, S. Jadlovska ¹¹⁸, J. Jadlovsky ¹¹⁸, S. Jaelani ⁶², C. Jahnke ¹²², M.J. Jakubowska ¹⁴³, M.A. Janik ¹⁴³, T. Janson ⁷⁴, M. Jercic ¹⁰⁰, O. Jevons ¹¹², M. Jin ¹²⁶, F. Jonas ^{97,145}, P.G. Jones ¹¹², J. Jung ⁶⁸, M. Jung ⁶⁸, A. Jusko ¹¹², P. Kalinak ⁶⁴, A. Kalweit ³⁴, V. Kaplin ⁹⁴, S. Kar ⁶, A. Karasu Uysal ⁷⁷, D. Karatovic ¹⁰⁰, O. Karavichev ⁶³, T. Karavicheva ⁶³, P. Karczmarczyk ¹⁴³, E. Karpechev ⁶³, A. Kazantsev ⁸⁹, U. Kebschull ⁷⁴, R. Keidel ⁴⁷, M. Keil ³⁴, B. Ketzer ⁴³, Z. Khabanova ⁹¹, A.M. Khan ⁶, S. Khan ¹⁶, U. Kebschull ⁷⁴, R. Keidel ⁴⁷, M. Keil ⁵⁴, B. Ketzer ⁴³, Z. Khabanova ⁵¹, A.M. Khan ⁶, S. Khan ¹⁶, A. Khanzadeev ⁹⁹, Y. Kharlov ⁹², A. Khatun ¹⁶, A. Khuntia ¹¹⁹, B. Kileng ³⁶, B. Kim ⁶¹, B. Kim ¹³⁴, D. Kim ¹⁴⁸, D.J. Kim ¹²⁷, E.J. Kim ⁷³, H. Kim ¹⁷, J. Kim ¹⁴⁸, J.S. Kim ⁴¹, J. Kim ¹⁰⁵, J. Kim ¹⁴⁸, J. Kim ⁷³, M. Kim ¹⁰⁵, S. Kim ¹⁸, T. Kim ¹⁴⁸, T. Kim ¹⁴⁸, S. Kirsch ⁶⁸, I. Kisel ³⁹, S. Kiselev ⁹³, A. Kisiel ¹⁴³, J.L. Klay ⁵, C. Klein ⁶⁸, J. Klein ^{34,59}, S. Klein ⁸⁰, C. Klein-Bösing ¹⁴⁵, M. Kleiner ⁶⁸, T. Klemenz ¹⁰⁶, A. Kluge ³⁴, A.G. Knospe ¹²⁶, C. Kobdaj ¹¹⁷, M.K. Köhler ¹⁰⁵, T. Kollegger ¹⁰⁸, A. Kondratyev ⁷⁵, N. Kondratyeva ⁹⁴, E. Kondratyuk ⁹², J. Konig ⁶⁸, S.A. Konigstorfer ¹⁰⁶, P.J. Konopka ³⁴, G. Kornakov ¹⁴³, L. Koska ¹¹⁸, O. Kovalenko ⁸⁶, V. Kovalenko ¹¹⁴, M. Kowalski ¹¹⁹, I. Králik ⁶⁴, A. Kravčáková ³⁸, L. Kreis ¹⁰⁸, M. Krivda ^{112,64}, F. Krizek ⁹⁶, K. Krizkova ⁶³, M. Krivda ^{112,64}, F. Krizek ⁹⁶, M. Krizkova ⁶³, M. Krizkova ³⁷, M. Krizkova ³⁸, M. Krizkova ³⁸, V. Kvišera ³⁴ V. Kovalenko ¹¹⁴, M. Kowalski ¹¹⁹, I. Králik ⁶⁴, A. Kravčáková ³⁸, L. Kreis ¹⁰⁸, M. Krivda ¹¹², ⁶⁴, F. Krizek ⁹⁶, K. Krizkova Gajdosova ³⁷, M. Kroesen ¹⁰⁵, M. Krüger ⁶⁸, E. Kryshen ⁹⁹, M. Krzewicki ³⁹, V. Kučera ³⁴, C. Kuhn ¹³⁷, P.G. Kuijer ⁹¹, L. Kumar ¹⁰¹, S. Kundu ⁸⁷, P. Kurashvili ⁸⁶, A. Kurepin ⁶³, A.B. Kurepin ⁶³, A. Kuryakin ¹¹⁰, S. Kushpil ⁹⁶, J. Kvapil ¹¹², M.J. Kweon ⁶¹, J.Y. Kwon ⁶¹, Y. Kwon ¹⁴⁸, S.L. La Pointe ³⁹, P. La Rocca ²⁷, Y.S. Lai ⁸⁰, A. Lakrathok ¹¹⁷, M. Lamanna ³⁴, R. Langoy ¹³⁰, K. Lapidus ³⁴, A. Lardeux ²⁰, P. Larionov ⁵², E. Laudi ³⁴, L. Lautner ³⁴, R. Lavicka ³⁷, T. Lazareva ¹¹⁴, R. Lea ²⁴, J. Lee ¹³⁴, S. Lee ¹⁴⁸, J. Lehrbach ³⁹, R.C. Lemmon ⁹⁵, I. León Monzón ¹²¹, E.D. Lesser ¹⁹, M. Lettrich ³⁴, P. Lévai ¹⁴⁶, X. Li ¹¹, X.L. Li ⁶, J. Lien ¹³⁰, R. Lietava ¹¹², B. Lim ¹⁷, S.H. Lim ¹⁷, V. Lindenstruth ³⁹, A. Lindner ⁴⁸, C. Lippmann ¹⁰⁸, A. Liu ¹⁹, J. Liu ¹²⁸, I.M. Lofnes ²¹, V. Loginov ⁹⁴, C. Loizides ⁹⁷, P. Loncar ³⁵, J.A. Lopez ¹⁰⁵, X. Lopez ¹³⁵, E. López Torres ⁷, J.R. Luhder ¹⁴⁵, M. Lunardon ²⁸, G. Luparello ⁶⁰, Y.G. Ma ⁴⁰, A. Maevskaya ⁶³, M. Mager ³⁴, S.M. Mahmood ²⁰, T. Mahmoud ⁴³, A. Maire ¹³⁷, R.D. Maika ^{147,I}, M. Malaev ⁹⁹, O.W. Malik ²⁰ M. Mager ³⁴, S.M. Mahmood ²⁰, T. Mahmoud ⁴³, A. Maire ¹³⁷, R.D. Majka ^{147,1}, M. Malaev ⁹⁹, Q.W. Malik ²⁰, L. Malinina ^{75,1V}, D. Mal'Kevich ⁹³, N. Mallick ⁵⁰, P. Malzacher ¹⁰⁸, G. Mandaglio ^{32,56}, V. Manko ⁸⁹, F. Manso ¹³⁵, V. Manzari ⁵³, Y. Mao ⁶, M. Marchisone ¹³⁶, J. Mareš ⁶⁶, G.V. Margagliotti ²⁴, A. Margotti ⁵⁴, A. Marín ¹⁰⁸, C. Markert ¹²⁰, M. Marquard ⁶⁸, N.A. Martin ¹⁰⁵, P. Martinengo ³⁴, J.L. Martinez ¹²⁶, M.I. Martínez ⁴⁵, G. Martínez García ¹¹⁶, S. Masciocchi ¹⁰⁸, M. Masera ²⁵, A. Masoni ⁵⁵, L. Massacrier ⁷⁸, A. Mastroserio ^{139,53}, A.M. Mathis ¹⁰⁶, O. Matonoha ⁸¹, P.F.T. Matuoka ¹²², A. Matyja ¹¹⁹, C. Mayer ¹¹⁹, F. Mazzaschi ²⁵, M. Mazzilli ⁵³, M.A. Mazzoni ⁵⁸, A.F. Mechler ⁶⁸, F. Meddi ²², Y. Melikyan ⁶³, A. Menchaca-Rocha ⁷¹, C. Mengke ⁶, E. Meninno ^{115,29}, A.S. Menon ¹²⁶, M. Meres ¹³, S. Mhlanga ¹²⁵, Y. Miake ¹³⁴, L. Micheletti ²⁵, L.C. Migliorin ¹³⁶, D.L. Mihaylov ¹⁰⁶, K. Mikhaylov ^{75,93}, A.N. Mishra ^{146,69}, D. Miśkowiec ¹⁰⁸, A. Modak ³, N. Mohammadi ³⁴, A.P. Mohanty ⁶², B. Mohanty ⁸⁷, M. Mohisin Khan ^{16,V}, Z. Moravcova ⁹⁰, C. Mordasini ¹⁰⁶, D.A. Moreira De Godoy ¹⁴⁵, L.A.P. Moreno ⁴⁵, I. Morozov ⁶³, A. Morsch³⁴, T. Mrnjavac³⁴, V. Muccifora⁵², E. Mudnic³⁵, D. Mühlheim¹⁴⁵, S. Muhuri¹⁴², J.D. Mulligan⁸⁰, A. Mulliri^{23,55}, M.G. Munhoz¹²², R.H. Munzer⁶⁸, H. Murakami¹³³, S. Murray¹²⁵, L. Musa ³⁴, J. Musinsky ⁶⁴, C.J. Myers ¹²⁶, J.W. Myrcha ¹⁴³, B. Naik ⁴⁹, R. Nair ⁸⁶, B.K. Nandi ⁴⁹, R. Nania ^{54,9}, E. Nappi ⁵³, M.U. Naru ¹⁴, A.F. Nassirpour ⁸¹, C. Nattrass ¹³¹, R. Nayak ⁴⁹, S. Nazarenko ¹¹⁰, A. Neagu ²⁰,

L. Nellen ⁶⁹, S.V. Nesbo ³⁶, G. Neskovic ³⁹, D. Nesterov ¹¹⁴, B.S. Nielsen ⁹⁰, S. Nikolaev ⁸⁹, S. Nikulin ⁸⁹, V. Nikulin ⁹⁹, F. Noferini ^{54,9}, S. Noh ¹², P. Nomokonov ⁷⁵, J. Norman ^{128,79}, N. Novitzky ¹³⁴, V. NIKUIII S., F. NOTERINI S., S. NON L., P. NOMOKONOV S., J. NORMAN L., P. NOWAKOWSKI 143, A. Nyanin 89, J. Nystrand 21, M. Ogino 83, A. Ohlson 81, J. Oleniacz 143, A.C. Oliveira Da Silva 131, M.H. Oliver 147, B.S. Onnerstad 127, C. Oppedisano 59, A. Ortiz Velasquez 69, T. Osako 46, A. Oskarsson 81, J. Otwinowski 119, K. Oyama 83, Y. Pachmayer 105, V. Pacik 90, S. Padhan 49, D. Pagano 141, G. Paić 69, J. Pan 144, S. Panebianco 138, P. Pareek 142, J. Park 61, J.E. Parkkila 127, S. Parmar 101, S.P. Pathak 126, B. Paul 23, J. Pazzini 141, H. Pei 6, T. Peitzmann 62, X. Peng 6, L.G. Pereira 70, H. Pereira Da Costa 138, D. Peresunko 89, G.M. Perez 7, S. Perrin 138, Y. Pestov 4, V. Petráček 37, M. Petrovici 48, R.P. Pezzi 70, S. Piano 60, M. Pikna 13, P. Pillot 116, O. Pinazza 54,34, L. Pinsky 126, C. Pinto 27, S. Pisano 9,52, M. Płoskoń 80, M. Planinic 100, F. Pliquett 68, M.C. Pogbosyan 97, R. Polichtchouk 92 S. Pisano ^{9,52}, M. Płoskoń ⁸⁰, M. Planinic ¹⁰⁰, F. Pliquett ⁶⁸, M.G. Poghosyan ⁹⁷, B. Polichtchouk ⁹², N. Poljak ¹⁰⁰, A. Pop ⁴⁸, S. Porteboeuf-Houssais ¹³⁵, J. Porter ⁸⁰, V. Pozdniakov ⁷⁵, S.K. Prasad ³, R. Preghenella ⁵⁴, F. Prino ⁵⁹, C.A. Pruneau ¹⁴⁴, I. Pshenichnov ⁶³, M. Puccio ³⁴, S. Qiu ⁹¹, L. Quaglia ²⁵, R.E. Quishpe ¹²⁶, S. Ragoni ¹¹², J. Rak ¹²⁷, A. Rakotozafindrabe ¹³⁸, L. Ramello ³¹, F. Rami ¹³⁷, S.A.R. Ramirez ⁴⁵, R. Raniwala ¹⁰³, S. Raniwala ¹⁰³, S.S. Räsänen ⁴⁴, R. Rath ⁵⁰, I. Ravasenga ⁹¹, K.F. Read ^{97,131}, A.R. Redelbach ³⁹, K. Redlich ^{86,VI}, A. Rehman ²¹, P. Reichelt ⁶⁸, F. Reidt ³⁴, R. Renfordt ⁶⁸, Z. Rescakova ³⁸, K. Reygers ¹⁰⁵, A. Riabov ⁹⁹, V. Riabov ⁹⁹, T. Richert ^{81,90}, M. Richter ²⁰, P. Riedler ³⁴, W. Riegler ³⁴, F. Riggi ²⁷, C. Ristea ⁶⁷, S.P. Rode ⁵⁰, M. Rodríguez Cahuantzi ⁴⁵, K. Røed ²⁰, R. Rogalev ⁹², W. Riegler ³⁴, F. Riggi ²⁷, C. Ristea ⁶⁷, S.P. Rode ⁵⁶, M. Rodriguez Cahuantzi ⁴³, K. Røed ²⁶, R. Rogalev ³², E. Rogochaya ⁷⁵, D. Rohr ³⁴, D. Röhrich ²¹, P.F. Rojas ⁴⁵, P.S. Rokita ¹⁴³, F. Ronchetti ⁵², A. Rosano ^{32,56}, E.D. Rosas ⁶⁹, A. Rossi ⁵⁷, A. Rotondi ¹⁴⁰, A. Roy ⁵⁰, P. Roy ¹¹¹, O.V. Rueda ⁸¹, R. Rui ²⁴, B. Rumyantsev ⁷⁵, A. Rustamov ⁸⁸, E. Ryabinkin ⁸⁹, Y. Ryabov ⁹⁹, A. Rybicki ¹¹⁹, H. Rytkonen ¹²⁷, O.A.M. Saarimaki ⁴⁴, R. Sadek ¹¹⁶, S. Sadovsky ⁹², J. Saetre ²¹, K. Šafařík ³⁷, S.K. Saha ¹⁴², S. Saha ⁸⁷, B. Sahoo ⁴⁹, P. Sahoo ⁴⁹, R. Sahoo ⁵⁰, S. Sahoo ⁶⁵, D. Sahu ⁵⁰, P.K. Sahu ⁶⁵, J. Saini ¹⁴², S. Sakai ¹³⁴, S. Sambyal ¹⁰², V. Samsonov ^{99,94}, D. Sarkar ¹⁴⁴, N. Sarkar ¹⁴², P. Sarma ⁴², V.M. Sarti ¹⁰⁶, M.H.P. Sas ^{147,62}, J. Schambach ^{97,120}, H.S. Scheid ⁶⁸, C. Schiaua ⁴⁸, R. Schicker ¹⁰⁵, A. Schmah ¹⁰⁵, C. Schmidt ¹⁰⁸, H.R. Schmidt ¹⁰⁴, M.O. Schmidt ¹⁰⁵, M. Schmidt ¹⁰⁴, N.V. Schmidt ^{97,68}, A.R. Schmier ¹³¹, J. Schukraft ⁸⁹, Y. Schutz ¹³⁷, K. Schwarz ¹⁰⁸, K. Schweda ¹⁰⁸, G. Scioli ²⁶, E. Scomparin ⁵⁹, J.E. Seger ¹⁵, Y. Sekiguchi ¹³³, D. Sekihata ¹³³, I. Selyuzhenkov ^{108,94}, S. Senyukov ¹³⁷, J.J. Seo ⁶¹, D. Serebryakov ⁶³, L. Šerkšnytė ¹⁰⁶, A. Sevcenco ⁶⁷, A. Shabanov ⁶³, A. Shabetai ¹¹⁶, R. Shahoyan ³⁴, W. Shaikh ¹¹¹, A. Shangaraev ⁹², A. Sharma ¹⁰¹, H. Sharma ¹⁰², N. Sharma ¹⁰³, S. Sharma ¹⁰², O. Sheibani ¹²⁶, A.I. Sheikh ¹⁴², K. Shigaki ⁴⁶, M. Shimomura ⁸⁴, S. Shirinkin ⁹³, Q. Shou ⁴⁰, Y. Sibiriak ⁸⁹, S. Siddhanta ⁵⁵, T. Siemiarczuk ⁸⁶, D. Silvermyr ⁸¹, G. Simatovic ⁹¹, G. Simonetti ³⁴, B. Singh ¹⁰⁶, R. Singh ⁸⁷, R. Singh ¹⁰², R. Singh ⁵⁰, V.K. Singh ¹⁴², V. Singhal ¹⁴², T. Sinha ¹¹¹, B. Sitar ¹³, M. Sitta ³¹, T.B. Skaali ²⁰, M. Slupecki ⁴⁴, N. Smirnov ¹⁴⁷, R.J.M. Snellings ⁶², C. Soncco ¹¹³, J. Song ¹²⁶, A. Songmoolnak ¹¹⁷, F. Soramel ²⁸, S. Sorensen ¹³¹, I. Sputowska ¹¹⁹, J. Stachel ¹⁰⁵, I. Stan ⁶⁷, P.J. Steffanic ¹³¹, S.F. Stiefelmaier ¹⁰⁵, D. Stocco ¹¹⁶, M.M. Storetvedt ³⁶, L.D. Stritto ²⁹, C.P. Stylianidis ⁹¹, A.A.P. Suaide ¹²², T. Sugitate ⁴⁶, ²⁶ C. Suire ⁷⁸, M. Suljic ³⁴, R. Sultanov ⁹³, M. Šumbera ⁹⁶, V. Sumberia ¹⁰², S. Sumowidagdo ⁵¹, S. Swain ⁶⁵, A. Szabo ¹³, I. Szarka ¹³, U. Tabassam ¹⁴, S.F. Taghavi ¹⁰⁶, G. Taillepied ¹³⁵, J. Takahashi ¹²³, G.J. Tambave ²¹, S. Tang ^{135,6}, Z. Tang ¹²⁹, M. Tarhini ¹¹⁶, M.G. Tarzila ⁴⁸, A. Tauro ³⁴, G. Tejeda Muñoz ⁴⁵, A. Telesca ³⁴, L. Terlizzi ²⁵, C. Terrevoli ¹²⁶, S. Thakur ¹⁴², D. Thomas ¹²⁰, F. Thoresen ⁹⁰, R. Tieulent ¹³⁶, A. Tikhonov ⁶³, A.R. Timmins ¹²⁶, M. Tkacik ¹¹⁸, A. Toia ⁶⁸, N. Topilskaya ⁶³, M. Toppi ⁵², F. Torales-Acosta ¹⁹, S.R. Torres ^{37,8}, A. Trifiró ^{32,56}, S. Tripathy ⁶⁹, T. Tripathy ⁴⁹, S. Trogolo ²⁸, G. Trombetta ³³, L. Tropp ³⁸, V. Trubnikov ², W.H. Trzaska ¹²⁷, T.P. Trzcinski ¹⁴³, B.A. Trzeciak ⁶², A. Tumkin ¹¹⁰, R. Turrisi ⁵⁷, T.S. Tveter ²⁰, K. Ullaland ²¹, E.N. Umaka ¹²⁶, A. Uras ¹³⁶, G.L. Usai ²³, M. Vala ³⁸, N. Valle ¹⁴⁰, S. Vallero ⁵⁹, N. van der Kolk ⁶², L.V.R. van Doremalen ⁶², M. van Leeuwen ⁶², P. Vande Vyvre ³⁴, D. Varga ¹⁴⁶, Z. Varga ¹⁴⁶, M. Varga-Kofarago ¹⁴⁶, A. Vargas ⁴⁵, M. Vasileiou ⁸⁵, A. Vasiliev ⁸⁹, O. Vázquez Doce ¹⁰⁶, V. Vechernin ¹¹⁴, E. Vercellin ²⁵, S. Vergara Limón ⁴⁵, L. Vermunt ⁶², R. Vértesi ¹⁴⁶, M. Verweij ⁶², L. Vickovic ³⁵, Z. Vilakazi ¹³², O. Villalobos Baillie ¹¹², G. Vino ⁵³, A. Vinogradov ⁸⁹, T. Virgili ²⁹, V. Vislavicius ⁹⁰, A. Vodopyanov ⁷⁵, B. Volkel ³⁴, M.A. Völkl ¹⁰⁴, K. Voloshin ⁹³, S.A. Voloshin ¹⁴⁴, G. Volpe ³³, B. von Haller ³⁴, I. Vorobyev ¹⁰⁶, D. Voscek ¹¹⁸, J. Vrláková ³⁸, B. Wagner ²¹, M. Weber ¹¹⁵, S.G. Weber ¹⁴⁵, A. Wegrzynek ³⁴, S.C. Wenzel ³⁴, J.P. Wessels ¹⁴⁵, J. Wiechula ⁶⁸, J. Wikne ²⁰, G. Wilk ⁸⁶, J. Wilkinson ^{108,9}, G.A. Willems ¹⁴⁵, E. Willsher ¹¹², B. Windelband ¹⁰⁵, M. Winn ¹³⁸, W.E. Witt ¹³¹, J.R. Wright ¹²⁰, Y. Wu ¹²⁹, R. Xu ⁶, S. Yalcin ⁷⁷, Y. Yamaguchi ⁴⁶, K. Yamakawa ⁴⁶, S. Yang ²¹, S. Yano ^{46,138}, Z. Yin ⁶, H. Yokoyama ⁶², I.-K. Yoo ¹⁷, J.H. Yoon ⁶¹, S. Yuan ²¹, A. Yuncu ¹⁰⁵, V. Yurchenko ², V. Zaccolo ²⁴,

```
A. Zaman <sup>14</sup>, C. Zampolli <sup>34</sup>, H.J.C. Zanoli <sup>62</sup>, N. Zardoshti <sup>34</sup>, A. Zarochentsev <sup>114</sup>, P. Závada <sup>66</sup>, N. Zaviyalov <sup>110</sup>, H. Zbroszczyk <sup>143</sup>, M. Zhalov <sup>99</sup>, S. Zhang <sup>40</sup>, X. Zhang <sup>6</sup>, Y. Zhang <sup>129</sup>, Z. Zhang <sup>6</sup>, V. Zherebchevskii <sup>114</sup>, Y. Zhi <sup>11</sup>, D. Zhou <sup>6</sup>, Y. Zhou <sup>90</sup>, J. Zhu <sup>6,108</sup>, Y. Zhu <sup>6</sup>, A. Zichichi <sup>9,26</sup>, G. Zinovjev <sup>2</sup>,
N. Zurlo 141
<sup>1</sup> A.I. Alikhanyan National Science Laboratory (Yerevan Physics Institute) Foundation, Yerevan, Armenia
<sup>2</sup> Bogolyubov Institute for Theoretical Physics, National Academy of Sciences of Ukraine, Kiev, Ukraine
<sup>3</sup> Bose Institute, Department of Physics and Centre for Astroparticle Physics and Space Science (CAPSS), Kolkata, India
<sup>4</sup> Budker Institute for Nuclear Physics, Novosibirsk, Russia
 <sup>5</sup> California Polytechnic State University, San Luis Obispo, CA, United States
<sup>6</sup> Central China Normal University, Wuhan, China
<sup>7</sup> Centro de Aplicaciones Tecnológicas y Desarrollo Nuclear (CEADEN), Havana, Cuba
 <sup>8</sup> Centro de Investigación y de Estudios Avanzados (CINVESTAV), Mexico City and Mérida, Mexico
<sup>9</sup> Centro Fermi – Museo Storico della Fisica e Centro Studi e Ricerche "Enrico Fermi', Rome, Italy
10 Chicago State University, Chicago, IL, United States
 11 China Institute of Atomic Energy, Beijing, China
<sup>12</sup> Chungbuk National University, Cheongju, Republic of Korea
<sup>13</sup> Comenius University Bratislava, Faculty of Mathematics, Physics and Informatics, Bratislava, Slovakia
<sup>14</sup> COMSATS University Islamabad, Islamabad, Pakistan
 <sup>15</sup> Creighton University, Omaha, NE, United States
<sup>16</sup> Department of Physics, Aligarh Muslim University, Aligarh, India
<sup>17</sup> Department of Physics, Pusan National University, Pusan, Republic of Korea
 18 Department of Physics, Sejong University, Seoul, Republic of Korea
 19 Department of Physics, University of California, Berkeley, CA, United States
<sup>20</sup> Department of Physics, University of Oslo, Oslo, Norway
<sup>21</sup> Department of Physics and Technology, University of Bergen, Bergen, Norway
<sup>22</sup> Dipartimento di Fisica dell'Università 'La Sapienza' and Sezione INFN, Rome, Italy
<sup>23</sup> Dipartimento di Fisica dell'Università and Sezione INFN, Cagliari, Italy
<sup>24</sup> Dipartimento di Fisica dell'Università and Sezione INFN, Trieste, Italy
<sup>25</sup> Dipartimento di Fisica dell'Università and Sezione INFN, Turin, Italy
 <sup>26</sup> Dipartimento di Fisica e Astronomia dell'Università and Sezione INFN, Bologna, Italy
<sup>27</sup> Dipartimento di Fisica e Astronomia dell'Università and Sezione INFN. Catania. Italy
<sup>28</sup> Dipartimento di Fisica e Astronomia dell'Università and Sezione INFN, Padova, Italy
 <sup>29</sup> Dipartimento di Fisica 'E.R. Caianiello' dell'Università and Gruppo Collegato INFN, Salerno, Italy
<sup>30</sup> Dipartimento DISAT del Politecnico and Sezione INFN, Turin, Italy
<sup>31</sup> Dipartimento di Scienze e Innovazione Tecnologica dell'Università del Piemonte Orientale and INFN Sezione di Torino, Alessandria, Italy
 <sup>32</sup> Dipartimento di Scienze MIFT, Università di Messina, Messina, Italy
<sup>33</sup> Dipartimento Interateneo di Fisica 'M. Merlin' and Sezione INFN, Bari, Italy
<sup>34</sup> European Organization for Nuclear Research (CERN), Geneva, Switzerland
35 Faculty of Electrical Engineering, Mechanical Engineering and Naval Architecture, University of Split, Split, Croatia
 <sup>36</sup> Faculty of Engineering and Science, Western Norway University of Applied Sciences, Bergen, Norway
 <sup>37</sup> Faculty of Nuclear Sciences and Physical Engineering, Czech Technical University in Prague, Prague, Czech Republic
38 Faculty of Science, P.J. Šafárik University, Košice, Slovakia
39 Frankfurt Institute for Advanced Studies, Johann Wolfgang Goethe-Universität Frankfurt, Frankfurt, Germany
40 Fudan University, Shanghai, China
<sup>41</sup> Gangneung-Wonju National University, Gangneung, Republic of Korea
<sup>42</sup> Gauhati University, Department of Physics, Guwahati, India
<sup>43</sup> Helmholtz-Institut für Strahlen- und Kernphysik, Rheinische Friedrich-Wilhelms-Universität Bonn, Bonn, Germany
44 Helsinki Institute of Physics (HIP), Helsinki, Finland
<sup>45</sup> High Energy Physics Group, Universidad Autónoma de Puebla, Puebla, Mexico
<sup>46</sup> Hiroshima University, Hiroshima, Japan
<sup>47</sup> Hochschule Worms, Zentrum für Technologietransfer und Telekommunikation (ZTT), Worms, Germany
<sup>48</sup> Horia Hulubei National Institute of Physics and Nuclear Engineering, Bucharest, Romania
<sup>49</sup> Indian Institute of Technology Bombay (IIT), Mumbai, India
<sup>50</sup> Indian Institute of Technology Indore, Indore, India
<sup>51</sup> Indonesian Institute of Sciences, Jakarta, Indonesia
<sup>52</sup> INFN, Laboratori Nazionali di Frascati, Frascati, Italy
<sup>53</sup> INFN, Sezione di Bari, Bari, Italy
<sup>54</sup> INFN, Sezione di Bologna, Bologna, Italy
55 INFN, Sezione di Cagliari, Cagliari, Italy
<sup>56</sup> INFN, Sezione di Catania, Catania, Italy
<sup>57</sup> INFN, Sezione di Padova, Padova, Italy
<sup>58</sup> INFN, Sezione di Roma, Rome, Italy
<sup>59</sup> INFN, Sezione di Torino, Turin, Italy
<sup>60</sup> INFN, Sezione di Trieste, Trieste, Italy
<sup>61</sup> Inha University, Incheon, Republic of Korea
62 Institute for Gravitational and Subatomic Physics (GRASP), Utrecht University/Nikhef, Utrecht, Netherlands
63 Institute for Nuclear Research, Academy of Sciences, Moscow, Russia
<sup>64</sup> Institute of Experimental Physics, Slovak Academy of Sciences, Košice, Slovakia
<sup>65</sup> Institute of Physics, Homi Bhabha National Institute, Bhubaneswar, India
<sup>66</sup> Institute of Physics of the Czech Academy of Sciences, Prague, Czech Republic
<sup>67</sup> Institute of Space Science (ISS), Bucharest, Romania
<sup>68</sup> Institut für Kernphysik, Johann Wolfgang Goethe-Universität Frankfurt, Frankfurt, Germany
<sup>69</sup> Instituto de Ciencias Nucleares, Universidad Nacional Autónoma de México, Mexico City, Mexico
<sup>70</sup> Instituto de Física, Universidade Federal do Rio Grande do Sul (UFRGS), Porto Alegre, Brazil
<sup>71</sup> Instituto de Física, Universidad Nacional Autónoma de México, Mexico City, Mexico
<sup>72</sup> iThemba LABS, National Research Foundation, Somerset West, South Africa
```

⁷³ Jeonbuk National University, Jeonju, Republic of Korea

- ⁷⁴ Johann-Wolfgang-Goethe Universität Frankfurt Institut für Informatik, Fachbereich Informatik und Mathematik, Frankfurt, Germany
- 75 Joint Institute for Nuclear Research (JINR), Dubna, Russia
- ⁷⁶ Korea Institute of Science and Technology Information, Daejeon, Republic of Korea
- 77 KTO Karatay University, Konya, Turkey
- 78 Laboratoire de Physique des 2 Infinis, Irène Ioliot-Curie, Orsay, France
- ⁷⁹ Laboratoire de Physique Subatomique et de Cosmologie, Université Grenoble-Alpes, CNRS-IN2P3, Grenoble, France
- 80 Lawrence Berkeley National Laboratory, Berkeley, CA, United States
- ⁸¹ Lund University Department of Physics, Division of Particle Physics, Lund, Sweden
- 82 Moscow Institute for Physics and Technology, Moscow, Russia
- 83 Nagasaki Institute of Applied Science, Nagasaki, Japan
- 84 Nara Women's University (NWU), Nara, Japan
- 85 National and Kapodistrian University of Athens, School of Science, Department of Physics, Athens, Greece
- 86 National Centre for Nuclear Research, Warsaw, Poland
- ⁸⁷ National Institute of Science Education and Research, Homi Bhabha National Institute, Jatni, India
- ⁸⁸ National Nuclear Research Center, Baku, Azerbaijan
- ⁸⁹ National Research Centre Kurchatov Institute, Moscow, Russia
- ⁹⁰ Niels Bohr Institute, University of Copenhagen, Copenhagen, Denmark
- ⁹¹ Nikhef, National institute for subatomic physics, Amsterdam, Netherlands
- 92 NRC Kurchatov Institute IHEP, Protvino, Russia
- 93 NRC «Kurchatov» Institute ITEP, Moscow, Russia
- 94 NRNU Moscow Engineering Physics Institute, Moscow, Russia
- ⁹⁵ Nuclear Physics Group, STFC Daresbury Laboratory, Daresbury, United Kingdom
- ⁹⁶ Nuclear Physics Institute of the Czech Academy of Sciences, Řež u Prahy, Czech Republic
- ⁹⁷ Oak Ridge National Laboratory, Oak Ridge, TN, United States
- 98 Ohio State University, Columbus, OH, United States
- ⁹⁹ Petersburg Nuclear Physics Institute, Gatchina, Russia
- 100 Physics department, Faculty of science, University of Zagreb, Zagreb, Croatia
- ¹⁰¹ Physics Department, Panjab University, Chandigarh, India
- ¹⁰² Physics Department, University of Jammu, Jammu, India
- 103 Physics Department, University of Rajasthan, Jaipur, India
- ¹⁰⁴ Physikalisches Institut, Eberhard-Karls-Universität Tübingen, Tübingen, Germany
- ¹⁰⁵ Physikalisches Institut, Ruprecht-Karls-Universität Heidelberg, Heidelberg, Germany
- ¹⁰⁶ Physik Department, Technische Universität München, Munich, Germany
- 107 Politecnico di Bari and Sezione INFN, Bari, Italy
- 108 Research Division and ExtreMe Matter Institute EMMI, GSI Helmholtzzentrum für Schwerionenforschung GmbH, Darmstadt, Germany
- 109 Rudjer Bošković Institute, Zagreb, Croatia
- 110 Russian Federal Nuclear Center (VNIIEF), Sarov, Russia
- 111 Saha Institute of Nuclear Physics, Homi Bhabha National Institute, Kolkata, India
- ¹¹² School of Physics and Astronomy, University of Birmingham, Birmingham, United Kingdom
- 113 Sección Física, Departamento de Ciencias, Pontificia Universidad Católica del Perú, Lima, Peru
- 114 St. Petersburg State University, St. Petersburg, Russia
- 115 Stefan Meyer Institut für Subatomare Physik (SMI), Vienna, Austria
- ¹¹⁶ SUBATECH, IMT Atlantique, Université de Nantes, CNRS-IN2P3, Nantes, France
- 117 Suranaree University of Technology, Nakhon Ratchasima, Thailand
- 118 Technical University of Košice, Košice, Slovakia
- ¹¹⁹ The Henryk Niewodniczanski Institute of Nuclear Physics, Polish Academy of Sciences, Cracow, Poland
- ¹²⁰ The University of Texas at Austin, Austin, TX, United States
- ¹²¹ Universidad Autónoma de Sinaloa, Culiacán, Mexico
- 122 Universidade de São Paulo (USP), São Paulo, Brazil
- ¹²³ Universidade Estadual de Campinas (UNICAMP), Campinas, Brazil
- 124 Universidade Federal do ABC, Santo Andre, Brazil
- ¹²⁵ University of Cape Town, Cape Town, South Africa
- ¹²⁶ University of Houston, Houston, TX, United States
- ¹²⁷ University of Jyväskylä, Jyväskylä, Finland
- ¹²⁸ University of Liverpool, Liverpool, United Kingdom
- 129 University of Science and Technology of China, Hefei, China ¹³⁰ University of South-Eastern Norway, Tonsberg, Norway
- ¹³¹ University of Tennessee, Knoxville, TN, United States
- ¹³² University of the Witwatersrand, Johannesburg, South Africa
- 133 University of Tokyo, Tokyo, Japan
- ¹³⁴ University of Tsukuba, Tsukuba, Japan
- 135 Université Clermont Auvergne, CNRS/IN2P3, LPC, Clermont-Ferrand, France
- 136 Université de Lyon, Université Lyon 1, CNRS/IN2P3, IPN-Lyon, Villeurbanne, Lyon, France
- ¹³⁷ Université de Strasbourg, CNRS, IPHC UMR 7178, F-67000 Strasbourg, France
- 138 Université Paris-Saclay Centre d'Etudes de Saclay (CEA), IRFU, Départment de Physique Nucléaire (DPhN), Saclay, France
- 139 Università degli Studi di Foggia, Foggia, Italy
- ¹⁴⁰ Università degli Studi di Pavia and Sezione INFN, Pavia, Italy
- ¹⁴¹ Università di Brescia and Sezione INFN, Brescia, Italy
- ¹⁴² Variable Energy Cyclotron Centre, Homi Bhabha National Institute, Kolkata, India
- 143 Warsaw University of Technology, Warsaw, Poland
- ¹⁴⁴ Wayne State University, Detroit, MI, United States
- ¹⁴⁵ Westfälische Wilhelms-Universität Münster, Institut für Kernphysik, Münster, Germany
- ¹⁴⁶ Wigner Research Centre for Physics, Budapest, Hungary
- ¹⁴⁷ Yale University, New Haven, CT, United States
- ¹⁴⁸ Yonsei University, Seoul, Republic of Korea
- ^I Deceased.
- Il Also at: Italian National Agency for New Technologies, Energy and Sustainable Economic Development (ENEA), Bologna, Italy.
- III Also at: Dipartimento DET del Politecnico di Torino, Turin, Italy.

Also at: M.V. Lomonosov Moscow State University, D.V. Skobeltsyn Institute of Nuclear, Physics, Moscow, Russia.
 Also at: Department of Applied Physics, Aligarh Muslim University, Aligarh, India.
 Also at: Institute of Theoretical Physics, University of Wroclaw, Poland.